

## **1996 Census of Population and Housing**

# **Aboriginal and Torres Strait Islander People**

**Australian Capital Territory** 

Dalma Jacobs Regional Director ABS Catalogue No. 2034.8 ISBN 0 642 25699 3

© Commonwealth of Australia 1998

This work is copyright. Apart from any use as permitted under the *Copyright Act* 1968, no part may be reproduced by any process without permission from AusInfo. Requests and inquiries concerning reproduction and rights should be addressed to the Manager, Legislative Services, AusInfo, GPO Box 84, Canberra ACT 2601.

In all cases the ABS must be acknowledged as the source when reproducing or quoting any part of an ABS publication or other product.

Produced by the Australian Bureau of Statistics.

#### **INQUIRIES**

For more information about these and related statistics, email Tony Barnes at tony.barnes@abs.gov.au or telephone Darwin 08 8943 2148, or refer to the back page of this publication.

#### **CONTENTS**

|                        |      |                                                                                                   | Page |
|------------------------|------|---------------------------------------------------------------------------------------------------|------|
|                        | List | t of tables                                                                                       | iv   |
|                        | Pre  | face                                                                                              | vi   |
|                        | List | of abbreviations and other usages                                                                 | i    |
|                        | Ma   | p                                                                                                 | >    |
| CHAPTERS               |      |                                                                                                   |      |
|                        | 1    | Population                                                                                        | 1    |
|                        | 2    | Families                                                                                          | S    |
|                        | 3    | Households and dwellings                                                                          | 13   |
|                        | 4    | Employment                                                                                        | 23   |
|                        | 5    | Income                                                                                            | 31   |
|                        | 6    | Education                                                                                         | 41   |
|                        | 7    | Religion and language                                                                             | 47   |
| ADDITIONAL INFORMATION |      |                                                                                                   |      |
|                        | Exp  | planatory notes                                                                                   | 55   |
|                        | Apı  | pendixes                                                                                          |      |
|                        | 1    | Census counts for Indigenous and total persons, by<br>Statistical Local Areas—1986, 1991 and 1996 | 58   |
|                        | 2    | Aboriginal and Torres Strait Islander Commission Regions                                          | 61   |
|                        | Glo  | ossary                                                                                            | 64   |
|                        | List | of references                                                                                     | 69   |

#### LIST OF TABLES

|                          |                                                                                                                                 | Page |
|--------------------------|---------------------------------------------------------------------------------------------------------------------------------|------|
| POPULATION               |                                                                                                                                 |      |
| 1.1                      | Estimated resident population, Australia—30 June 1996                                                                           | 5    |
| 1.2                      | Estimated resident population, by age and sex—30 June 1996                                                                      | 6    |
| 1.3                      | Indigenous origin—1986, 1991 and 1996                                                                                           | 7    |
| 1.4                      | Indigenous and total population, by section of State—1986, 1991 and 1996                                                        | 7    |
| 1.5                      | Number of children ever born, by age of mother, by Indigenous and total females—1986 and 1996                                   | 8    |
| FAMILIES                 |                                                                                                                                 |      |
| 2.1                      | Family type, by average number of persons per family, by Indigenous or other families                                           | 10   |
| 2.2                      | Median weekly family income, by Indigenous or other families, by section of State                                               | 11   |
| 2.3                      | Number of children under 15, by Indigenous or other families                                                                    | 11   |
| 2.4                      | Number of employed persons, by Indigenous or other families, by section of State                                                | 12   |
| HOUSEHOLDS AND DWELLINGS |                                                                                                                                 |      |
| 3.1                      | Household composition, by household type, for family, lone-person and group households                                          | 16   |
| 3.2                      | Household type, by households with both Indigenous and non-Indigenous members                                                   | 16   |
| 3.3                      | Household type, by average number of persons per<br>household, by Indigenous or other households                                | 17   |
| 3.4                      | Number of children under 15 years, by household type, by Indigenous or other households                                         | 18   |
| 3.5                      | Structure of dwelling, by average number of persons per<br>household, by Indigenous or other households, by section<br>of State | 19   |
| 3.6                      | Number of bedrooms, by number of persons resident, by Indigenous or other households                                            | 20   |
| 3.7                      | Tenure type, by Indigenous and other households, by section of State                                                            | 21   |
| 3.8                      | Median weekly household income, by Indigenous or other households, by section of State                                          | 22   |

|            |     |                                                                                                                | Page |
|------------|-----|----------------------------------------------------------------------------------------------------------------|------|
| EMPLOYMENT |     |                                                                                                                |      |
|            | 4.1 | Labour force status, by age and sex, by Indigenous and total persons aged 15 years and over                    | 25   |
|            | 4.2 | Sector of employment, by Indigenous and total employed persons aged 15 years and over                          | 27   |
|            | 4.3 | Hours worked, by CDEP or other employment, Indigenous persons, by section of State                             | 27   |
|            | 4.4 | Hours worked, by Indigenous and total employed persons aged 15 years and over, by section of State             | 28   |
|            | 4.5 | Industry of employment, by Indigenous and total employed persons aged 15 years and over                        | 28   |
|            | 4.6 | Occupation, by Indigenous and total employed persons aged 15 years and over                                    | 29   |
|            | 4.7 | Labour force status, by level of qualification, by Indigenous and total persons aged 15 years and over         | 30   |
| INCOME     |     |                                                                                                                |      |
|            | 5.1 | Individual weekly income, by Indigenous and total persons aged 15 years and over—1991 and 1996                 | 34   |
|            | 5.2 | Individual weekly income, by age, by Indigenous and total persons aged 15 years and over                       | 35   |
|            | 5.3 | Individual weekly income, by Indigenous and total persons aged 15 years and over, by section of State          | 36   |
|            | 5.4 | Individual weekly income, by labour force status, by<br>Indigenous and total persons aged 15 years and over    | 37   |
|            | 5.5 | Individual weekly income, by occupation, by Indigenous and total persons aged 15 years and over                | 38   |
|            | 5.6 | Individual weekly income, by level of qualification, by<br>Indigenous and total persons aged 15 years and over | 40   |
| EDUCATION  |     |                                                                                                                |      |
|            | 6.1 | Type of educational institution attended by Indigenous and total persons—1986, 1991 and 1996                   | 43   |
|            | 6.2 | Age left school, by Indigenous and total persons aged 15 years and over—1986, 1991 and 1996                    | 44   |
|            | 6.3 | Level of educational attainment by Indigenous and total persons aged 15 years and over—1991 and 1996           | 45   |
|            | 6.4 | Field of attainment, Indigenous and total persons aged<br>15 years and over with a qualification               | 45   |
|            | 6.5 | Whether has qualification, Indigenous and total persons aged 15 years and over, by section of State            | 46   |
|            |     |                                                                                                                |      |

|                       |                                                                                | Page |
|-----------------------|--------------------------------------------------------------------------------|------|
| RELIGION AND LANGUAGE |                                                                                |      |
| 7.1                   | Religion, by age, by Indigenous and total persons                              | 48   |
| 7.2                   | Religion, by Indigenous and total persons, by section of State                 | 49   |
| 7.3                   | Most common religions, by Indigenous and total persons                         | 50   |
| 7.4                   | Language spoken at home, by age, by Indigenous and total persons               | 51   |
| 7.5                   | Language spoken at home, by Indigenous and total persons, by section of State  | 52   |
| 7.6                   | Most common languages, by Indigenous and total persons                         | 53   |
| 7.7                   | Language spoken at home and proficiency in English, by age, Indigenous persons | 54   |

#### **PREFACE**

This publication presents a range of detailed social and economic statistics for Aboriginal and Torres Strait Islander people in the Australian Capital Territory, produced from the 1996 Census of Population and Housing. Similar publications are available for each State and Territory and nationally.

The aim of the publication is to provide information which will be useful to Indigenous organisations and communities, government agencies and policy makers providing services to Indigenous people. The publication will also be of interest to research agencies and the general public.

Besides brief summary text, each chapter contains a set of Territory specific tables which are common in format to all publications in the series, thus providing a basis for comparison across jurisdictions in Australia.

Data presented in this publication represent only a selection of the full range of statistics that can be derived from the Census. Concepts and definitions used in this publication are explained in the Glossary and more detailed information is available in Census Dictionary, 1996 (Cat. no. 2901.0).

ABS publications draw extensively on information provided freely by individuals, businesses, governments and other organisations. Their continued cooperation is very much appreciated; without it, the wide range of statistics published by the ABS would not be available. Information received by the ABS is treated in strict confidence as required by the Census and Statistics Act 1905.

Dalma Jacobs Regional Director

#### LIST OF ABBREVIATIONS AND OTHER USAGES

#### **ABBREVIATIONS**

ABS Australian Bureau of Statistics

ACT Australian Capital Territory

**ATSIC** Aboriginal and Torres Strait Islander Commission

CDCollection District

**CDEP** Community Development Employment Projects

Department of Aboriginal Affairs DAA

ERP Estimated Resident Population

SLA Statistical Local Area

**SYMBOLS** 

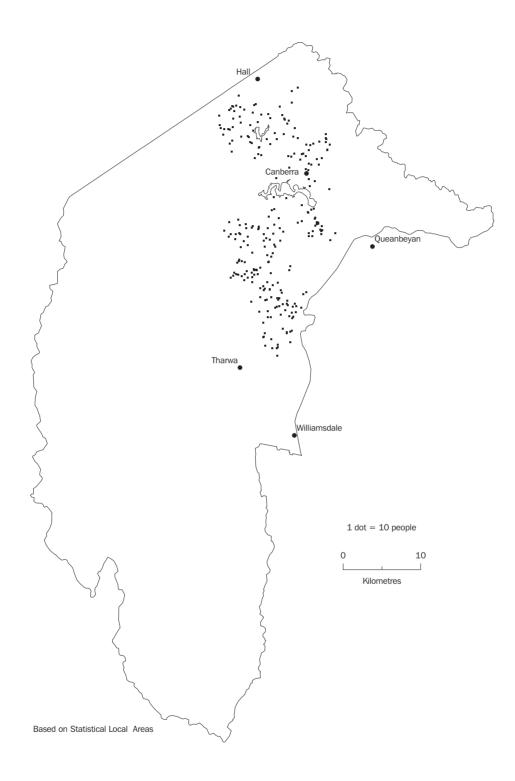
not available n.a.

not elsewhere classified n.e.c

n.f.d not further defined

not applicable

nil or rounded to zero



#### **CHAPTER 1**

#### **POPULATION**

This chapter presents a statistical summary of the Aboriginal and Torres Strait Islander population compared to the total population of the Australian Capital Territory using 1996 Census, experimental and estimated resident population data.

INDIGENOUS PEOPLE

The tables present statistics for Indigenous people and the total population. The total population includes Indigenous people, non-Indigenous people and persons who did not respond to the question ('Not stated'). Indigenous includes people who responded affirmatively on the Census form to the question 'Is the person of Aboriginal or Torres Strait Islander origin?'

Apart from tables 1.1 and 1.2 and the age pyramids (in this chapter), data in this publication are from the five-yearly Census of Population and Housing.

Overseas visitors are excluded from all figures in this publication.

POPULATION ESTIMATES AND CENSUS COUNTS

The ABS publishes two types of data on the resident population in Australia; counts from the 1996 Census of Population and Housing and estimates of the population.

Estimated resident population

The estimated resident population (ERP) is the official estimate of the resident population at a particular date for a given area. It adjusts the census count (by place of usual residence) for people missed in the Census, interstate and overseas migration, and births and deaths. ERP figures are only available at State, Territory and Aboriginal and Torres Strait Islander Commission (ATSIC) Region levels, and are not broken down by socioeconomic characteristics (ABS 1998a).

Experimental estimates of Indigenous population

The ABS also produces 'experimental' estimates of the Indigenous population. The estimates are known as experimental in that the standard approach to population estimation is not possible because satisfactory data on births, deaths and internal imigration are not generally available. The experimental estimates in this publication are final estimates.

Estimates have been produced on an annual basis from 30 June 1991. Estimates are derived using the Census place of usual residence counts as a base and adjusting the figures taking into account the following factors:

- persons recorded as Indigenous whose parents were born overseas;
- non-response to the census question on Aboriginal and Torres Strait Islander origin;
- net census undercount; and
- registered births.

These figures are further modified to backdate the data to 30 June 1996.

Experimental estimates of Indigenous population (continued)

The estimated resident Aboriginal and Torres Strait Islander population in the Australian Capital Territory as at 30 June 1996 was 3,058, an increase of 444 from 30 June 1991 based on the estimates derived from the 1996 Census counts. The average annual growth rate of the Indigenous population of the Australian Capital Territory for the period 1991 to 1996 was 3.4%, higher than the rate for the total population of 1.2% (ABS 1998a, 1998b).

At 30 June 1996 Indigenous people comprised 1% of the total population of the Australian Capital Territory.

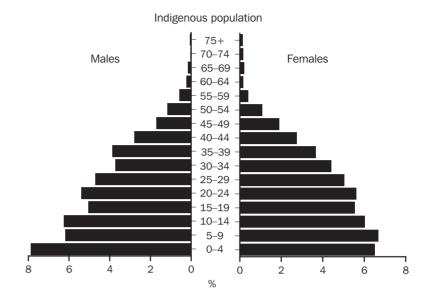
AGE DISTRIBUTION

The age structure of the Indigenous population differed from that of the total population. The Indigenous population had a high proportion of people under the age of 15 years and a low proportion of people over the age of 65. The proportion of the Indigenous population of the Australian Capital Territory under 15 years of age was 39.5%, compared to 22.0% of the Total population. Persons aged 65 and over comprised 0.8% of the Indigenous population and 7.3% of the total population. These figures reflect the relatively high fertility and, to a lesser extent, the high mortality of the Indigenous population (ABS 1998a, 1998b).

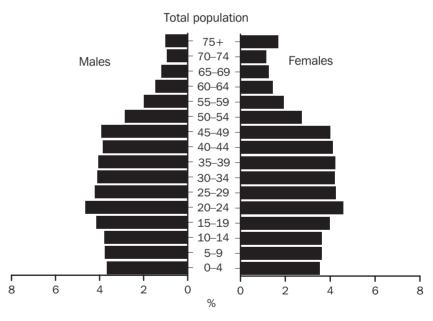
Median age

At 30 June 1996, the Indigenous population had a median age of 20.0 years which is much younger than that of the total population of 31.3 years. The median age of Indigenous males at 30 June 1996 was 19.6 and of Indigenous females 20.3 years. The median age for all males was 30.7 and for all females 31.9 years (ABS 1998b).

#### INDIGENOUS AND TOTAL ERP — 30 JUNE 1996



Source: Experimental Estimates of the Aboriginal and Torres Strait Islander Population, 30 June 1991 to 30 June 1996 (Cat. no. 3230.0).



Source: Australian Demographic Statistics, September Quarter 1997 (Cat. no. 3101.0).

#### CENSUS COUNTS

The Census is a snapshot of the population and its characteristics at a particular point in time (August 1996). The Census is conducted every five years.

Census counts are available either on the basis of where people were counted (enumerated) or where they usually live (usual residence).

Enumerated data is where people were located on the night of the Census regardless of where they normally live, whereas usual residence involves counts of people at their normal place of residence (address at which a person has lived or intends to live for a total of six months or more in the census year).

Data presented in this publication relate to where people usually live (usual residence) except where otherwise stated.

#### CENSUS COUNTS AND ERP

Care is required when using census characteristics and ERP figures together. The 1996 Census count of Indigenous people is 2,844 and the ERP is 3,058, some 7.5% higher (1997). This may need to be taken into account when interpreting census characteristics data.

Census data are not adjusted for under enumeration or other factors used to calculate ERP.

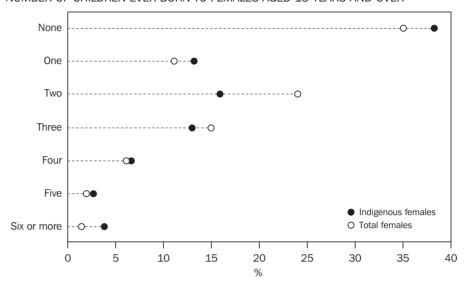
#### **LOCATION**

The Indigenous population and the total population had a similar geographic distribution. Over 98% of the Indigenous and total population reside in the Major Urban area of the Australian Capital Territory. During the 10 years to 1996 the geographic distribution of the Indigenous population and the total population had remained stable.

#### NUMBER OF LIVE BIRTHS

The proportions of Indigenous and total females aged 15 years and over who have ever had children are somewhat similar (56% and 60% respectively). However, Indigenous females tend to have more children than total females, 6.8% of Indigenous females had five or more children compared to 3.7% of total females.

#### NUMBER OF CHILDREN EVER BORN TO FEMALES AGED 15 YEARS AND OVER



Source: Table 1.5

#### 1.1 ESTIMATED RESIDENT POPULATION—30 JUNE 1996(a)

|                              | Indigenous<br>population(b) | Total population | Proportion of State or<br>Territory's total<br>population | Proportion of<br>Australian Indigenous<br>population |
|------------------------------|-----------------------------|------------------|-----------------------------------------------------------|------------------------------------------------------|
| State and Territory          | '000                        | '000             | %                                                         | %                                                    |
| New South Wales              | 109.9                       | 6 204.7          | 1.77                                                      | 28.47                                                |
| Victoria                     | 22.6                        | 4 560.2          | 0.49                                                      | 5.85                                                 |
| Queensland                   | 104.8                       | 3 338.7          | 3.13                                                      | 27.15                                                |
| South Australia              | 22.1                        | 1 474.3          | 1.49                                                      | 5.71                                                 |
| Western Australia            | 56.2                        | 1 765.3          | 3.18                                                      | 14.55                                                |
| Tasmania                     | 15.3                        | 474.4            | 3.22                                                      | 3.96                                                 |
| Northern Territory           | 51.9                        | 181.8            | 28.52                                                     | 13.43                                                |
| Australian Capital Territory | 3.1                         | 308.3            | 0.99                                                      | 0.79                                                 |
| Australia(c)                 | 386.0                       | 18 310.7         | 2.10                                                      | 100.00                                               |

<sup>(</sup>a) The ERPs have been rounded to the nearest 100 and as a result discrepancies may occur between sums of component items and totals.

Source: Experimental Estimates of the Aboriginal and Torres Strait Islander Population, 30 June 1991 to 30 June 1996 (Cat. no. 3230.0); Australian Demographic Statistics, September Quarter 1997 (Cat. no. 3101.0).

<sup>(</sup>b) Experimental estimates.

<sup>(</sup>c) Includes Other Territories.

1.2 ESTIMATED RESIDENT POPULATION, BY AGE AND SEX-30 JUNE 1996

|                   | Males         | Females | Persons |
|-------------------|---------------|---------|---------|
| Age group (years) | no.           | no.     | no.     |
|                   | INDIGENOUS(a) |         |         |
| 0–4               | 241           | 199     | 440     |
| 5–9               | 189           | 204     | 393     |
| 10–14             | 191           | 184     | 375     |
| 15–19             | 154           | 169     | 323     |
| 20–24             | 165           | 172     | 337     |
| 25–29             | 144           | 154     | 298     |
| 30–34             | 114           | 135     | 249     |
| 35–39             | 118           | 112     | 230     |
| 40-44             | 85            | 84      | 169     |
| 45–49             | 52            | 58      | 110     |
| 50-54             | 36            | 33      | 69      |
| 55–59             | 18            | 12      | 30      |
| 60-64             | 7             | 5       | 12      |
| 65–69             | 5             | 6       | 11      |
| 70–74             | 1             | 5       | 6       |
| 75 and over       | 2             | 4       | 6       |
| Total             | 1 522         | 1 536   | 3 058   |
|                   | TOTAL         |         |         |
| 0–4               | 11 276        | 10 889  | 22 165  |
| 5–9               | 11 614        | 11 147  | 22 761  |
| 10–14             | 11 685        | 11 195  | 22 880  |
| 15–19             | 12 786        | 12 314  | 25 100  |
| 20–24             | 14 331        | 14 160  | 28 491  |
| 25–29             | 13 017        | 13 096  | 26 113  |
| 30–34             | 12 595        | 12 966  | 25 561  |
| 35–39             | 12 482        | 13 042  | 25 524  |
| 40–44             | 11 868        | 12 657  | 24 525  |
| 45–49             | 12 107        | 12 341  | 24 448  |
| 50–54             | 8 827         | 8 449   | 17 276  |
| 55–59             | 6 121         | 5 952   | 12 073  |
| 60–64             | 4 528         | 4 428   | 8 956   |
| 65–69             | 3 678         | 3 901   | 7 579   |
| 70–74             | 2 932         | 3 563   | 6 495   |
| 75 and over       | 3 106         | 5 198   | 8 304   |
| Total             | 152 953       | 155 298 | 308 251 |

<sup>(</sup>a) Experimental estimates.

Source: Experimental Estimates of the Aboriginal and Torres Strait Islander Population, 30 June 1991 to 30 June 1996 (Cat. no. 3230.0); Australian Demographic Statistics, September Quarter 1997 (Cat. no.3101.0).

1.3 INDIGENOUS ORIGIN

|                                               | 1986    | 1991    | 1996    |
|-----------------------------------------------|---------|---------|---------|
| Origin                                        | no.     | no.     | no.     |
| Aboriginal                                    | 998     | 1 483   | 2 664   |
| Torres Strait Islander                        | 59      | 100     | 139     |
| Both Aboriginal and Torres Strait Islander(a) | n.a.    | n.a.    | 41      |
| Non-Indigenous                                | 246 407 | 271 723 | 289 792 |
| Not stated                                    | 2 728   | 6 847   | 6 400   |
| Total                                         | 250 192 | 280 153 | 299 036 |

(a) New category in 1996. Comprises persons of both Aboriginal and Torres Strait Islander origin.

Source: ABS, unpublished data, 1996 Census.

1.4 INDIGENOUS AND TOTAL POPULATION(a)(b)

|                  |            | 1986    |            | 1991    |            | 1996    |
|------------------|------------|---------|------------|---------|------------|---------|
|                  | Indigenous | Total   | Indigenous | Total   | Indigenous | Total   |
| Section of State | no.        | no.     | no.        | no.     | no.        | no.     |
| Major Urban      | 1 047      | 246 104 | 1 569      | 274 770 | 2 867      | 294 983 |
| Bounded Locality | 0          | 284     | 0          | 306     | 3          | 321     |
| Rural Balance    | 13         | 1 299   | 23         | 2 846   | 30         | 1 872   |
| Total(b)         | 1 060      | 247 687 | 1 592      | 277 922 | 2 900      | 297 176 |

<sup>(</sup>a) Place of enumeration.

<sup>(</sup>b) Includes Migratory.

## 1.5 NUMBER OF CHILDREN EVER BORN(a)

| Number of children ever born   no.   19                                                                                                                                                                                                                                                                                                                                                                                                                                                                                                                                                                                                                                                                                                   | 25<br>16<br>15<br>16<br>9<br>3<br>6<br>7<br>97<br>7 623<br>3 936<br>6 023<br>2 906<br>734<br>155<br>49<br>1 197<br>22 623 | 35-44 no.  4 8 13 15 4 0 5 6 55  2 395 1 974 7 757 5 100 1 939 487 245 1 010 20 907                                        | 45 and over no.  4 4 4 7 6 4 0 9 0 34  2 442 2 606 6 675 5 942 3 597 1 680 1 594 1 878 26 414                           | 30 25<br>9 83<br>21 03<br>14 06<br>6 30<br>2 33<br>1 89<br>6 84<br>92 53 |
|-------------------------------------------------------------------------------------------------------------------------------------------------------------------------------------------------------------------------------------------------------------------------------------------------------------------------------------------------------------------------------------------------------------------------------------------------------------------------------------------------------------------------------------------------------------------------------------------------------------------------------------------------------------------------------------------------------------------------------------------|---------------------------------------------------------------------------------------------------------------------------|----------------------------------------------------------------------------------------------------------------------------|-------------------------------------------------------------------------------------------------------------------------|--------------------------------------------------------------------------|
| Indigenous females                                                                                                                                                                                                                                                                                                                                                                                                                                                                                                                                                                                                                                                                                                                        | 25<br>16<br>15<br>16<br>9<br>3<br>6<br>7<br>97<br>7 623<br>3 936<br>6 023<br>2 906<br>734<br>155<br>49<br>1 197<br>22 623 | 4<br>8<br>13<br>15<br>4<br>0<br>5<br>6<br>55<br>2 395<br>1 974<br>7 757<br>5 100<br>1 939<br>487<br>245<br>1 010<br>20 907 | 4 4 7 6 4 0 9 0 34 2 442 2 606 6 675 5 942 3 597 1 680 1 594 1 878 26 414                                               | 30 29<br>9 83<br>21 03<br>14 06<br>6 30<br>2 32<br>1 89<br>6 84<br>92 53 |
| None       92         One       15         Two       10         Three       3         Four       3         Five       0         Six or more       0         Not stated       13         Total       136         Fotal females       17 799         One       1 303         Two       577         Three       118         Four       31         Five       5         Six or more       5         Not stated       2 756         Total       22 594         19         ndigenous females       None         None       224         One       33         Two       14         Three       6         Four       4         Five       3         Six or more       0         Not stated       24                                                | 25<br>16<br>15<br>16<br>9<br>3<br>6<br>7<br>97<br>7 623<br>3 936<br>6 023<br>2 906<br>734<br>155<br>49<br>1 197<br>22 623 | 8 13 15 4 0 5 6 55  2 395 1 974 7 757 5 100 1 939 487 245 1 010 20 907                                                     | 4<br>7<br>6<br>4<br>0<br>9<br>0<br>34<br>2 442<br>2 606<br>6 675<br>5 942<br>3 597<br>1 680<br>1 594<br>1 878<br>26 414 | 30 29<br>9 83<br>21 03<br>14 06<br>6 30<br>2 33<br>1 89<br>6 84<br>92 53 |
| None       92         One       15         Two       10         Three       3         Four       3         Five       0         Six or more       0         Not stated       13         Total       136         Total females       17 799         One       1 303         Two       577         Three       118         Four       31         Five       5         Six or more       5         Not stated       2 756         Total       22 594         Indigenous females       19         Indigenous females       10         None       224         One       33         Two       14         Three       6         Four       4         Five       3         Six or more       0         Not stated       24                        | 16<br>15<br>16<br>9<br>3<br>6<br>7<br>97<br>7 623<br>3 936<br>6 023<br>2 906<br>734<br>155<br>49<br>1 197<br>22 623       | 8 13 15 4 0 5 6 55  2 395 1 974 7 757 5 100 1 939 487 245 1 010 20 907                                                     | 4<br>7<br>6<br>4<br>0<br>9<br>0<br>34<br>2 442<br>2 606<br>6 675<br>5 942<br>3 597<br>1 680<br>1 594<br>1 878<br>26 414 | 30 29<br>9 83<br>21 03<br>14 06<br>6 30<br>2 33<br>1 89<br>6 84<br>92 53 |
| One       15         Two       10         Three       3         Four       3         Five       0         Six or more       0         Not stated       13         Total       136         Total females         None       17 799         One       1 303         Two       577         Three       118         Four       31         Five       5         Six or more       5         Not stated       2 756         Total       22 594         Indigenous females       19         none       224         One       33         Two       14         Three       6         Four       4         Five       3         Six or more       0         Not stated       24                                                                     | 16<br>15<br>16<br>9<br>3<br>6<br>7<br>97<br>7 623<br>3 936<br>6 023<br>2 906<br>734<br>155<br>49<br>1 197<br>22 623       | 8 13 15 4 0 5 6 55  2 395 1 974 7 757 5 100 1 939 487 245 1 010 20 907                                                     | 4<br>7<br>6<br>4<br>0<br>9<br>0<br>34<br>2 442<br>2 606<br>6 675<br>5 942<br>3 597<br>1 680<br>1 594<br>1 878<br>26 414 | 30 29<br>9 83<br>21 03<br>14 06<br>6 30<br>2 33<br>1 89<br>6 84<br>92 53 |
| Two         10           Three         3           Four         3           Five         0           Six or more         0           Not stated         13           Total         136           Total females           None         17 799           One         1 303           Two         577           Three         118           Four         31           Five         5           Six or more         5           Not stated         2 756           Total         22 594           Indigenous females           None         224           One         33           Two         14           Three         6           Four         4           Five         3           Six or more         0           Not stated         24 | 15<br>16<br>9<br>3<br>6<br>7<br>97<br>7 623<br>3 936<br>6 023<br>2 906<br>734<br>155<br>49<br>1 197<br>22 623             | 13<br>15<br>4<br>0<br>5<br>6<br>55<br>2 395<br>1 974<br>7 757<br>5 100<br>1 939<br>487<br>245<br>1 010<br>20 907           | 7<br>6<br>4<br>0<br>9<br>0<br>34<br>2 442<br>2 606<br>6 675<br>5 942<br>3 597<br>1 680<br>1 594<br>1 878<br>26 414      | 30 29<br>9 8:<br>21 03<br>14 06<br>6 30<br>2 33<br>1 88<br>6 88<br>92 53 |
| Three       3         Four       3         Five       0         Six or more       0         Not stated       13         Total       136         Total females         None       17 799         One       1 303         Two       577         Three       118         Four       31         Five       5         Six or more       5         Not stated       2 756         Total       22 594         Indigenous females         None       224         One       33         Two       14         Three       6         Four       4         Five       3         Six or more       0         Not stated       24                                                                                                                        | 16<br>9<br>3<br>6<br>7<br>97<br>7 623<br>3 936<br>6 023<br>2 906<br>734<br>155<br>49<br>1 197<br>22 623<br>96             | 15<br>4<br>0<br>5<br>6<br>55<br>2 395<br>1 974<br>7 757<br>5 100<br>1 939<br>487<br>245<br>1 010<br>20 907                 | 6<br>4<br>0<br>9<br>0<br>34<br>2 442<br>2 606<br>6 675<br>5 942<br>3 597<br>1 680<br>1 594<br>1 878<br>26 414           | 30 29<br>9 8<br>21 00<br>14 00<br>6 30<br>2 33<br>1 88<br>6 8<br>92 53   |
| Four       3         Five       0         Six or more       0         Not stated       13         Total       136         Jotal females       17 799         One       1 303         Two       577         Three       118         Four       31         Five       5         Six or more       5         Not stated       2 756         Total       22 594         Indigenous females       19         Indigenous females       224         One       33         Two       14         Three       6         Four       4         Five       3         Six or more       0         Not stated       24                                                                                                                                    | 9<br>3<br>6<br>7<br>97<br>7 623<br>3 936<br>6 023<br>2 906<br>734<br>155<br>49<br>1 197<br>22 623                         | 4<br>0<br>5<br>6<br>55<br>2 395<br>1 974<br>7 757<br>5 100<br>1 939<br>487<br>245<br>1 010<br>20 907                       | 4<br>0<br>9<br>0<br>34<br>2 442<br>2 606<br>6 675<br>5 942<br>3 597<br>1 680<br>1 594<br>1 878<br>26 414                | 30 2<br>9 8<br>21 0<br>14 0<br>6 3<br>2 3<br>1 8<br>6 8<br>92 5          |
| Four       3         Five       0         Six or more       0         Not stated       13         Total       136         Jotal females       17 799         One       1 303         Two       577         Three       118         Four       31         Five       5         Six or more       5         Not stated       2 756         Total       22 594         Indigenous females       19         Indigenous females       224         One       33         Two       14         Three       6         Four       4         Five       3         Six or more       0         Not stated       24                                                                                                                                    | 9<br>3<br>6<br>7<br>97<br>7 623<br>3 936<br>6 023<br>2 906<br>734<br>155<br>49<br>1 197<br>22 623                         | 4<br>0<br>5<br>6<br>55<br>2 395<br>1 974<br>7 757<br>5 100<br>1 939<br>487<br>245<br>1 010<br>20 907                       | 0<br>9<br>0<br>34<br>2 442<br>2 606<br>6 675<br>5 942<br>3 597<br>1 680<br>1 594<br>1 878<br>26 414                     | 30 2<br>9 8<br>21 0<br>14 0<br>6 3<br>2 3<br>1 8<br>6 8<br><b>92 5</b>   |
| Five         0           Six or more         0           Not stated         13           Total         136           Total females         17 799           One         1 303           Two         577           Three         118           Four         31           Five         5           Six or more         5           Not stated         2 756           Total         22 594           Indigenous females         None           One         33           Two         14           Three         6           Four         4           Five         3           Six or more         0           Not stated         24                                                                                                          | 3<br>6<br>7<br>97<br>7 623<br>3 936<br>6 023<br>2 906<br>734<br>155<br>49<br>1 197<br>22 623                              | 5<br>6<br>55<br>2 395<br>1 974<br>7 757<br>5 100<br>1 939<br>487<br>245<br>1 010<br>20 907                                 | 9<br>0<br>34<br>2 442<br>2 606<br>6 675<br>5 942<br>3 597<br>1 680<br>1 594<br>1 878<br>26 414                          | 30 2<br>9 8<br>21 0<br>14 0<br>6 3<br>2 3<br>1 8<br>92 5                 |
| Not stated       13         Total       136         otal females       17 799         None       1 303         Two       577         Three       118         Four       31         Five       5         Six or more       5         Not stated       2 756         Total       22 594         Indigenous females       224         One       33         Two       14         Three       6         Four       4         Five       3         Six or more       0         Not stated       24                                                                                                                                                                                                                                              | 6<br>7<br>97<br>7 623<br>3 936<br>6 023<br>2 906<br>734<br>155<br>49<br>1 197<br>22 623                                   | 6<br>55<br>2 395<br>1 974<br>7 757<br>5 100<br>1 939<br>487<br>245<br>1 010<br>20 907                                      | 0 34  2 442 2 606 6 675 5 942 3 597 1 680 1 594 1 878 26 414                                                            | 30 2<br>9 8<br>21 0<br>14 0<br>6 3<br>2 3<br>1 8<br>92 5                 |
| Not stated       13         Total       136         otal females       17 799         None       1 303         Two       577         Three       118         Four       31         Five       5         Six or more       5         Not stated       2 756         Total       22 594         Indigenous females       224         One       33         Two       14         Three       6         Four       4         Five       3         Six or more       0         Not stated       24                                                                                                                                                                                                                                              | 7<br>97<br>7 623<br>3 936<br>6 023<br>2 906<br>734<br>155<br>49<br>1 197<br>22 623                                        | 6<br>55<br>2 395<br>1 974<br>7 757<br>5 100<br>1 939<br>487<br>245<br>1 010<br>20 907                                      | 0 34  2 442 2 606 6 675 5 942 3 597 1 680 1 594 1 878 26 414                                                            | 30 2<br>9 8<br>21 0<br>14 0<br>6 3<br>2 3<br>1 8<br>92 5                 |
| Total     136       otal females     17 799       None     1 303       Two     577       Three     118       Four     31       Five     5       Six or more     5       Not stated     2 756       Total     22 594       Indigenous females     224       One     33       Two     14       Three     6       Four     4       Five     3       Six or more     0       Not stated     24                                                                                                                                                                                                                                                                                                                                                | 97 7 623 3 936 6 023 2 906 734 155 49 1 197 22 623                                                                        | 2 395<br>1 974<br>7 757<br>5 100<br>1 939<br>487<br>245<br>1 010<br>20 907                                                 | 34  2 442 2 606 6 675 5 942 3 597 1 680 1 594 1 878 26 414                                                              | 30 2<br>9 8<br>21 0<br>14 0<br>6 3<br>2 3<br>1 8<br>92 5                 |
| None       17 799         One       1 303         Two       577         Three       118         Four       31         Five       5         Six or more       5         Not stated       2 756         Total       22 594         Indigenous females       33         None       224         One       33         Two       14         Three       6         Four       4         Five       3         Six or more       0         Not stated       24                                                                                                                                                                                                                                                                                     | 3 936<br>6 023<br>2 906<br>734<br>155<br>49<br>1 197<br>22 623                                                            | 1 974<br>7 757<br>5 100<br>1 939<br>487<br>245<br>1 010<br><b>20 907</b>                                                   | 2 606<br>6 675<br>5 942<br>3 597<br>1 680<br>1 594<br>1 878<br><b>26 414</b>                                            | 9 8<br>21 0<br>14 0<br>6 3<br>2 3<br>1 8<br>92 5                         |
| None       17 799         One       1 303         Two       577         Three       118         Four       31         Five       5         Six or more       5         Not stated       2 756         Total       22 594         Indigenous females       224         One       33         Two       14         Three       6         Four       4         Five       3         Six or more       0         Not stated       24                                                                                                                                                                                                                                                                                                           | 3 936<br>6 023<br>2 906<br>734<br>155<br>49<br>1 197<br>22 623                                                            | 1 974<br>7 757<br>5 100<br>1 939<br>487<br>245<br>1 010<br><b>20 907</b>                                                   | 2 606<br>6 675<br>5 942<br>3 597<br>1 680<br>1 594<br>1 878<br><b>26 414</b>                                            | 9 8<br>21 0<br>14 0<br>6 3<br>2 3<br>1 8<br>6 8<br><b>92 5</b>           |
| One       1 303         Two       577         Three       118         Four       31         Five       5         Six or more       5         Not stated       2 756         Total       22 594         19         Indigenous females         None       224         One       33         Two       14         Three       6         Four       4         Five       3         Six or more       0         Not stated       24                                                                                                                                                                                                                                                                                                             | 3 936<br>6 023<br>2 906<br>734<br>155<br>49<br>1 197<br>22 623                                                            | 1 974<br>7 757<br>5 100<br>1 939<br>487<br>245<br>1 010<br><b>20 907</b>                                                   | 2 606<br>6 675<br>5 942<br>3 597<br>1 680<br>1 594<br>1 878<br><b>26 414</b>                                            | 9 8<br>21 0<br>14 0<br>6 3<br>2 3<br>1 8<br>92 5                         |
| Two       577         Three       118         Four       31         Five       5         Six or more       5         Not stated       2 756         Total       22 594         19         Indigenous females         None       224         One       33         Two       14         Three       6         Four       4         Five       3         Six or more       0         Not stated       24                                                                                                                                                                                                                                                                                                                                     | 6 023<br>2 906<br>734<br>155<br>49<br>1 197<br>22 623<br>96                                                               | 7 757 5 100 1 939 487 245 1 010 20 907                                                                                     | 6 675<br>5 942<br>3 597<br>1 680<br>1 594<br>1 878<br><b>26 414</b>                                                     | 21 0<br>14 0<br>6 3<br>2 3<br>1 8<br>6 8<br><b>92 5</b>                  |
| Three 118 Four 31 Five 5 Six or more 5 Not stated 2 756 Total 22 594  19 Indigenous females None 224 One 33 Two 14 Three 6 Four 4 Five 3 Six or more 0 Not stated 24 One 12 Five 3 Six or more 0 Not stated 24                                                                                                                                                                                                                                                                                                                                                                                                                                                                                                                            | 2 906<br>734<br>155<br>49<br>1 197<br>22 623<br>96                                                                        | 5 100<br>1 939<br>487<br>245<br>1 010<br><b>20 907</b>                                                                     | 5 942<br>3 597<br>1 680<br>1 594<br>1 878<br><b>26 414</b>                                                              | 14 0<br>6 3<br>2 3<br>1 8<br>6 8<br><b>92 5</b>                          |
| Four 31 Five 5 Six or more 5 Not stated 2 756 Total 22 594  Total 22 594  19 Indigenous females None 224 One 33 Two 14 Three 6 Four 4 Five 3 Six or more 0 Not stated 24                                                                                                                                                                                                                                                                                                                                                                                                                                                                                                                                                                  | 734<br>155<br>49<br>1 197<br>22 623<br>96                                                                                 | 1 939<br>487<br>245<br>1 010<br><b>20 907</b>                                                                              | 3 597<br>1 680<br>1 594<br>1 878<br><b>26 414</b>                                                                       | 63<br>23<br>18<br>68<br><b>92 5</b>                                      |
| Five         5           Six or more         5           Not stated         2 756           Total         22 594           Indigenous females         224           None         224           One         33           Two         14           Three         6           Four         4           Five         3           Six or more         0           Not stated         24                                                                                                                                                                                                                                                                                                                                                        | 155<br>49<br>1 197<br>22 623<br>96                                                                                        | 487<br>245<br>1 010<br><b>20 907</b><br>31<br>18                                                                           | 1 680<br>1 594<br>1 878<br><b>26 414</b>                                                                                | 2 3<br>1 8<br>6 8<br><b>92 5</b>                                         |
| Six or more       5         Not stated       2 756         Total       22 594         19         adigenous females         None       224         One       33         Two       14         Three       6         Four       4         Five       3         Six or more       0         Not stated       24                                                                                                                                                                                                                                                                                                                                                                                                                               | 49<br>1 197<br>22 623<br>96                                                                                               | 245<br>1 010<br><b>20 907</b><br>31<br>18                                                                                  | 1 594<br>1 878<br><b>26 414</b>                                                                                         | 1 8<br>6 8<br><b>92 5</b>                                                |
| Not stated         2 756           Total         22 594           19           ndigenous females         224           None         224           One         33           Two         14           Three         6           Four         4           Five         3           Six or more         0           Not stated         24                                                                                                                                                                                                                                                                                                                                                                                                     | 1 197<br>22 623<br>96<br>71<br>56                                                                                         | 1 010<br>20 907<br>31<br>18                                                                                                | 1 878<br><b>26 414</b>                                                                                                  | 6 8<br><b>92 5</b>                                                       |
| Total         22 594           19           Indigenous females         224           None         224           One         33           Two         14           Three         6           Four         4           Five         3           Six or more         0           Not stated         24                                                                                                                                                                                                                                                                                                                                                                                                                                       | 22 <b>623</b><br>96<br>71<br>56                                                                                           | 20 907<br>31<br>18                                                                                                         | <b>26 414</b>                                                                                                           | <b>92</b> 5                                                              |
| 19 Indigenous females  None 224 One 33 Two 14 Three 6 Four 4 Five 3 Six or more 0 Not stated 24                                                                                                                                                                                                                                                                                                                                                                                                                                                                                                                                                                                                                                           | 71<br>56                                                                                                                  | 31<br>18                                                                                                                   | 11                                                                                                                      | 3                                                                        |
| ndigenous females         None       224         One       33         Two       14         Three       6         Four       4         Five       3         Six or more       0         Not stated       24                                                                                                                                                                                                                                                                                                                                                                                                                                                                                                                                | 71<br>56                                                                                                                  | 18                                                                                                                         |                                                                                                                         |                                                                          |
| None       224         One       33         Two       14         Three       6         Four       4         Five       3         Six or more       0         Not stated       24                                                                                                                                                                                                                                                                                                                                                                                                                                                                                                                                                          | 56                                                                                                                        | 18                                                                                                                         |                                                                                                                         |                                                                          |
| One       33         Two       14         Three       6         Four       4         Five       3         Six or more       0         Not stated       24                                                                                                                                                                                                                                                                                                                                                                                                                                                                                                                                                                                 | 56                                                                                                                        | 18                                                                                                                         |                                                                                                                         |                                                                          |
| Two       14         Three       6         Four       4         Five       3         Six or more       0         Not stated       24                                                                                                                                                                                                                                                                                                                                                                                                                                                                                                                                                                                                      |                                                                                                                           |                                                                                                                            | 10                                                                                                                      |                                                                          |
| Three       6         Four       4         Five       3         Six or more       0         Not stated       24                                                                                                                                                                                                                                                                                                                                                                                                                                                                                                                                                                                                                           | 55                                                                                                                        |                                                                                                                            |                                                                                                                         |                                                                          |
| Four       4         Five       3         Six or more       0         Not stated       24                                                                                                                                                                                                                                                                                                                                                                                                                                                                                                                                                                                                                                                 |                                                                                                                           | 48                                                                                                                         | 23                                                                                                                      | 1                                                                        |
| Five 3 Six or more 0 Not stated 24                                                                                                                                                                                                                                                                                                                                                                                                                                                                                                                                                                                                                                                                                                        | 41                                                                                                                        | 38                                                                                                                         | 30                                                                                                                      | 1                                                                        |
| Six or more 0 Not stated 24                                                                                                                                                                                                                                                                                                                                                                                                                                                                                                                                                                                                                                                                                                               | 19                                                                                                                        | 22                                                                                                                         | 14                                                                                                                      |                                                                          |
| Not stated 24                                                                                                                                                                                                                                                                                                                                                                                                                                                                                                                                                                                                                                                                                                                             | 0                                                                                                                         | 9                                                                                                                          | 13                                                                                                                      |                                                                          |
|                                                                                                                                                                                                                                                                                                                                                                                                                                                                                                                                                                                                                                                                                                                                           | 6                                                                                                                         | 15                                                                                                                         | 14                                                                                                                      |                                                                          |
| Total 308                                                                                                                                                                                                                                                                                                                                                                                                                                                                                                                                                                                                                                                                                                                                 | 13                                                                                                                        | 6                                                                                                                          | 7                                                                                                                       |                                                                          |
|                                                                                                                                                                                                                                                                                                                                                                                                                                                                                                                                                                                                                                                                                                                                           | 261                                                                                                                       | 187                                                                                                                        | 122                                                                                                                     | 8                                                                        |
| otal females                                                                                                                                                                                                                                                                                                                                                                                                                                                                                                                                                                                                                                                                                                                              |                                                                                                                           |                                                                                                                            |                                                                                                                         |                                                                          |
| None 21 859                                                                                                                                                                                                                                                                                                                                                                                                                                                                                                                                                                                                                                                                                                                               | 11 608                                                                                                                    | 4 054                                                                                                                      | 4 123                                                                                                                   | 41 6                                                                     |
| One 1 366                                                                                                                                                                                                                                                                                                                                                                                                                                                                                                                                                                                                                                                                                                                                 | 4 604                                                                                                                     | 3 174                                                                                                                      | 4 207                                                                                                                   | 13 3                                                                     |
| Two 511                                                                                                                                                                                                                                                                                                                                                                                                                                                                                                                                                                                                                                                                                                                                   | 5 364                                                                                                                     | 9 300                                                                                                                      | 13 455                                                                                                                  | 28 6                                                                     |
| Three 117                                                                                                                                                                                                                                                                                                                                                                                                                                                                                                                                                                                                                                                                                                                                 | 2 131                                                                                                                     | 5 397                                                                                                                      | 10 186                                                                                                                  | 17 8                                                                     |
| Four 27                                                                                                                                                                                                                                                                                                                                                                                                                                                                                                                                                                                                                                                                                                                                   | 600                                                                                                                       | 1 790                                                                                                                      | 5 034                                                                                                                   | 7 4                                                                      |
| Five 10                                                                                                                                                                                                                                                                                                                                                                                                                                                                                                                                                                                                                                                                                                                                   | 119                                                                                                                       | 451                                                                                                                        | 1 927                                                                                                                   | 2.5                                                                      |
| Six or more 8                                                                                                                                                                                                                                                                                                                                                                                                                                                                                                                                                                                                                                                                                                                             | 50                                                                                                                        | 187                                                                                                                        | 1 584                                                                                                                   | 18                                                                       |
| Not stated 1 682                                                                                                                                                                                                                                                                                                                                                                                                                                                                                                                                                                                                                                                                                                                          | 819                                                                                                                       | 701                                                                                                                        | 2 121                                                                                                                   | 5 3                                                                      |
|                                                                                                                                                                                                                                                                                                                                                                                                                                                                                                                                                                                                                                                                                                                                           | 25 295                                                                                                                    | 25 054                                                                                                                     | 42 637                                                                                                                  | 118 5                                                                    |
| a) Information not collected in 1991.                                                                                                                                                                                                                                                                                                                                                                                                                                                                                                                                                                                                                                                                                                     |                                                                                                                           |                                                                                                                            |                                                                                                                         |                                                                          |

#### CHAPTER 2 FAMILIES

This chapter presents a statistical summary of Aboriginal and Torres Strait Islander families compared to Other families.

**FAMILY TYPE** 

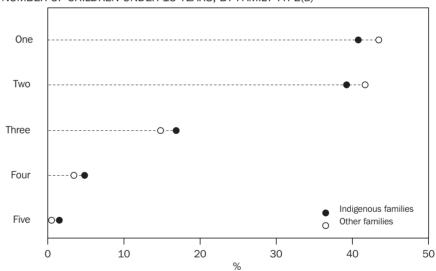
**FAMILY SIZE** 

An 'Indigenous family' is defined by the ABS as a family where the reference person for the family (normally the first person on the form, and usually a parent) or spouse is recorded as Aboriginal or Torres Strait Islander. Families in all other instances, including those where the Indigenous status of the reference person or spouse was recorded as 'Not stated', are termed 'Other families'.

Of the 76,350 families counted in the Australian Capital Territory on census night 1996, just over 1.0% (779) were classified as Indigenous families. The average number of persons in each Indigenous family (3.4) was very similar to that for Other families (3.2) with little variation between Indigenous and Other families across all categories.

While there was little difference in family size between the two groups, Indigenous families tended to be slightly larger than Other families, with 23.2% of Indigenous families having three or more children under 15, compared to 18.4% of Other families in the same category.

NUMBER OF CHILDREN UNDER 15 YEARS, BY FAMILY TYPE(a)



(a) Applicable to couple and one parent families with children under 15. Source: Table 2.3

EMPLOYMENT PERSONS PER FAMILY Of the Indigenous families enumerated in the Australian Capital Territory, 29.1% had one family member employed, compared to 27.9% of Other families, while 43.8% of Indigenous families had two or more employed family members, compared to 55.1% of Other families.

As there were very few families recorded as Indigenous outside the Major Urban area, proportions of family members in the workforce for that geographical location across all categories are almost identical to those for the whole of the Territory.

#### FAMILY INCOME

Indigenous families in the Australian Capital Territory had a lower median weekly family income (\$777) than Other families (\$1029). There were no families recorded as Indigenous in the Bounded Locality; it is therefore not possible to make comparisons with Other families.

#### 2.1 FAMILY TYPE(a)(b)

|                                                                                           | Families                        | Average number of persons per family(c) |
|-------------------------------------------------------------------------------------------|---------------------------------|-----------------------------------------|
| Family type                                                                               | no.                             | no.                                     |
| INDIGENOUS FAMILIES                                                                       | 3                               |                                         |
| Couple family                                                                             |                                 |                                         |
| With children under 15                                                                    | 298                             | 4.0                                     |
| With dependent students (15–24)                                                           | 25                              | 3.9                                     |
| With children under 15 and dependent students (15-24)                                     | 52                              | 5.0                                     |
| With non-dependent children                                                               | 22                              | 3.6                                     |
| Without children                                                                          | 172                             | 2.0                                     |
| One-parent family                                                                         |                                 |                                         |
| With children under 15                                                                    | 140                             | 3.3                                     |
| With dependent students (15–24)                                                           | 14                              | 2.4                                     |
| With children under 15 and dependent students (15-24)                                     | 14                              | 4.1                                     |
| With non-dependent children                                                               | 19                              | 2.8                                     |
| Other family(d)                                                                           | 23                              | 2.2                                     |
| Total OTHER FAMILIES                                                                      | 779                             | 3.4                                     |
|                                                                                           |                                 |                                         |
| Couple family                                                                             |                                 |                                         |
| With children under 15                                                                    | 23 165                          | 4.0                                     |
| With dependent students (15–24)                                                           | 5 945                           | 3.8                                     |
| With children under 15 and dependent students (15–24)                                     | 5 331                           | 4.9                                     |
| With non-dependent children Without children                                              | 5 356<br>23 241                 | 3.3<br>2.0                              |
| Without Children                                                                          | 23 241                          | 2.0                                     |
| One-parent family                                                                         |                                 |                                         |
| With children under 15                                                                    | 5 778                           | 2.8                                     |
| With dependent students (15–24)                                                           | 1 840                           | 2.5                                     |
| With children under 15 and dependent students (15–24)                                     | 1 029                           | 3.7                                     |
| With non-dependent children                                                               | 2 719                           | 2.2                                     |
| Other family(d)                                                                           | 1 167<br>75 571                 | 2.1<br>3.2                              |
| Total TOTAL FAMILIES                                                                      | 75 57 1                         | 3.2                                     |
| Couple family                                                                             |                                 |                                         |
| With children under 15                                                                    | 23 463                          | 4.0                                     |
| With dependent students (15–24)                                                           | 5 970                           | 3.8                                     |
| With children under 15 and dependent students (15–24)                                     | 5 383                           | 4.9                                     |
| With non-dependent children                                                               | 5 378                           | 3.3                                     |
| Without children                                                                          | 23 413                          | 2.0                                     |
| One-parent family                                                                         |                                 |                                         |
| With children under 15                                                                    | 5 918                           | 2.8                                     |
| With dependent students (15–24)                                                           | 1 854                           | 2.5                                     |
| With children under 15 and dependent students (15–24)                                     | 1 043                           | 3.7                                     |
| With non-dependent children                                                               | 2 738                           | 2.2                                     |
| Other family(d)                                                                           | 1 190                           | 2.1                                     |
| Total                                                                                     | 76 350                          | 3.2                                     |
| (a) Place of enumeration.                                                                 |                                 |                                         |
| (a) Place of enumeration.  (b) Includes up to three persons temporarily absent.           |                                 |                                         |
| (c) Includes both Indigenous and other persons.                                           |                                 |                                         |
| (d) Includes other related individuals residing in the household who do not form a couple | e or parent-child relationship. |                                         |
| Source: ARS unpublished data 1006 Consus                                                  |                                 |                                         |
| Source: ABS, unpublished data, 1996 Census.                                               |                                 |                                         |

#### 2.2 MEDIAN WEEKLY FAMILY INCOME(a)(b)

|                  | Indigenous families | Other families | Total families |
|------------------|---------------------|----------------|----------------|
| Section of State | \$                  | \$             | \$             |
| Major Urban      | 780                 | 1030           | 1027           |
| Bounded Locality | 0                   | 1237           | 1237           |
| Rural Balance    | 550                 | 807            | 802            |
| Total(c)         | 777                 | 1029           | 1026           |

- (a) Place of enumeration.
- (b) Median family income is calculated excluding families where at least one member aged 15 years and over did not state an income and/or at least one family member was temporarily absent.
- (c) Includes Migratory.

Source: ABS, unpublished data, 1996 Census.

### NUMBER OF CHILDREN UNDER 15(a)(b(c)

| Number     | Indigenous families | Other families | Total families |
|------------|---------------------|----------------|----------------|
|            | %                   | %              | %              |
| 1          | 39.09               | 41.68          | 41.64          |
| 2          | 37.70               | 39.97          | 39.93          |
| 3          | 16.27               | 14.25          | 14.28          |
| 4          | 4.76                | 3.38           | 3.40           |
| 5          | 1.59                | 0.56           | 0.58           |
| 6          | 0.60                | 0.13           | 0.13           |
| 7          | 0.00                | 0.03           | 0.03           |
| 8          | 0.00                | 0.01           | 0.01           |
| 9          | 0.00                | 0.00           | 0.00           |
| 10 or more | 0.00                | 0.00           | 0.00           |
| Total      | 100.00              | 100.00         | 100.00         |
|            | no.                 | no.            | no.            |
| Total      | 504                 | 35 303         | 35 807         |

- (a) Place of enumeration.
- (b) Applicable to couple and one-parent families with children under 15.
- (c) Includes up to three children temporarily absent.

2.4 EMPLOYED PERSONS(a)(b)

| <u> </u>  | EMPLOYED PERSON | S(a)(b)           |               |          |
|-----------|-----------------|-------------------|---------------|----------|
| Number    | Major Urban     | Bounded Locality  | Rural Balance | Total(c) |
|           | IN              | DIGENOUS FAMILIES |               |          |
|           | %               | %                 | %             | %        |
| 0         | 26.91           | 0.00              | 50.00         | 27.09    |
| 1         | 29.37           | 0.00              | 0.00          | 29.14    |
| 2         | 39.07           | 0.00              | 50.00         | 39.15    |
| 3         | 3.49            | 0.00              | 0.00          | 3.47     |
| 4         | 1.16            | 0.00              | 0.00          | 1.16     |
| 5         | 0.00            | 0.00              | 0.00          | 0.00     |
| 6 or more | 0.00            | 0.00              | 0.00          | 0.00     |
| Total     | 100.00          | 100.00            | 100.00        | 100.00   |
|           | no.             | no.               | no.           | no.      |
| Total     | 773             | 0                 | 6             | 779      |
|           |                 | OTHER FAMILIES    |               |          |
|           | %               | %                 | %             | %        |
| 0         | 16.99           | 5.00              | 16.21         | 16.97    |
| 1         | 27.89           | 21.25             | 30.28         | 27.89    |
| 2         | 44.42           | 56.25             | 44.34         | 44.43    |
| 3         | 7.92            | 17.50             | 6.73          | 7.93     |
| 4         | 2.41            | 0.00              | 1.53          | 2.40     |
| 5         | 0.34            | 0.00              | 0.92          | 0.35     |
| 6 or more | 0.03            | 0.00              | 0.00          | 0.03     |
| Total     | 100.00          | 100.00            | 100.00        | 100.00   |
|           | no.             | no.               | no.           | no.      |
| Total     | 75 164          | 80                | 327           | 75 571   |
|           |                 | TOTAL FAMILIES    |               |          |
|           | %               | %                 | %             | %        |
| 0         | 17.09           | 5.00              | 16.82         | 17.07    |
| 1         | 27.90           | 21.25             | 29.73         | 27.90    |
| 2         | 44.36           | 56.25             | 44.44         | 44.38    |
| 3         | 7.88            | 17.50             | 6.61          | 7.88     |
| 4         | 2.40            | 0.00              | 1.50          | 2.39     |
| 5         | 0.34            | 0.00              | 0.90          | 0.34     |
| 6 or more | 0.03            | 0.00              | 0.00          | 0.03     |
| Total     | 100.00          | 100.00            | 100.00        | 100.00   |
|           | no.             | no.               | no.           | no.      |
| Total     | 75 937          | 80                | 333           | 76 350   |
|           |                 |                   |               |          |

<sup>(</sup>a) Place of enumeration.

<sup>(</sup>b) Excludes persons temporarily absent as labour force status was not recorded for these persons.

<sup>(</sup>c) Includes Migratory.

#### **CHAPTER 3**

#### HOUSEHOLDS AND DWELLINGS

This chapter presents a statistical summary of the characteristics of Indigenous households and Other households, including information on the dwellings occupied by these households.

HOUSEHOLD COMPOSITION

The Census classifies all people living in private dwellings into families and households. A family is a group of related individuals living together and a household is a group of people who usually reside and eat together. Households are further classified into family and non-family households, the latter defined as group households and people living alone

INDIGENOUS HOUSEHOLDS

The following data in this chapter refers to Indigenous households and Other households only. Group households are excluded.

To meet the ABS definition of 'Indigenous households' the household must either comprise:

- an indigenous reference person or spouse or
- a lone-person of indigenous origin.

Any other households are classified as 'Other households' with the exception of group households. This includes family households with Indigenous members who do not have an indigenous reference person or spouse, i.e. child, dependent student or other relative. In 1996 there were 253 households of this type.

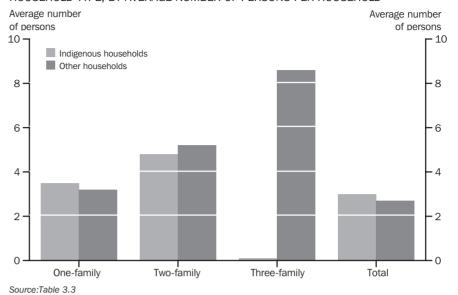
HOUSEHOLD TYPE

At the time of the 1996 Census 80.0% of Indigenous households were one family households, compared to 76.7% of Other households. Lone-person households were the second most common household type, (18.7% for Indigenous households compared to 22.8% of Other households). Indigenous households recorded a higher proportion of multi-families, (two or three family households, 1.4%) compared to Other households (0.5%).

AVERAGE NUMBER OF PERSONS PER HOUSEHOLD

In the Australian Capital Territory, Indigenous households had an average of 3.0 persons per household compared to Other households (2.7 percent).

#### HOUSEHOLD TYPE, BY AVERAGE NUMBER OF PERSONS PER HOUSEHOLD



NUMBER OF CHILDREN PER HOUSEHOLD

In the Australian Capital Territory, at the time of the 1996 Census, the majority of Indigenous and Other households with children under 15 were comprised of one or two children families (38.5% and 41.5% respectively).

HOUSEHOLD MEDIAN **INCOME** 

Household income is obtained by aggregating the personal income reported by each member in the household.

The weekly median income for Indigenous households was \$702 which was 22% lower than Other households (\$900).

STRUCTURE OF OCCUPIED **DWELLINGS** 

The majority of dwellings occupied by Indigenous households (70.6%) were separate houses, followed by semi-detached (13.8%), and flats and apartments (13.4%). A similar pattern was evident in Other households where 79.1% were separate houses, 11.9% semi-detached and 8% flats and apartments.

NUMBER OF BEDROOMS

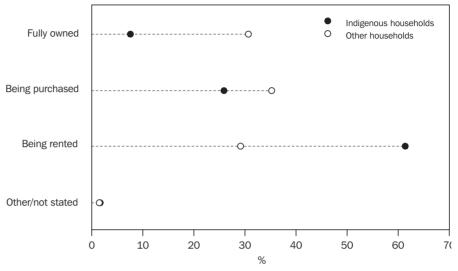
A bedsitter or house with no bedrooms is treated as equivalent to one bedroom.

Of those who responded to the question on the number of bedrooms per dwelling, 1.2% of Indigenous households recorded having more than two persons to one bedroom or bedsitter compared to 0.3% of Other households.

Although there has been no agreement in Australia on a definition or measure of overcrowding, one author has suggested that there should be no more than two persons per bedroom (Jones 1994, pp.4–8).

#### TENURE TYPE

In the Australian Capital Territory, Indigenous households had a lower proportion of home ownership (that is, owning or purchasing their own home) compared to Other households, 35.2% and 68.1% respectively. Approximately 63% of Indigenous households were being rented compared to 30.1% of Other households.



Source:Table 3.7

#### 3.1 HOUSEHOLD COMPOSITION(a)(b)(c)

|                        | All members<br>Indigenous(d) | Both Indigenous and<br>non-Indigenous<br>members | All members<br>non-Indigenous(e)(f) | Total   |
|------------------------|------------------------------|--------------------------------------------------|-------------------------------------|---------|
| Household type         | no.                          | no.                                              | no.                                 | no.     |
| Family households      |                              |                                                  |                                     |         |
| One-family household   | 262                          | 682                                              | 74 353                              | 75 297  |
| Two-family household   | 4                            | 9                                                | 505                                 | 518     |
| Three-family household | 0                            | 0                                                | 5                                   | 5       |
| Non-family households  |                              |                                                  |                                     |         |
| Lone-person household  | 177                          | 0                                                | 22 176                              | 22 353  |
| Group household        | 14                           | 117                                              | 5 806                               | 5 937   |
| Total                  | 457                          | 808                                              | 102 845                             | 104 110 |

- (a) Place of enumeration.
- (b) Excludes visitors to the household and persons temporarily absent as Indigenous origin was not recorded for these persons.
- (c) Excludes visitors only and other not classifiable households.
- (d) These households are regarded as 'Indigenous households'.
- (e) Includes 'Not stated'.
- (f) These households are regarded as 'Other households'.

Source: ABS, unpublished data, 1996 Census.

#### 3.2 HOUSEHOLD TYPE, BY HOUSEHOLDS WITH BOTH INDIGENOUS & NON-INDIGENOUS MEMBERS(a)(b)(c)

|                        | Reference person or spouse<br>Indigenous(d) | Other family member<br>Indigenous(e) | Total households |
|------------------------|---------------------------------------------|--------------------------------------|------------------|
| Household type         | no.                                         | 0.                                   | no.              |
| Family households      |                                             |                                      |                  |
| One-family household   | 496                                         | 186                                  | 682              |
| Two-family household   | 9                                           | 0                                    | 9                |
| Three-family household | 0                                           | 0                                    | 0                |
| Non-family households  |                                             |                                      |                  |
| Group households       | 50                                          | 67                                   | 117              |
| Total                  | 555                                         | 253                                  | 808              |

- (a) Place of enumeration.
- (b) Excludes lone-person, visitors only and other not classified households.
- (c) Excludes visitors to the household and persons temporarily absent as Indigenous origin was not recorded for these persons.
- (d) These households are regarded as' Indigenous households'.
- (e) These households are regarded as 'Other households'.

|                                                                                                                                                                                                                                                                                                         | Households | Average number of persons per household(e) |
|---------------------------------------------------------------------------------------------------------------------------------------------------------------------------------------------------------------------------------------------------------------------------------------------------------|------------|--------------------------------------------|
| Household type                                                                                                                                                                                                                                                                                          | no.        | no.                                        |
| Indigenous household                                                                                                                                                                                                                                                                                    |            |                                            |
| One-family household                                                                                                                                                                                                                                                                                    | 758        | 3.5                                        |
| Two-family household                                                                                                                                                                                                                                                                                    | 13         | 4.8                                        |
| Three-family household                                                                                                                                                                                                                                                                                  | 0          | 0.0                                        |
| Lone-person household                                                                                                                                                                                                                                                                                   | 177        | 1.0                                        |
| Total                                                                                                                                                                                                                                                                                                   | 948        | 3.0                                        |
| Other household                                                                                                                                                                                                                                                                                         |            |                                            |
| One-family household                                                                                                                                                                                                                                                                                    | 74 539     | 3.2                                        |
| Two-family household                                                                                                                                                                                                                                                                                    | 506        | 5.2                                        |
| Three-family household                                                                                                                                                                                                                                                                                  | 5          | 8.6                                        |
| Lone-person household                                                                                                                                                                                                                                                                                   | 22 176     | 1.0                                        |
| Total                                                                                                                                                                                                                                                                                                   | 97 226     | 2.7                                        |
| Total household                                                                                                                                                                                                                                                                                         |            |                                            |
| One-family household                                                                                                                                                                                                                                                                                    | 75 297     | 3.2                                        |
| Two-family household                                                                                                                                                                                                                                                                                    | 519        | 5.2                                        |
| Three-family household                                                                                                                                                                                                                                                                                  | 5          | 8.6                                        |
| Lone-person household                                                                                                                                                                                                                                                                                   | 22 353     | 1.0                                        |
| Total                                                                                                                                                                                                                                                                                                   | 98 174     | 2.7                                        |
| <ul> <li>(a) Place of enumeration.</li> <li>(b) Includes up to three temporarily absent persons.</li> <li>(c) Excludes visitors to the household.</li> <li>(d) Excludes group, visitors only and other not classifiable households.</li> <li>(e) Includes both Indigenous and other persons.</li> </ul> |            |                                            |

3.4 NUMBER OF CHILDREN UNDER 15 YEARS, BY HOUSEHOLD TYPE(a)(b)(c)

|                    | One-family<br>household | Two-family<br>household | Three-family<br>household | Total  |
|--------------------|-------------------------|-------------------------|---------------------------|--------|
| Number of children | no.                     | no.                     | no.                       | no.    |
|                    | INDIG                   | ENOUS                   |                           |        |
| 1                  | 187                     | 6                       | 0                         | 193    |
| 2                  | 189                     | 3                       | 0                         | 192    |
| 3                  | 82                      | 0                       | 0                         | 82     |
| 4                  | 23                      | 0                       | 0                         | 23     |
| 5                  | 8                       | 0                       | 0                         | 8      |
| 6                  | 3                       | 0                       | 0                         | 3      |
| 7                  | 0                       | 0                       | 0                         | 0      |
| 8                  | 0                       | 0                       | 0                         | 0      |
| 9                  | 0                       | 0                       | 0                         | 0      |
| 10 or more         | 0                       | 0                       | 0                         | 0      |
| Total              | 492                     | 9                       | 0                         | 501    |
|                    | OT                      | HER                     |                           |        |
| 1                  | 14 414                  | 220                     | 3                         | 14 637 |
| 2                  | 14 006                  | 107                     | 0                         | 14 113 |
| 3                  | 5 013                   | 32                      | 0                         | 5 045  |
| 4                  | 1 190                   | 5                       | 3                         | 1 198  |
| 5                  | 199                     | 3                       | 0                         | 202    |
| 6                  | 44                      | 0                       | 0                         | 44     |
| 7                  | 10                      | 0                       | 0                         | 10     |
| 8                  | 3                       | 0                       | 0                         | 3      |
| 9                  | 0                       | 0                       | 0                         | 0      |
| 10 or more         | 0                       | 0                       | 0                         | 0      |
| Total              | 34 879                  | 367                     | 6                         | 35 252 |
|                    | TO                      | TAL                     |                           |        |
| 1                  | 14 601                  | 226                     | 3                         | 14 830 |
| 2                  | 14 195                  | 110                     | 0                         | 14 305 |
| 3                  | 5 095                   | 32                      | 0                         | 5 127  |
| 4                  | 1 213                   | 5                       | 3                         | 1 221  |
| 5                  | 207                     | 3                       | 0                         | 210    |
| 6                  | 47                      | 0                       | 0                         | 47     |
| 7                  | 10                      | 0                       | 0                         | 10     |
| 8                  | 3                       | 0                       | 0                         | 3      |
| 9                  | 0                       | 0                       | 0                         | 0      |
| 10 or more         | 0                       | 0                       | 0                         | 0      |
| Total              | 35 371                  | 376                     | 6                         | 35 753 |

<sup>(</sup>a) Place of enumeration.

<sup>(</sup>b) Applicable to couple and lone-parent families with children under 15.

<sup>(</sup>c) Includes up to three temporarily absent children.

## 3.5

#### STRUCTURE OF DWELLING(a)(b)(c)(d)

|                                                     |                 | Major Urban                                      | Bou             | nded Locality                                    | F               | Rural Balance                                    |          |                                                  |
|-----------------------------------------------------|-----------------|--------------------------------------------------|-----------------|--------------------------------------------------|-----------------|--------------------------------------------------|----------|--------------------------------------------------|
|                                                     | House-<br>holds | Average<br>number of<br>persons per<br>household | House-<br>holds | Average<br>number of<br>persons per<br>household | House-<br>holds | Average<br>number of<br>persons per<br>household | Total(e) | Average<br>number of<br>persons per<br>household |
| Structure of dwelling                               | no.             | no.                                              | no.             | no.                                              | no.             | no.                                              | no.      | no.                                              |
|                                                     |                 | INDIGENO                                         | US HOUS         | EHOLD                                            |                 |                                                  |          |                                                  |
| Separate house                                      | 667             | 3.4                                              | 0               | 0.0                                              | 4               | 1.5                                              | 671      | 3.4                                              |
| Semi-detached, row or terrace house, townhouse etc. | 131             | 2.4                                              | 0               | 0.0                                              | 0               | 0.0                                              | 131      | 2.4                                              |
| Flat, unit or apartment                             | 127             | 1.6                                              | 0               | 0.0                                              | 0               | 0.0                                              | 127      | 1.6                                              |
| Other dwelling                                      |                 |                                                  |                 |                                                  |                 |                                                  |          |                                                  |
| Caravan, cabin, houseboat                           | 3               | 2.3                                              | 0               | 0.0                                              | 7               | 2.0                                              | 10       | 2.1                                              |
| Improvised home, tent, sleepers-out                 | 0               | 0.0                                              | 0               | 0.0                                              | 0               | 0.0                                              | 0        | 0.0                                              |
| House or flat attached to a shop,                   | 0               | 0.0                                              | 0               | 0.0                                              | 0               | 0.0                                              | 0        | 0.0                                              |
| office etc.                                         | 0               | 0.0                                              | 0               | 0.0                                              | 3               | 0.0                                              | 3        | 0.0                                              |
| Total                                               | 3               | 2.3                                              | 0               | 0.0                                              | 10              | 1.4                                              | 13       | 1.6                                              |
| Not stated                                          | 9               | 2.9                                              | 0               | 0.0                                              | 0               | 0.0                                              | 9        | 2.9                                              |
| Total                                               | 937             | 3.0<br>OTHER                                     | HOUSEH          | 0.0                                              | 14              | 1.4                                              | 951      | 3.0                                              |
|                                                     |                 |                                                  |                 |                                                  |                 |                                                  |          |                                                  |
| Separate house                                      | 76 462          | 3.0                                              | 94              | 3.3                                              | 348             | 2.6                                              | 76 904   | 3.0                                              |
| Semi-detached, row or terrace house, townhouse etc. | 11 569          | 1.9                                              | 0               | 0.0                                              | 3               | 0.0                                              | 11 572   | 1.9                                              |
| Flat, unit or apartment                             | 7 736           | 1.4                                              | 0               | 0.0                                              | 0               | 0.0                                              | 7 736    | 1.4                                              |
| Other dwelling                                      | 1 130           | 1.4                                              | U               | 0.0                                              | O               | 0.0                                              | 1 130    | 1.4                                              |
| Caravan, cabin, houseboat                           | 25              | 1.6                                              | 0               | 0.0                                              | 195             | 1.4                                              | 220      | 1.5                                              |
| Improvised home, tent, sleepers-out                 | 3               | 1.0                                              | 0               | 0.0                                              | 0               | 0.0                                              | 3        | 1.0                                              |
| House or flat attached to a shop,                   | O               | 1.0                                              | O               | 0.0                                              | O               | 0.0                                              | O        | 1.0                                              |
| office etc.                                         | 38              | 2.0                                              | 0               | 0.0                                              | 3               | 1.0                                              | 41       | 1.9                                              |
| Total                                               | 66              | 1.8                                              | 0               | 0.0                                              | 198             | 1.4                                              | 264      | 1.5                                              |
| Not stated                                          | 746             | 2.3                                              | 0               | 0.0                                              | 8               | 2.0                                              | 754      | 2.3                                              |
| Total                                               | 96 579          | 2.7                                              | 94              | 3.3                                              | 557             | 2.2                                              | 97 230   | 2.7                                              |
|                                                     |                 |                                                  | TOTAL           |                                                  |                 |                                                  |          |                                                  |
| Separate house                                      | 77 129          | 3.0                                              | 94              | 3.3                                              | 352             | 2.6                                              | 77 575   | 3.0                                              |
| Semi-detached, row or terrace house, townhouse etc. | 11 700          | 1.9                                              | 0               | 0.0                                              | 3               | 0.0                                              | 11 703   | 1.9                                              |
| Flat, unit or apartment                             | 7 863           | 1.4                                              | 0               | 0.0                                              | 0               | 0.0                                              | 7 863    | 1.4                                              |
| Other dwelling                                      |                 |                                                  |                 |                                                  |                 |                                                  |          |                                                  |
| Caravan, cabin, houseboat                           | 28              | 1.6                                              | 0               | 0.0                                              | 202             | 1.5                                              | 230      | 1.5                                              |
| Improvised home, tent, sleepers-out                 | 3               | 1.0                                              | 0               | 0.0                                              | 0               | 0.0                                              | 3        | 1.0                                              |
| House or flat attached to a shop, office etc.       | 38              | 2.0                                              | 0               | 0.0                                              | 6               | 0.5                                              | 44       | 1.8                                              |
| Total                                               | 69              | 1.8                                              | 0               | 0.0                                              | 208             | 1.4                                              | 277      | 1.5                                              |
| Not stated                                          | 755             | 2.3                                              | 0               | 0.0                                              | 8               | 2.0                                              | 763      | 2.3                                              |
| Total                                               | 97 516          | 2.7                                              | 94              | 3.3                                              | 571             | 2.1                                              | 98 181   | 2.7                                              |

<sup>(</sup>a) Place of enumeration.

<sup>(</sup>b) Includes up to three persons temporarily absent.

<sup>(</sup>c) Average number of persons per household includes both Indigenous and other persons.

<sup>(</sup>d) Excludes group, visitors only and other not classifiable households.

<sup>(</sup>e) Includes Migratory.

## 3.6

#### NUMBER OF BEDROOMS(a)(b)(c)(d)

|                     | None<br>(includes<br>bedsitters) | 1 bedroom | 2 bedrooms | 3 bedrooms | 4 bedrooms | 5 or more<br>bedrooms | Not stated | Total  |
|---------------------|----------------------------------|-----------|------------|------------|------------|-----------------------|------------|--------|
| Number of residents | no.                              | no.       | no.        | no.        | no.        | no.                   | no.        | no.    |
|                     |                                  |           | INDIGENOUS | HOUSEHOLDS |            |                       |            |        |
| 1                   | 26                               | 31        | 61         | 50         | 5          | 0                     | 3          | 176    |
| 2                   | 0                                | 8         | 59         | 122        | 21         | 3                     | 0          | 213    |
| 3                   | 3                                | 0         | 18         | 144        | 28         | 0                     | 4          | 197    |
| 4                   | 0                                | 0         | 5          | 144        | 35         | 9                     | 0          | 193    |
| 5                   | 0                                | 0         | 3          | 65         | 38         | 10                    | 3          | 119    |
| 6                   | 0                                | 0         | 0          | 21         | 11         | 3                     | 0          | 35     |
| 7                   | 0                                | 0         | 0          | 5          | 7          | 0                     | 0          | 12     |
| 8                   | 0                                | 0         | 0          | 0          | 0          | 0                     | 0          | 0      |
| 9                   | 0                                | 0         | 0          | 0          | 0          | 0                     | 0          | 0      |
| 10                  | 0                                | 0         | 0          | 0          | 0          | 0                     | 0          | 0      |
| 11                  | 0                                | 0         | 0          | 0          | 0          | 0                     | 0          | 0      |
| 12 or more          | 0                                | 0         | 0          | 0          | 0          | 0                     | 0          | 0      |
| Total               | 29                               | 39        | 146        | 551        | 145        | 25                    | 10         | 945    |
|                     |                                  |           | OTHER HO   | USEHOLDS   |            |                       |            |        |
| 1                   | 760                              | 3 331     | 5 506      | 9 960      | 1 844      | 214                   | 561        | 22 176 |
| 2                   | 40                               | 407       | 4 323      | 16 251     | 5 936      | 707                   | 244        | 27 908 |
| 3                   | 8                                | 47        | 887        | 10 302     | 5 361      | 700                   | 104        | 17 409 |
| 4                   | 3                                | 9         | 227        | 8 995      | 8 032      | 1 123                 | 66         | 18 455 |
| 5                   | 0                                | 3         | 49         | 2 597      | 4 483      | 1 058                 | 34         | 8 224  |
| 6                   | 0                                | 0         | 8          | 572        | 1 150      | 666                   | 9          | 2 405  |
| 7                   | 0                                | 0         | 3          | 87         | 177        | 193                   | 0          | 460    |
| 8                   | 0                                | 0         | 0          | 20         | 49         | 60                    | 0          | 129    |
| 9                   | 0                                | 0         | 0          | 3          | 11         | 24                    | 3          | 41     |
| 10                  | 0                                | 0         | 0          | 0          | 5          | 7                     | 0          | 12     |
| 11                  | 0                                | 0         | 0          | 0          | 0          | 3                     | 0          | 3      |
| 12 or more          | 0                                | 0         | 0          | 0          | 0          | 6                     | 0          | 6      |
| Total               | 811                              | 3 797     | 11 003     | 48 787     | 27 048     | 4 761                 | 1 021      | 97 228 |
|                     |                                  |           | TOTAL HOL  | JSEHOLDS   |            |                       |            |        |
| 1                   | 786                              | 3 362     | 5 567      | 10 010     | 1 849      | 214                   | 564        | 22 352 |
| 2                   | 40                               | 415       | 4 382      | 16 373     | 5 957      | 710                   | 244        | 28 121 |
| 3                   | 11                               | 47        | 905        | 10 446     | 5 389      | 700                   | 108        | 17 606 |
| 4                   | 3                                | 9         | 232        | 9 139      | 8 067      | 1 132                 | 66         | 18 648 |
| 5                   | 0                                | 3         | 52         | 2 662      | 4 521      | 1 068                 | 37         | 8 343  |
| 6                   | 0                                | 0         | 8          | 593        | 1 161      | 669                   | 9          | 2 440  |
| 7                   | 0                                | 0         | 3          | 92         | 184        | 193                   | 0          | 472    |
| 8                   | 0                                | 0         | 0          | 20         | 49         | 60                    | 0          | 129    |
| 9                   | 0                                | 0         | 0          | 3          | 11         | 24                    | 3          | 41     |
| 10                  | 0                                | 0         | 0          | 0          | 5          | 7                     | 0          | 12     |
| 11                  | 0                                | 0         | 0          | 0          | 0          | 3                     | 0          | 3      |
| 12 or more          | 0                                | 0         | 0          | 0          | 0          | 6                     | 0          | 6      |
| Total               | 840                              | 3 836     | 11 149     | 49 338     | 27 193     | 4 786                 | 1 031      | 98 181 |

<sup>(</sup>a) Place of enumeration.

<sup>(</sup>b) Excludes group, visitors only and other not classifiable households.

<sup>(</sup>c) Includes up to three temporarily absent persons.

<sup>(</sup>d) Number of persons resident includes both Indigenous and other persons.

3.7 TENURE TYPE(a)(b)

|                                     | Major Urban | Bounded Locality | Rural Balance | Total(c) |
|-------------------------------------|-------------|------------------|---------------|----------|
|                                     | INDIGENO    | US               |               |          |
|                                     | %           | %                | %             | %        |
| Fully owned(d)                      | 8.01        | 0.00             | 37.50         | 8.26     |
| Being purchased(e)                  | 27.14       | 0.00             | 0.00          | 26.91    |
| Being rented(f)                     |             |                  |               |          |
| Private landlord, real estate agent | 29.70       | 0.00             | 62.50         | 29.98    |
| Government agency                   | 27.99       | 0.00             | 0.00          | 27.75    |
| Community/cooperative housing       | 0.85        | 0.00             | 0.00          | 0.85     |
| Other/not stated/rent free          | 4.27        | 0.00             | 0.00          | 4.24     |
| Total                               | 62.82       | 0.00             | 62.50         | 62.82    |
| Other/not stated                    | 2.03        | 0.00             | 0.00          | 2.01     |
| Total _                             | 100.00      | 100.00           | 100.00        | 100.00   |
|                                     | no.         | no.              | no.           | no.      |
| Total                               | 936         | 0                | 8             | 944      |
|                                     | OTHER       |                  |               |          |
|                                     | %           | %                | %             | %        |
| Fully owned(d)                      | 31.72       | 49.48            | 39.46         | 31.78    |
| Being purchased(e)                  | 36.45       | 30.93            | 9.73          | 36.29    |
| Being rented(f)                     |             |                  |               |          |
| Private landlord, real estate agent | 17.10       | 10.31            | 14.41         | 17.08    |
| Government agency                   | 10.46       | 3.09             | 11.71         | 10.46    |
| Community/cooperative housing       | 0.15        | 0.00             | 0.54          | 0.15     |
| Other/not stated/rent free          | 2.34        | 3.09             | 19.64         | 2.44     |
| Total                               | 30.05       | 16.49            | 46.31         | 30.13    |
| Other/not stated                    | 1.78        | 3.09             | 4.50          | 1.80     |
| Total _                             | 100.00      | 100.00           | 100.00        | 100.00   |
|                                     | no.         | no.              | no.           | no.      |
| Total                               | 96 579      | 97               | 555           | 97 231   |
|                                     | TOTAL       |                  |               |          |
|                                     | %           | %                | %             | %        |
| Fully owned(d)                      | 31.49       | 49.48            | 39.43         | 31.56    |
| Being purchased(e)                  | 36.36       | 30.93            | 9.59          | 36.20    |
| Being rented(f)                     |             |                  |               |          |
| Private landlord, real estate agent | 17.23       | 10.31            | 15.10         | 17.21    |
| Government agency                   | 10.63       | 3.09             | 11.55         | 10.62    |
| Community/cooperative housing       | 0.15        | 0.00             | 0.53          | 0.16     |
| Other/not stated/rent free          | 2.36        | 3.09             | 19.36         | 2.45     |
| Total                               | 30.36       | 16.49            | 46.54         | 30.44    |
| Other/not stated                    | 1.79        | 3.09             | 4.44          | 1.80     |
| Total _                             | 100.00      | 100.00           | 100.00        | 100.00   |
|                                     | no.         | no.              | no.           | no.      |
| Total                               | 97 515      | 97               | 563           | 98 181   |

<sup>(</sup>a) Place of enumeration.

<sup>(</sup>b) Excludes group, visitors only and other not classifiable households.

<sup>(</sup>c) Includes Migratory.

<sup>(</sup>d) Includes 'Occupied under a life tenure scheme'.

<sup>(</sup>e) Includes 'Being occupied rent free'.

<sup>(</sup>f) Includes 'Being purchased under a rent/buy scheme'.

#### 3.8 MEDIAN WEEKLY HOUSEHOLD INCOME(a)(b)(c)

|                  | Indigenous<br>household | Other<br>household | Total<br>household(d) |
|------------------|-------------------------|--------------------|-----------------------|
| Section of State | \$                      | \$                 | \$                    |
| Major Urban      | 708                     | 902                | 900                   |
| Bounded Locality | 0                       | 1100               | 1100                  |
| Rural Balance    | 450                     | 577                | 571                   |
| Total            | 702                     | 900                | 898                   |

- (a) Place of enumeration.
- (b) Excludes group, visitors only and other not classifiable households.
- (c) Median household income is calculated excluding households where at least one member aged 15 yearsand over did not state an income and/or at least one household member was temporarily absent.
- (d) Includes Migratory.

#### CHAPTER 4

#### **EMPLOYMENT**

This chapter presents a statistical summary of the employment characteristics of ACT Aboriginal and Torres Strait Islander people compared to the employment characteristics of the total population in the ACT.

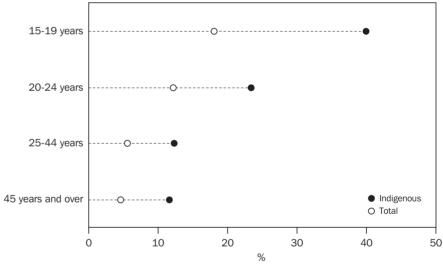
LABOUR FORCE STATUS

Around 54% of the Indigenous population was employed in 1996 compared to 66% of the total population. The unemployment rate for Indigenous people was 17.6%. For the total population it was 7.3%.

Males and females showed different patterns of employment. Indigenous males were more likely to be employed than females (56.3% and 52.2% respectively) and also more likely to be unemployed (23.1% and 11.2% respectively). These figures reflect the lower participation of Indigenous women in the labour force.

Around 26% of Indigenous males aged 15 years and over did not participate in the labour force, ie they were not working, nor were they looking for work. For Indigenous females the figure was around 41%.

#### UNEMPLOYMENT RATE BY AGE, INDIGENOUS AND TOTAL PERSONS



Source: Table 4.1.

**INDUSTRY SECTOR** 

The majority of employed Indigenous people (55.7%) worked in the government sector. Around 40% worked in the private sector and the CDEP scheme was non-existent in the Australian Capital Territory. In the employed total population 45.3% were government sector employees and 51.9% were in the private sector.

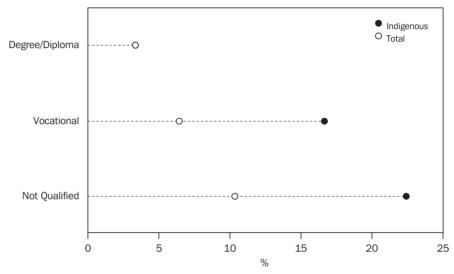
HOURS WORKED

Overall, 70.6% of employed Indigenous people worked fulltime. The figure was 67.7% for the total population. In the Australian Capital Territory, 99.4% of employed Indigenous people lived in Canberra. The comparable figure for the total population was 99.2%. There is only one Bounded Locality in the ACT, Hall, and no Indigenous people living there were employed.

#### **QUALIFICATIONS**

Indigenous persons with a qualification, in particular a degree or diploma, were more likely than those without one, to have a job. Of qualified Indigenous people, 80.1% were in employment compared to 45.1% of those without a qualification. The labour force participation rate among qualified Indignenous people was 87.0%, compared to a rate of 59.1% for unqualified people. The participation rate for Indigenous people with a qualification was higher than that of qualified people in the Total population (83.2%).

#### UNEMPLOYMENT RATE BY LEVEL OF ATTAINMENT, INDIGENOUS AND TOTAL



Source: Table 4.7.

**INDUSTRY** 

The employment of Indigenous people was unevenly spread over a number of industries. Government Administration and defence was the largest employer at around 36% ahead of Health and community Services (8.5%) and Accommodation, cafes and restaurants (7.2%).

**OCCUPATION** 

The most common occupational group for Indigenous people was Intermediate Clerical, Sales and Service workers (27.6%). In the total population the most common group was Professionals (25.4%). The Indigenous population had proportionally fewer people in Managerial and administrative positions (9.5%) than the total population (11.8%) and a similar proportion in Labouring and related occupations (4.6% and 4.2% respectively).

4.1 LABOUR FORCE STATUS, PERSONS AGED 15 YEARS AND OVER

|         | 45 and over                               | 05 44                                                                      |                                                                         |                                                                       |                                                                                                                                                                                                   |
|---------|-------------------------------------------|----------------------------------------------------------------------------|-------------------------------------------------------------------------|-----------------------------------------------------------------------|---------------------------------------------------------------------------------------------------------------------------------------------------------------------------------------------------|
| ) no    | TO WING OVER                              | 25–44                                                                      | 20–24                                                                   | 15–19                                                                 |                                                                                                                                                                                                   |
| 7. 110. | no.                                       | no.                                                                        | no.                                                                     | no.                                                                   | Labour force status                                                                                                                                                                               |
|         |                                           |                                                                            | INDIGENOUS                                                              |                                                                       |                                                                                                                                                                                                   |
|         |                                           |                                                                            |                                                                         |                                                                       | Males                                                                                                                                                                                             |
|         |                                           |                                                                            |                                                                         |                                                                       | Labour force                                                                                                                                                                                      |
|         | 0                                         | 0                                                                          | 0                                                                       | 0                                                                     | Employed CDEP(a)                                                                                                                                                                                  |
|         | 68                                        | 287                                                                        | 78                                                                      | 29                                                                    | Employed other(b)                                                                                                                                                                                 |
| 8 462   | 68                                        | 287                                                                        | 78                                                                      | 29                                                                    | Total                                                                                                                                                                                             |
| 0 139   | 10                                        | 62                                                                         | 34                                                                      | 33                                                                    | Unemployed                                                                                                                                                                                        |
| 8 601   | 78                                        | 349                                                                        | 112                                                                     | 62                                                                    | Total labour force                                                                                                                                                                                |
| 4 220   | 44                                        | 65                                                                         | 34                                                                      | 77                                                                    | Not in labour force                                                                                                                                                                               |
| 3 19    | 3                                         | 10                                                                         | 3                                                                       | 3                                                                     | Not stated                                                                                                                                                                                        |
| 5 840   | 125                                       | 424                                                                        | 149                                                                     | 142                                                                   | Total                                                                                                                                                                                             |
|         |                                           |                                                                            |                                                                         |                                                                       | Females                                                                                                                                                                                           |
|         |                                           |                                                                            |                                                                         |                                                                       | Labour force                                                                                                                                                                                      |
| 0 0     | 0                                         | 0                                                                          | 0                                                                       | 0                                                                     | Employed CDEP(a)                                                                                                                                                                                  |
| 3 454   | 53                                        | 273                                                                        | 85                                                                      | 43                                                                    | Employed other(b)                                                                                                                                                                                 |
| 3 454   | 53                                        | 273                                                                        | 85                                                                      | 43                                                                    | Total                                                                                                                                                                                             |
| 6 57    | 6                                         | 18                                                                         | 16                                                                      | 17                                                                    | Unemployed                                                                                                                                                                                        |
| 9 511   | 59                                        | 291                                                                        | 101                                                                     | 60                                                                    | Total labour force                                                                                                                                                                                |
| 3 359   | 63                                        | 152                                                                        | 54                                                                      | 90                                                                    | Not in labour force                                                                                                                                                                               |
| 0 9     | 0                                         | 6                                                                          | 0                                                                       | 3                                                                     | Not stated                                                                                                                                                                                        |
| 2 879   | 122                                       | 449                                                                        | 155                                                                     | 153                                                                   | Total                                                                                                                                                                                             |
|         |                                           |                                                                            |                                                                         |                                                                       | Total Indigenous                                                                                                                                                                                  |
| _       | _                                         | _                                                                          | _                                                                       | _                                                                     |                                                                                                                                                                                                   |
|         | 0                                         |                                                                            |                                                                         |                                                                       |                                                                                                                                                                                                   |
|         | 121                                       |                                                                            |                                                                         |                                                                       |                                                                                                                                                                                                   |
| 1 916   | 121                                       | 560                                                                        | 163                                                                     | 72                                                                    | iotai                                                                                                                                                                                             |
| 6 196   | 16                                        | 80                                                                         | 50                                                                      | 50                                                                    | Unemployed                                                                                                                                                                                        |
| 7 1 112 | 137                                       | 640                                                                        | 213                                                                     | 122                                                                   | Total labour force                                                                                                                                                                                |
| 7 579   | 107                                       | 217                                                                        | 88                                                                      | 167                                                                   | Not in labour force                                                                                                                                                                               |
|         | 2                                         | 16                                                                         | 3                                                                       | C                                                                     | Not stated                                                                                                                                                                                        |
| 3 28    | 3                                         | 10                                                                         | 3                                                                       | 6                                                                     | Not stated                                                                                                                                                                                        |
|         | 5<br>6<br>12<br>12<br>12<br>1<br>13<br>10 | 273<br>18<br>291<br>152<br>6<br>449<br>0<br>560<br>560<br>80<br>640<br>217 | 85<br>16<br>101<br>54<br>0<br>155<br>0<br>163<br>163<br>50<br>213<br>88 | 43<br>17<br>60<br>90<br>3<br>153<br>0<br>72<br>72<br>50<br>122<br>167 | Unemployed  Total labour force  Not in labour force Not stated  Total  Total Indigenous Labour force Employed CDEP(a) Employed other(b) Total  Unemployed  Total labour force Not in labour force |

<sup>(</sup>a) CDEP data were first collected in the 1996 Census. As a specific question was not asked to determine CDEP employment, these data should be interpreted cautiously, as their reliability is variable.

...continued

<sup>(</sup>b) Includes all other employed persons.

4.1 LABOUR FORCE STATUS, PERSONS AGED 15 YEARS AND OVER-continued

| _                                 | Age group (years) |              |                 |                 |                 |  |
|-----------------------------------|-------------------|--------------|-----------------|-----------------|-----------------|--|
|                                   | 15–19             | 20–24        | 25–44           | 45 and over     | Total           |  |
| Labour force status               | no.               | no.          | no.             | no.             | no.             |  |
|                                   |                   | TOTAL        |                 |                 |                 |  |
| Males Labour force                |                   |              |                 |                 |                 |  |
| Employed CDEP(a)                  | 0                 | 0            | 0               | 0               | 0               |  |
| Employed other(b)                 | 4 844             | 9 465        | 40 852          | 24 472          | 79 633          |  |
| Total                             | 4 844             | 9 465        | 40 852          | 24 472          | 79 633          |  |
| Unemployed                        | 1 217             | 1 597        | 2 703           | 1 405           | 6 922           |  |
| Total labour force                | 6 061             | 11 062       | 43 555          | 25 877          | 86 555          |  |
| Not in labour force<br>Not stated | 6 184<br>283      | 2 296<br>265 | 3 312<br>1 025  | 13 195<br>625   | 24 987<br>2 198 |  |
| Total                             | 12 528            | 13 623       | 47 892          | 39 697          | 113 740         |  |
| Females Labour force              |                   |              |                 |                 |                 |  |
| Employed CDEP(a)                  | 0                 | 0            | 0               | 0               | 0               |  |
| Employed Other(b)                 | 5 345             | 9 357        | 36 317          | 20 057          | 71 076          |  |
| Total                             | 5 345             | 9 357        | 36 317          | 20 057          | 71 076          |  |
| Unemployed                        | 1 057             | 1 035        | 2 027           | 767             | 4 886           |  |
| Total labour force                | 6 402             | 10 392       | 38 344          | 20 824          | 75 962          |  |
| Not in labour force<br>Not stated | 5 419<br>224      | 2 899<br>246 | 11 000<br>1 006 | 21 339<br>475   | 40 657<br>1 951 |  |
| Total                             | 12 045            | 13 537       | 50 350          | 42 638          | 118 570         |  |
| Persons Labour force              |                   |              |                 |                 |                 |  |
| Employed CDEP(a)                  | 0                 | 0            | 0               | 0               | 0               |  |
| Employed Other(b)                 | 10 189            | 18 822       | 77 169          | 44 529          | 150 709         |  |
| Total                             | 10 189            | 18 822       | 77 169          | 44 529          | 150 709         |  |
| Unemployed                        | 2 274             | 2 632        | 4 730           | 2 172           | 11 808          |  |
| Total labour force                | 12 463            | 21 454       | 81 899          | 46 701          | 162 517         |  |
| Not in labour force<br>Not stated | 11 603<br>507     | 5 195<br>511 | 14 312<br>2 031 | 34 534<br>1 100 | 65 644<br>4 149 |  |
| Total                             | 24 573            | 27 160       | 98 242          | 82 335          | 232 310         |  |

<sup>(</sup>a) CDEP data were first collected in the 1996 Census. As a specific question was not asked to determine CDEP employment, these data should be interpreted cautiously, as their reliability is variable.

<sup>(</sup>b) Includes all other employed persons.

# SECTOR OF EMPLOYMENT, PERSONS AGED 15 YEARS AND OVER

| Sector                         | Indigenous | Total   |
|--------------------------------|------------|---------|
|                                | %          | %       |
| Commonwealth Government        | 45.96      | 34.33   |
| State and Territory Government | 9.06       | 10.69   |
| Local government               | 0.66       | 0.31    |
| Private sector                 | 40.07      | 51.86   |
| CDEP(a)                        | 0.00       | 0.00    |
| Not stated                     | 4.26       | 2.81    |
| Total                          | 100.00     | 100.00  |
|                                | no.        | no.     |
| Total                          | 916        | 150 709 |

<sup>(</sup>a) CDEP data were first collected in the 1996 Census. As a specific question was not asked to determine CDEP employment, these data should be interpreted cautiously, as their reliability is variable.

Source: ABS, unpublished data, 1996 Census.

HOURS WORKED, INDIGENOUS PERSONS(a)(b)

|                   | Major Urban | Bounded Locality | Rural Balance | Total(c) |
|-------------------|-------------|------------------|---------------|----------|
| Hours worked      | no.         | no.              | no.           | no.      |
| Employed CDEP(d)  |             |                  |               |          |
| 0-34 hours(e)     | 0           | 0                | 0             | 0        |
| 35 hours or more  | 0           | 0                | 0             | 0        |
| Not stated        | 0           | 0                | 0             | 0        |
| Total             | 0           | 0                | 0             | 0        |
| Employed other(f) |             |                  |               |          |
| 0-34 hours(e)     | 240         | 0                | 0             | 240      |
| 35 hours or more  | 646         | 0                | 6             | 652      |
| Not stated        | 32          | 0                | 0             | 32       |
| Total             | 918         | 0                | 6             | 924      |
| Total             |             |                  |               |          |
| 0-34 hours(e)     | 240         | 0                | 0             | 240      |
| 35 hours or more  | 646         | 0                | 6             | 652      |
| Not stated        | 32          | 0                | 0             | 32       |
| Total             | 918         | 0                | 6             | 924      |

<sup>(</sup>a) Place of enumeration.

<sup>(</sup>b) Number of hours worked in all jobs during the week prior to census night.

<sup>(</sup>c) Includes Migratory.

<sup>(</sup>d) CDEP data were first collected in the 1996 Census. As a specific question was not asked to determine CDEP employment, these data should be interpreted cautiously, as their reliability is variable.

<sup>(</sup>e) '0' hours may include persons who were absent on holidays, on paid leave, on strike or temporarily stood down.

<sup>(</sup>f) Includes all other employed persons.

# HOURS WORKED, PERSONS AGED 15 YEARS AND OVER(a)(b)

|                  | 0–34 hours(c) | 35 hours or more | Not stated | Total  | Total   |
|------------------|---------------|------------------|------------|--------|---------|
| Section of State | %             | %                | %          | %      | no.     |
|                  |               | INDIGENOUS       |            |        |         |
| Major Urban      | 26.14         | 70.37            | 3.49       | 100.00 | 918     |
| Bounded Locality | 0.00          | 0.00             | 0.00       | 100.00 | 0       |
| Rural Balance    | 0.00          | 100.00           | 0.00       | 100.00 | 6       |
| Total(d)         | 25.97         | 70.56            | 3.46       | 100.00 | 924     |
|                  |               | TOTAL            |            |        |         |
| Major Urban      | 29.99         | 67.63            | 2.38       | 100.00 | 148 277 |
| Bounded Locality | 41.62         | 58.38            | 0.00       | 100.00 | 173     |
| Rural Balance    | 21.50         | 76.01            | 2.49       | 100.00 | 963     |
| Total(d)         | 29.95         | 67.67            | 2.38       | 100.00 | 149 413 |

<sup>(</sup>a) Place of enumeration.

Source: ABS, unpublished data, 1996 Census.

#### 4.5 INDUSTRY OF EMPLOYMENT, PERSONS AGED 15 YEARS AND OVER(a)

|                                       | Indigenous | Total   |
|---------------------------------------|------------|---------|
| Industry                              | no.        | no.     |
| Agriculture, forestry and fishing     | 3          | 543     |
| Mining                                | 0          | 98      |
| Manufacturing                         | 17         | 4 907   |
| Electricity, gas and water supply     | 3          | 397     |
| Construction                          | 37         | 7 024   |
| Wholesale trade                       | 19         | 3 806   |
| Retail Trade                          | 62         | 17 067  |
| Accommodation, cafes and restaurants  | 66         | 7 161   |
| Transport and storage                 | 15         | 4 606   |
| Communication services                | 14         | 2 367   |
| Finance and insurance                 | 10         | 3 883   |
| Property and business services        | 62         | 16 163  |
| Government administration and defence | 331        | 39 104  |
| Education                             | 47         | 13 311  |
| Health and community services         | 78         | 11 959  |
| Cultural and recreational services    | 49         | 4 959   |
| Personal and other services           | 45         | 6 418   |
| Non-classifiable economic units       | 3          | 700     |
| Not stated                            | 58         | 6 238   |
| Total                                 | 916        | 150 709 |

<sup>(</sup>a) Excludes 'Unemployed persons', 'Persons not in the labour force', 'Persons who did not state their labour force status' and 'Persons aged under 15

<sup>(</sup>b) Number of hours worked in all jobs during the week prior to census night.

<sup>(</sup>c) '0' hours may include persons who were absent on holidays, on paid leave, on strike or temporarily stood down.

<sup>(</sup>d) Includes Migratory.

# 4.6

# OCCUPATION, PERSONS AGED 15 YEARS AND OVER(a)

|                                                  | Indigenous | Total   |
|--------------------------------------------------|------------|---------|
| Occupation                                       | no.        | no.     |
| Managers and administrators                      | 87         | 17 782  |
| Professionals                                    | 146        | 38 248  |
| Technicians and associate professionals          | 126        | 18 498  |
| Tradespersons and related workers                | 90         | 12 515  |
| Advanced clerical and service workers            | 23         | 4 610   |
| Intermediate clerical, sales and service workers | 253        | 27 937  |
| Intermediate production and transport workers    | 38         | 5 982   |
| Elementary clerical, sales and service workers   | 63         | 12 929  |
| Labourers and related workers                    | 42         | 6 315   |
| Inadequately described                           | 28         | 2 636   |
| Not stated                                       | 20         | 3 257   |
| Total                                            | 916        | 150 709 |

<sup>(</sup>a) Excludes 'Unemployed persons', 'Persons not in the labour force', 'Persons who did not state their labour force status' and 'Persons aged under 15

# 4.7

### LABOUR FORCE STATUS, BY LEVEL OF QUALIFICATION—PERSONS AGED 15 YEARS AND OVER(a)

|                             |                   |               | Level of attainment<br>inadequately<br>described/ |                  |         |
|-----------------------------|-------------------|---------------|---------------------------------------------------|------------------|---------|
| Labour force status         | Degree/diploma(b) | Vocational(c) | not stated                                        | Not qualified(d) | Total   |
|                             |                   | INDIGENOUS    |                                                   |                  |         |
|                             | %                 | %             | %                                                 | %                | %       |
| In labour force<br>Employed |                   |               |                                                   |                  |         |
| CDEP(a)                     | 0.00              | 0.00          | 0.00                                              | 0.00             | 0.00    |
| Other                       | 86.64             | 68.49         | 42.24                                             | 45.54            | 53.47   |
| Total                       | 86.64             | 68.49         | 42.24                                             | 45.54            | 53.47   |
| Unemployed                  | 3.05              | 13.70         | 10.56                                             | 13.20            | 11.44   |
| Total labour force          | 89.69             | 82.19         | 52.80                                             | 58.74            | 64.92   |
| Not in labour force         | 10.31             | 17.81         | 37.27                                             | 40.73            | 33.80   |
| Not stated                  | 0.00              | 0.00          | 9.94                                              | 0.52             | 1.28    |
| Total                       | 100.00            | 100.00        | 100.00                                            | 100.00           | 100.00  |
|                             | no.               | no.           | no.                                               | no.              | no.     |
| Total                       | 262               | 146           | 161                                               | 1 144            | 1 713   |
|                             |                   | TOTAL         |                                                   |                  |         |
|                             | %                 | %             | %                                                 | %                | %       |
| In labour force<br>Employed |                   |               |                                                   |                  |         |
| CDEP(a)                     | 0.00              | 0.00          | 0.00                                              | 0.00             | 0.00    |
| Other                       | 80.94             | 75.83         | 43.15                                             | 57.30            | 64.88   |
| Total                       | 80.94             | 75.83         | 43.15                                             | 57.30            | 64.88   |
| Unemployed                  | 2.86              | 5.25          | 3.99                                              | 6.65             | 5.08    |
| Total labour force          | 83.80             | 81.08         | 47.13                                             | 63.95            | 69.96   |
| Not in labour force         | 16.11             | 18.70         | 37.89                                             | 35.74            | 28.26   |
| Not stated                  | 0.09              | 0.22          | 14.97                                             | 0.31             | 1.78    |
| Total                       | 100.00            | 100.00        | 100.00                                            | 100.00           | 100.00  |
|                             | no.               | no.           | no.                                               | no.              | no.     |
| Total                       | 69 505            | 25 022        | 24 524                                            | 113 252          | 232 303 |

<sup>(</sup>a) CDEP data were first collected in the 1996 Census. As a specific question was not asked to determine CDEP employment, these data should be interpreted cautiously, as their reliability is variable.

<sup>(</sup>b) Includes Higher degree, Postgraduate degree, Bachelor degree, Undergraduate diploma, Associate diploma.

<sup>(</sup>c) Includes skilled and basic qualification.

<sup>(</sup>d) Includes persons who have a qualification that is outside the scope of the Australian Bureau of Statistics Classification of Qualifications.

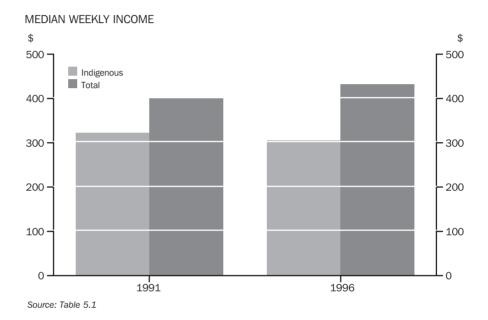
### **CHAPTER 5**

### **INCOME**

This chapter presents a statistical summary of the personal income characteristics of Aboriginal and Torres Strait Islander people in the Australian Capital Territory and provides a comparison with the income characteristics of the total population in the Territory.

PERSONAL MEDIAN WEEKLY INCOME

As at August 1996 the median weekly personal income of Indigenous people in the ACT was \$306. The same figure for the total population was \$432. Since the 1991 Census the median weekly income for the Indigenous population had decreased by \$16 whereas in the total population it increased by \$30.

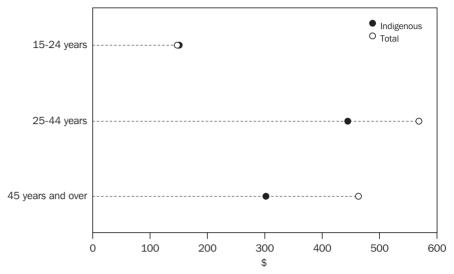


**AGE** 

In both the Indigenous and total populations, personal weekly median income varied significantly according to age, with peak earnings occurring in the 25–44 year age group. In the Indigenous population, persons of 'prime working age' (25–44 years) had the highest median weekly income of \$446. This was significantly more than the income of those in the 15–24 year age group (\$153) and those aged 45 years or more (\$304). It is important to note that the 15–24 year age group includes people still at school or undertaking further education in addition to recent school leavers.

The median income for Indigenous persons aged 25–44 years was 21.8% lower than that for the same group in the total population. For people over 45 years the figure was 34.5% lower. However, in the 15–24 year age group the median income of the Indigenous population (\$153) was 2.7% higher than that of the total population (\$149).

### MEDIAN WEEKLY INCOME BY AGE. INDIGENOUS AND TOTAL PERSONS



Source: Table 5.2.

LOCATION

Indigenous persons in Major Urban had a weekly median personal income of \$304 which was significantly higher than that recorded for Indigenous persons living in the Rural Balance (\$139). There were no Indigenous people living in the Bounded Locality of Hall.

The weekly median personal incomes for the total population were:

- \$429 in the Major Urban area,
- \$379 in the Bounded Locality; and
- \$430 in the Rural Balance.

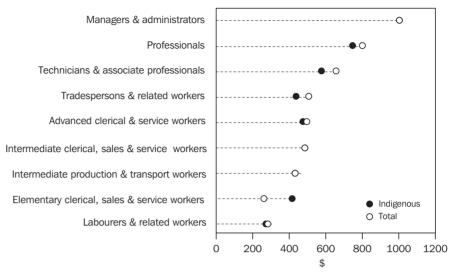
LABOUR FORCE STATUS

The personal median weekly personal income for employed Indigenous people in the ACT was \$543. This was 9.0% lower than the income of the total employed population. The median weekly incomes of the unemployed and those not in the labour force were \$107 and \$134 respectively for the Indigenous population of the ACT, compared to \$103 and \$143 recorded for the total population.

**OCCUPATION** 

Within the Indigenous population, the highest median personal weekly income was recorded for Managers and Administrators (\$1000) and the lowest for Labourers and related workers (\$290). These incomes were similar to those for the same occupations in the total population. Elementary clerical, sales and service was the only group for the Indigenous population which recorded a higher income level than the total population, \$403 compared to \$271.

#### MEDIAN WEEKLY INCOME BY OCCUPATION



Source: Table 5.5

**QUALIFICATIONS** 

In both populations, employed persons with degrees had higher personal incomes than those with vocational training or who were not qualified. The median weekly income of Indigenous persons with a degree was \$762 which was 7.6% lower than the median income of those in the total population holding a degree. For persons with vocational qualifications, the Indigenous median income (\$541) was 5.6% lower than that for the total population (\$573). Indigenous people without qualifications had a median weekly income (\$475), 2.6% higher than that recorded for the total population (\$463).

5.1 INDIVIDUAL WEEKLY INCOME, PERSONS AGED 15 YEARS AND OVER(a)

|                        |            | 1991    |            | 1996    |
|------------------------|------------|---------|------------|---------|
|                        | Indigenous | Total   | Indigenous | Total   |
|                        | no.        | no.     | no.        | no.     |
| Negative/nil income(b) | n.a.       | n.a.    | 126        | 15 182  |
| \$1-\$159              | 253        | 51 182  | 370        | 38 346  |
| \$160-\$299            | 178        | 29 127  | 313        | 33 437  |
| \$300-\$399            | 87         | 14 988  | 137        | 18 001  |
| \$400-\$599            | 190        | 42 398  | 301        | 38 944  |
| \$600-\$799            | 112        | 29 915  | 193        | 32 331  |
| \$800-\$999            | 51         | 16 532  | 96         | 19 407  |
| \$1 000 or more        | 23         | 14 150  | 98         | 26 923  |
| Not stated             | 68         | 14 618  | 80         | 9 732   |
| Total                  | 962        | 212 910 | 1 714      | 232 303 |
|                        | \$         | \$      | \$         | \$      |
| Median income(c)       | 322        | 402     | 306        | 432     |

<sup>(</sup>a) Gross income from all sources.

<sup>(</sup>b) 1991 classification did not allow for the separate identification of negative income or no income (see Explanatory Notes).

<sup>(</sup>c) Excludes 'Not stated'.

**5.2** INDIVIDUAL WEEKLY INCOME, BY AGE—PERSONS AGED 15 YEARS AND OVER(a)

|                                                                                         |        |        | Age group (years) |         |
|-----------------------------------------------------------------------------------------|--------|--------|-------------------|---------|
|                                                                                         | 15–24  | 25–44  | 45 and over       | Tota    |
|                                                                                         | INDIC  | ENOUS  |                   |         |
|                                                                                         | no.    | no.    | no.               | no      |
| Negative/nil income                                                                     | 89     | 26     | 11                | 126     |
| \$1–\$159                                                                               | 196    | 120    | 54                | 370     |
| \$160-\$299                                                                             | 110    | 149    | 54                | 313     |
| \$300-\$399                                                                             | 42     | 83     | 12                | 137     |
| \$400–\$599                                                                             | 85     | 180    | 36                | 302     |
| \$600-\$799                                                                             | 28     | 138    | 27                | 193     |
| \$800-\$999                                                                             | 4      | 73     | 19                | 96      |
| \$1 000 or more                                                                         | 0      | 71     | 25                | 96      |
| Not stated                                                                              | 39     | 33     | 8                 | 80      |
| Total                                                                                   | 593    | 873    | 246               | 1 714   |
|                                                                                         | \$     | \$     | \$                | 5       |
| Median income(b)                                                                        | 153    | 446    | 304               | 306     |
|                                                                                         | TO     | DTAL   |                   |         |
|                                                                                         | no.    | no.    | no.               | no      |
| Negative/nil income                                                                     | 8 884  | 3 098  | 3 200             | 15 182  |
| \$1–\$159                                                                               | 16 319 | 10 549 | 11 478            | 38 346  |
| \$160-\$299                                                                             | 8 241  | 10 836 | 14 360            | 33 43   |
| \$300-\$399                                                                             | 4 541  | 7 237  | 6 223             | 18 002  |
| \$400-\$599                                                                             | 7 151  | 18 555 | 13 238            | 38 944  |
| \$600-\$799                                                                             | 2 721  | 19 407 | 10 203            | 32 333  |
| \$800-\$999                                                                             | 372    | 11 562 | 7 472             | 19 400  |
| \$1 000 or more                                                                         | 187    | 13 936 | 12 798            | 26 923  |
| Not stated                                                                              | 3 309  | 3 062  | 3 361             | 9 732   |
| Total                                                                                   | 51 725 | 98 242 | 82 333            | 232 303 |
|                                                                                         | \$     | \$     | \$                | Ş       |
| Median income(b)                                                                        | 149    | 570    | 464               | 432     |
| <ul><li>(a) Gross income from all sources.</li><li>(b) Excludes 'Not stated'.</li></ul> |        |        |                   |         |

5.3 INDIVIDUAL WEEKLY INCOME, PERSONS AGED 15 YEARS AND OVER(a)(b)

|                                    | Major Urban | Bounded Locality | Rural Balance | Total(c |
|------------------------------------|-------------|------------------|---------------|---------|
|                                    | IN          | DIGENOUS         |               |         |
|                                    | no.         | no.              | no.           | nc      |
| Negative/nil income                | 125         | 0                | 5             | 130     |
| \$1–\$159                          | 368         | 0                | 4             | 37:     |
| \$160–\$299                        | 315         | 0                | 0             | 31      |
| \$300–\$399                        | 138         | 0                | 3             | 14      |
| \$400–\$599                        | 302         | 0                | 5             | 30      |
| \$600–\$799                        | 196         | 0                | 0             | 190     |
| \$800–\$999                        | 96          | 0                | 0             | 90      |
| \$1 000 or more                    | 88          | 0                | 0             | 88      |
| Not stated                         | 82          | 0                | 0             | 8:      |
| Total                              | 1 710       | 0                | 17            | 1 72    |
|                                    | \$          | \$               | \$            | ;       |
| Median income(d)                   | 304         | 0                | 139           | 300     |
|                                    |             | TOTAL            |               |         |
|                                    | no.         | no.              | no.           | no      |
| Negative/nil income                | 15 061      | 25               | 87            | 15 173  |
| \$1–\$159                          | 37 970      | 31               | 221           | 38 22   |
| \$160–\$299                        | 33 008      | 34               | 199           | 33 24   |
| \$300–\$399                        | 17 599      | 32               | 118           | 17 74   |
| \$400–\$599                        | 38 209      | 28               | 285           | 38 52:  |
| \$600–\$799                        | 31 560      | 35               | 224           | 31 819  |
| \$800-\$999                        | 18 917      | 22               | 110           | 19 04   |
| \$1 000 or more                    | 26 179      | 24               | 92            | 26 29   |
| Not stated                         | 9 547       | 3                | 92            | 9 64:   |
| Total                              | 228 050     | 234              | 1 428         | 229 71  |
|                                    | \$          | \$               | \$            | :       |
| Median income(d)                   | 429         | 379              | 430           | 43:     |
| (a) Place of enumeration.          |             |                  |               |         |
| (b) Gross income from all sources. |             |                  |               |         |
| (c) Includes Migratory.            |             |                  |               |         |
| (d) Excludes 'Not stated'.         |             |                  |               |         |

|                     |         |         | Employed |            |                       |                         |            |         |
|---------------------|---------|---------|----------|------------|-----------------------|-------------------------|------------|---------|
|                     | CDEP(b) | Other   | Total    | Unemployed | Total labour<br>force | Not in the labour force | Not stated | Total   |
|                     |         |         | IN       | IDIGENOUS  |                       |                         |            |         |
|                     | no.     | no.     | no.      | no.        | no.                   | no.                     | no.        | no.     |
| Negative/nil income | 0       | 6       | 6        | 18         | 24                    | 100                     | 3          | 127     |
| \$1-\$159           | 0       | 56      | 56       | 113        | 169                   | 199                     | 3          | 371     |
| \$160-\$299         | 0       | 99      | 99       | 49         | 148                   | 163                     | 3          | 314     |
| \$300-\$399         | 0       | 94      | 94       | 3          | 97                    | 40                      | 0          | 137     |
| \$400-\$599         | 0       | 274     | 274      | 5          | 279                   | 22                      | 0          | 301     |
| \$600-\$799         | 0       | 187     | 187      | 0          | 187                   | 6                       | 0          | 193     |
| \$800-\$999         | 0       | 91      | 91       | 0          | 91                    | 5                       | 0          | 96      |
| \$1 000 or more     | 0       | 97      | 97       | 0          | 97                    | 0                       | 0          | 97      |
| Not stated          | 0       | 12      | 12       | 8          | 20                    | 43                      | 17         | 80      |
| Total               | 0       | 916     | 916      | 196        | 1 112                 | 578                     | 26         | 1 714   |
|                     | \$      | \$      | \$       | \$         | \$                    | \$                      | \$         | \$      |
| Median income(c)    | 0       | 543     | 543      | 107        | 477                   | 134                     | 80         | 306     |
|                     |         |         |          | TOTAL      |                       |                         |            |         |
|                     | no.     | no.     | no.      | no.        | no.                   | no.                     | no.        | no.     |
| Negative/nil income | 0       | 733     | 733      | 2 101      | 2 834                 | 12 278                  | 71         | 15 183  |
| \$1-\$159           | 0       | 12 086  | 12 086   | 5 627      | 17 713                | 20 536                  | 98         | 38 347  |
| \$160-\$299         | 0       | 15 090  | 15 090   | 2 576      | 17 666                | 15 673                  | 99         | 33 438  |
| \$300-\$399         | 0       | 13 298  | 13 298   | 491        | 13 789                | 4 183                   | 29         | 18 001  |
| \$400-\$599         | 0       | 33 845  | 33 845   | 375        | 34 220                | 4 682                   | 43         | 38 945  |
| \$600-\$799         | 0       | 29 841  | 29 841   | 157        | 29 998                | 2 312                   | 19         | 32 329  |
| \$800-\$999         | 0       | 18 429  | 18 429   | 57         | 18 486                | 916                     | 5          | 19 407  |
| \$1 000 or more     | 0       | 25 935  | 25 935   | 68         | 26 003                | 907                     | 12         | 26 922  |
| Not stated          | 0       | 1 452   | 1 452    | 354        | 1 806                 | 4 156                   | 3 770      | 9 732   |
| Total               | 0       | 150 709 | 150 709  | 11 806     | 162 515               | 65 643                  | 4 146      | 232 303 |
|                     | \$      | \$      | \$       | \$         | \$                    | \$                      | \$         | \$      |
| Median income(c)    | 0       | 597     | 597      | 103        | 565                   | 143                     | 187        | 432     |

<sup>(</sup>a) Gross income from all sources.

<sup>(</sup>b) CDEP data were first collected in the 1996 Census. As a specific question was not asked to determine CDEP employment, these data should be interpreted cautiously, as their reliability is variable.

<sup>(</sup>c) Excludes 'Not stated'.

|                                                                                    | Managers and administrators | Professionals | Technicians and<br>associate<br>professionals | Tradespersons and related workers | Advanced clerical<br>and service<br>workers |
|------------------------------------------------------------------------------------|-----------------------------|---------------|-----------------------------------------------|-----------------------------------|---------------------------------------------|
|                                                                                    |                             | INDIGENOU     | IS                                            |                                   |                                             |
|                                                                                    | no.                         | no.           | no.                                           | no.                               | no.                                         |
| Negative/nil income                                                                | 0                           | 0             | 0                                             | 3                                 | 0                                           |
| \$1-\$159                                                                          | 0                           | 3             | 4                                             | 8                                 | 3                                           |
| \$160-\$299                                                                        | 3                           | 5             | 5                                             | 18                                | 0                                           |
| \$300-\$399                                                                        | 4                           | 5             | 9                                             | 10                                | 5                                           |
| \$400-\$599                                                                        | 7                           | 20            | 49                                            | 32                                | 10                                          |
| \$600-\$799                                                                        | 12                          | 55            | 31                                            | 14                                | 0                                           |
| \$800-\$999                                                                        | 14                          | 37            | 16                                            | 4                                 | 3                                           |
| \$1 000 or more                                                                    | 47                          | 22            | 12                                            | 3                                 | 3                                           |
| Not stated                                                                         | 0                           | 0             | 0                                             | 0                                 | 0                                           |
| Total                                                                              | 87                          | 147           | 126                                           | 92                                | 24                                          |
|                                                                                    | \$                          | \$            | \$                                            | \$                                | \$                                          |
| Median income(b)                                                                   | 1 000                       | 747           | 583                                           | 444                               | 480                                         |
|                                                                                    |                             | TOTAL         |                                               |                                   |                                             |
|                                                                                    | no.                         | no.           | no.                                           | no.                               | no.                                         |
| Negative/nil income                                                                | 69                          | 83            | 103                                           | 57                                | 27                                          |
| \$1-\$159                                                                          | 152                         | 1 000         | 594                                           | 539                               | 242                                         |
| \$160-\$299                                                                        | 696                         | 1 614         | 1 019                                         | 1 625                             | 523                                         |
| \$300-\$399                                                                        | 924                         | 1 465         | 1 214                                         | 1 569                             | 553                                         |
| \$400–\$599                                                                        | 1 733                       | 5 229         | 4 628                                         | 4 269                             | 1 846                                       |
| \$600–\$799                                                                        | 1 991                       | 9 565         | 5 149                                         | 2 840                             | 978                                         |
| \$800-\$999                                                                        | 2 314                       | 8 690         | 3 037                                         | 963                               | 199                                         |
| \$1 000 or more                                                                    | 9 799                       | 10 397        | 2 587                                         | 497                               | 204                                         |
| Not stated                                                                         | 104                         | 205           | 169                                           | 157                               | 42                                          |
| Total                                                                              | 17 782                      | 38 248        | 18 500                                        | 12 516                            | 4 614                                       |
|                                                                                    | \$                          | \$            | \$                                            | \$                                | \$                                          |
| Median income(b)                                                                   | 1 000                       | 801           | 662                                           | 511                               | 501                                         |
| <ul><li>(a) Gross income all sources.</li><li>(b) Excludes 'Not stated'.</li></ul> |                             |               |                                               |                                   | continued                                   |

|                                                        | Intermediate<br>clerical, sales<br>and service<br>workers | Intermediate<br>production and<br>transport workers | Elementary<br>clerical, sales<br>and service<br>workers | Labourers and related workers | Not stated/<br>Inadequately<br>described | Total   |
|--------------------------------------------------------|-----------------------------------------------------------|-----------------------------------------------------|---------------------------------------------------------|-------------------------------|------------------------------------------|---------|
|                                                        | Workers                                                   |                                                     | GENOUS                                                  | related workers               | described                                | TOLAI   |
|                                                        |                                                           | 11101                                               | GE. 1000                                                |                               |                                          |         |
|                                                        | no.                                                       | no.                                                 | no.                                                     | no.                           | no.                                      | no.     |
| Negative/nil income                                    | 3                                                         | 0                                                   | 0                                                       | 0                             | 3                                        | 9       |
| \$1-\$159                                              | 11                                                        | 6                                                   | 12                                                      | 5                             | 5                                        | 57      |
| \$160-\$299                                            | 35                                                        | 4                                                   | 10                                                      | 15                            | 3                                        | 98      |
| \$300-\$399                                            | 34                                                        | 4                                                   | 10                                                      | 9                             | 3                                        | 93      |
| \$400-\$599                                            | 95                                                        | 16                                                  | 26                                                      | 9                             | 10                                       | 274     |
| \$600-\$799                                            | 56                                                        | 4                                                   | 0                                                       | 0                             | 11                                       | 183     |
| \$800-\$999                                            | 11                                                        | 3                                                   | 3                                                       | 0                             | 3                                        | 94      |
| \$1 000 or more                                        | 8                                                         | 0                                                   | 3                                                       | 0                             | 3                                        | 101     |
| Not stated                                             | 3                                                         | 3                                                   | 0                                                       | 3                             | 7                                        | 16      |
| Total                                                  | 256                                                       | 40                                                  | 64                                                      | 41                            | 48                                       | 925     |
|                                                        | \$                                                        | \$                                                  | \$                                                      | \$                            | \$                                       | \$      |
| Median income(b)                                       | 491                                                       | 456                                                 | 403                                                     | 290                           | 529                                      | 543     |
|                                                        |                                                           | T                                                   | OTAL                                                    |                               |                                          |         |
|                                                        | no.                                                       | no.                                                 | no.                                                     | no.                           | no.                                      | no.     |
| Negative/nil income                                    | 80                                                        | 28                                                  | 84                                                      | 33                            | 173                                      | 737     |
| \$1-\$159                                              | 2 427                                                     | 730                                                 | 4 154                                                   | 1 581                         | 668                                      | 12 087  |
| \$160-\$299                                            | 4 024                                                     | 743                                                 | 2 708                                                   | 1 517                         | 618                                      | 15 087  |
| \$300-\$399                                            | 3 402                                                     | 823                                                 | 1 766                                                   | 1 066                         | 515                                      | 13 297  |
| \$400-\$599                                            | 8 598                                                     | 2 095                                               | 2 695                                                   | 1 508                         | 1 244                                    | 33 845  |
| \$600-\$799                                            | 5 994                                                     | 975                                                 | 869                                                     | 383                           | 1 093                                    | 29 837  |
| \$800-\$999                                            | 1 968                                                     | 326                                                 | 260                                                     | 98                            | 576                                      | 18 431  |
| \$1 000 or more                                        | 1 218                                                     | 189                                                 | 252                                                     | 53                            | 737                                      | 25 933  |
| Not stated                                             | 227                                                       | 74                                                  | 143                                                     | 72                            | 263                                      | 1 456   |
| Total                                                  | 27 938                                                    | 5 983                                               | 12 931                                                  | 6 311                         | 5 887                                    | 150 710 |
|                                                        | \$                                                        | \$                                                  | \$                                                      | \$                            | \$                                       | \$      |
| Median income(b)                                       | 491                                                       | 460                                                 | 271                                                     | 298                           | 534                                      | 596     |
| (a) Gross income all source (b) Excludes 'Not stated'. | es.                                                       |                                                     |                                                         |                               |                                          |         |

<sup>(</sup>b) Excludes 'Not stated'.

|                     | Degree/diploma | Vocational | Not qualified | Inadequately described/not stated(b) | Total   |
|---------------------|----------------|------------|---------------|--------------------------------------|---------|
|                     |                | INDIGENOUS | ;             |                                      |         |
|                     | no.            | no.        | no.           | no.                                  | no.     |
| Negative/nil income | 0              | 0          | 4             | 0                                    | 4       |
| \$1-\$159           | 5              | 3          | 44            | 3                                    | 55      |
| \$169-\$299         | 8              | 6          | 78            | 6                                    | 98      |
| \$300–\$399         | 6              | 11         | 69            | 7                                    | 93      |
| \$400-\$599         | 46             | 41         | 164           | 22                                   | 273     |
| \$600-\$799         | 59             | 25         | 95            | 8                                    | 187     |
| \$800-\$999         | 44             | 6          | 31            | 10                                   | 91      |
| \$1 000 or more     | 58             | 6          | 29            | 4                                    | 97      |
| Not stated          | 0              | 3          | 7             | 3                                    | 13      |
| Total               | 226            | 101        | 521           | 63                                   | 911     |
|                     | \$             | \$         | \$            | \$                                   | \$      |
| Median income(c)    | 762            | 541        | 475           | 527                                  | 545     |
|                     |                | TOTAL      |               |                                      |         |
|                     | no.            | no.        | no.           | no.                                  | no.     |
| Negative/nil income | 173            | 99         | 359           | 98                                   | 729     |
| \$1–\$159           | 1 375          | 644        | 9 039         | 1 029                                | 12 087  |
| \$169–\$299         | 2 840          | 1 548      | 9 595         | 1 107                                | 15 090  |
| \$300–\$399         | 2 377          | 1 884      | 7 878         | 1 160                                | 13 299  |
| \$400–\$599         | 8 266          | 5 995      | 16 634        | 2 948                                | 33 843  |
| \$600–\$799         | 11 621         | 4 932      | 11 286        | 2 001                                | 29 840  |
| \$800-\$999         | 10 685         | 2 108      | 4 720         | 915                                  | 18 428  |
| \$1 000 or more     | 18 603         | 1 590      | 4 695         | 1 049                                | 25 937  |
| Not stated          | 320            | 176        | 687           | 271                                  | 1 454   |
| Total               | 56 260         | 18 976     | 64 893        | 10 578                               | 150 709 |
|                     | \$             | \$         | \$            | \$                                   | \$      |
| Median income(c)    | 825            | 573        | 463           | 519                                  | 597     |

<sup>(</sup>a) Gross income from all sources.

<sup>(</sup>b) Includes persons with a qualification outside the scope of the Australian Bureau of Statistics Classification of Qualifications.

<sup>(</sup>c) Excludes 'Not stated'.

### **CHAPTER 6**

### **EDUCATION**

This chapter presents a statistical summary of the educational qualifications of the Aboriginal and Torres Strait Islander people compared to the total population in the Australian Capital Territory.

ATTENDANCE AT AN EDUCATIONAL INSTITUTION

At the time of the 1996 Census 40.8% of the Indigenous population were attending an educational institution, compared to 31.5% of the total population. Over the period between the 1986 and 1996 Censuses, the proportion of the Indigenous population attending an educational institution increased from 35.7% to 40.8%, while that of the total population remained relatively stable at around 32%.

The proportion of the Indigenous population attending a tertiary institution increased over the same ten year period with 5.7% attending a tertiary institution in 1986, increasing to 8.5% in 1996.

AGE LEFT SCHOOL

Between the 1986 and the 1996 Censuses, changes in the age at which people left school were similar for both populations. Decreases were recorded in the percentage of students leaving at ages 14 and under, and 15 and 16 years of age and increases were recorded in the percentage of students leaving at ages 17, 18 and 19 years or more.

In 1996, 9.6% of the Indigenous population had left school at 14 years or under compared to 13.5% in 1986. A similar decline was evident for the total population (6.8% in 1996 compared to 9.3% in 1986).

In 1996, 39.3% of the Indigenous population had left school at 15 or 16 years of age, down from the 49.0% recorded in 1986. In comparison 29.4% of the total population had left school at 15 or 16 years, a decrease from 36.3% recorded in 1986. The proportion of Indigenous people leaving school at 17 years or over increased from 26.1% in 1986 to 37.3% in 1996. This change was consistent with the general trend in the total population for the same period (an increase from 43.8% to 53.0%), although it represents a higher rate of change for the Indigenous population.

LEVEL OF ATTAINMENT

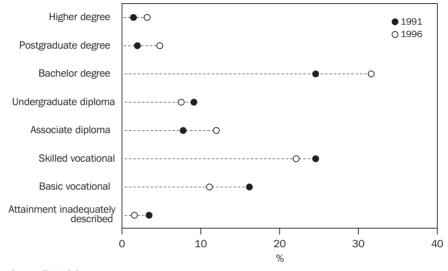
Results from the 1996 Census indicated that a significantly lower proportion of the Indigenous population had post secondary school qualifications (26.9%) compared to the total population (45.9%). This was despite an increase in the proportion of Indigenous persons with post secondary school qualifications (22.8% in 1991 and 26.9% in 1996).

As at August 1996, 5.7% of the Indigenous population had Skilled vocational qualifications and 2.9% had Basic vocational qualifications. Similar proportions were recorded for the total population (6.9% and 3.8% respectively).

LEVEL OF ATTAINMENT continued

Between 1991 and 1996, increases were recorded in the proportion of Indigenous people with Bachelor degrees (5.4% to 8.2%) and Associate diplomas (1.7% to 3.1%). These compare to increases in the total population from 12.9% to 15.6% (Bachelor degree) and from 1.8% to 3.5% (Associate diploma) over the same period.

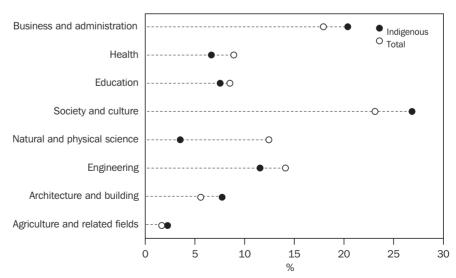
LEVEL OF ATTAINMENT, INDIGENOUS PERSONS 15 YEARS AND OVER



Source: Table 6.3

FIELD OF ATTAINMENT

Of the 462 Indigenous people with post secondary school qualifications, most were achieved in the fields of Society and culture (26.2%) or Business and administration (19.9%). Likewise, the major fields of attainment for the total population were Society and culture (22.5%) and Business and administration (17.5%).



Source: Table 6.4.

# **6.1** EDUCATIONAL INSTITUTION ATTENDED

|                                   | 1986       | 1991    | 1996    |
|-----------------------------------|------------|---------|---------|
| Educational institution           | no.        | no.     | no.     |
|                                   | INDIGENOUS |         |         |
| Preschool(a)                      | 27         | 44      | 71      |
| Infants/primary(a)                | 185        | 269     | 493     |
| Secondary(a)                      | 98         | 152     | 262     |
| Technical or Further Education(a) | 30         | 44      | 82      |
| University or other tertiary(a)   | 30         | 87      | 159     |
| Other(a)                          | 0          | 15      | 18      |
| Institution not stated(b)         | 7          | 41      | 76      |
| Not attending                     | 627        | 906     | 1 616   |
| Attendance not stated(c)          | 52         | 25      | 67      |
| Total                             | 1 056      | 1 583   | 2 844   |
|                                   | TOTAL      |         |         |
| Preschool(a)                      | 4 972      | 4 600   | 4 431   |
| Infants/primary(a)                | 29 782     | 29 524  | 30 294  |
| Secondary(a)                      | 24 634     | 24 697  | 24 740  |
| Technical or Further Education(a) | 8 166      | 9 156   | 9 120   |
| University or other tertiary(a)   | 12 480     | 19 045  | 21 574  |
| Other(a)                          | 1 708      | 2 387   | 1 976   |
| Institution not stated(b)         | 2 906      | 3 558   | 2 045   |
| Not attending                     | 157 827    | 180 359 | 196 517 |
| Attendance not stated(c)          | 7 716      | 6 827   | 8 339   |
| Total                             | 250 191    | 280 153 | 299 036 |

<sup>(</sup>a) Includes persons whose full-time student status is not stated but institution is stated.

<sup>(</sup>b) Full-time/part-time student stated but institution not stated.

<sup>(</sup>c) Full-time/part-time student and institution not stated.

6.2 AGE LEFT SCHOOL(a)

| Age left school       | 1986       | 1991    | 1996    |
|-----------------------|------------|---------|---------|
|                       | INDIGENOUS |         |         |
|                       | %          | %       | %       |
| Still at school       | 5.29       | 8.84    | 7.70    |
| Never attended school | 0.62       | 1.25    | 0.47    |
| 14 years and under    | 13.53      | 8.84    | 9.57    |
| 15 years              | 26.59      | 20.48   | 18.73   |
| 16 years              | 22.40      | 22.66   | 20.54   |
| 17 years              | 13.53      | 17.36   | 20.01   |
| 18 years              | 10.73      | 11.85   | 13.65   |
| 19 years and over     | 1.87       | 3.53    | 3.68    |
| Not stated            | 5.44       | 5.20    | 5.66    |
| Total                 | 100.00     | 100.00  | 100.00  |
|                       | no.        | no.     | no.     |
| Total                 | 643        | 962     | 1 714   |
|                       | TOTAL      |         |         |
|                       | %          | %       | %       |
| Still at school       | 6.56       | 6.49    | 5.78    |
| Never attended school | 0.62       | 0.48    | 0.32    |
| 14 years and under    | 9.33       | 6.87    | 6.77    |
| 15 years              | 16.50      | 13.69   | 12.65   |
| 16 years              | 19.76      | 17.53   | 16.76   |
| 17 years              | 22.12      | 22.55   | 24.83   |
| 18 years              | 17.81      | 19.32   | 23.12   |
| 19 years and over     | 3.89       | 7.74    | 5.03    |
| Not stated            | 3.42       | 5.33    | 4.73    |
| Total                 | 100.00     | 100.00  | 100.00  |
|                       | no.        | no.     | no.     |
| Total                 | 184 597    | 212 910 | 232 303 |

<sup>(</sup>a) In 1986 and 1991 Censuses the question asked was 'How old was the person when he or she left school?'. In 1996 this was changed to 'How old was the person when he or she left primary or secondary school?'.

**6.3** LEVEL OF EDUCATIONAL ATTAINMENT(a)

|                                            |            | 1991    |            | 1996    |
|--------------------------------------------|------------|---------|------------|---------|
| Level of qualification                     | Indigenous | Total   | Indigenous | Total   |
|                                            | %          | %       | %          | %       |
| Has qualification                          |            |         |            |         |
| Higher degrees                             | 0.31       | 3.26    | 0.82       | 4.10    |
| Postgraduate diploma                       | 0.42       | 2.02    | 1.23       | 2.92    |
| Bachelor degree                            | 5.40       | 12.96   | 8.23       | 15.61   |
| Undergraduate diploma                      | 1.97       | 4.34    | 1.93       | 3.75    |
| Associate diploma                          | 1.66       | 1.79    | 3.09       | 3.54    |
| Skilled vocational qualification           | 5.40       | 7.60    | 5.72       | 6.94    |
| Basic vocational qualification             | 3.53       | 4.35    | 2.86       | 3.83    |
| Level of attainment inadequately described | 0.73       | 0.62    | 0.35       | 0.71    |
| Level of attainment not stated             | 3.43       | 5.48    | 2.74       | 4.49    |
| Total                                      | 22.85      | 42.42   | 26.95      | 45.88   |
| Not qualified(b)                           | 72.17      | 52.79   | 66.74      | 48.75   |
| Not stated                                 | 4.98       | 4.79    | 6.30       | 5.37    |
| Total                                      | 100.00     | 100.00  | 100.00     | 100.00  |
|                                            | no.        | no.     | no.        | no.     |
| Total                                      | 963        | 212 908 | 1 714      | 232 303 |

<sup>(</sup>a) Post-school educational qualification.

Source: ABS, unpublished data, 1996 Census.

6.4 FIELD OF ATTAINMENT, PERSONS WITH A QUALIFICATION(a)

|                                            |            | 1991   |            | 1996    |
|--------------------------------------------|------------|--------|------------|---------|
| Field of attainment                        | Indigenous | Total  | Indigenous | Total   |
|                                            | %          | %      | %          | %       |
| Business and administration                | 16.89      | 15.93  | 19.91      | 17.51   |
| Health                                     | 5.02       | 9.69   | 6.49       | 8.71    |
| Education                                  | 5.02       | 8.68   | 7.36       | 8.32    |
| Society and culture                        | 27.40      | 21.91  | 26.19      | 22.53   |
| Natural and physical sciences              | 6.39       | 11.68  | 3.46       | 12.18   |
| Engineering                                | 14.16      | 15.47  | 11.26      | 13.77   |
| Architecture and building                  | 9.13       | 6.25   | 7.58       | 5.49    |
| Agriculture and related fields             | 2.28       | 1.60   | 2.16       | 1.61    |
| Miscellaneous fields                       | 8.68       | 4.32   | 6.93       | 4.06    |
| Field of study inadequately described      | 2.28       | 1.96   | 3.90       | 2.17    |
| Field of study not stated                  | 2.74       | 2.50   | 4.76       | 3.63    |
| Total                                      | 100.00     | 100.00 | 100.00     | 100.00  |
|                                            | no.        | no.    | no.        | no.     |
| Total                                      | 219        | 90 324 | 462        | 106 587 |
| (a) Post-school educational qualification. |            |        |            |         |

<sup>(</sup>b) Includes persons with a qualification outside the scope of Australian Bureau of Statistics Classification of Qualifications.

#### 6.5 WHETHER HAS QUALIFICATION(a)

|                      | Major Urban | Bounded Locality | Rural Balance | Total(b) |
|----------------------|-------------|------------------|---------------|----------|
|                      | IN          | DIGENOUS         |               |          |
|                      | %           | %                | %             | %        |
| Has qualification(c) | 26.67       | 0.00             | 23.81         | 26.63    |
| No qualification(d)  | 67.25       | 0.00             | 61.90         | 67.19    |
| Not stated(e)        | 6.08        | 0.00             | 14.29         | 6.18     |
| Total                | 100.00      | 100.00           | 100.00        | 100.00   |
|                      | no.         | no.              | no.           | no.      |
| Total                | 1 710       | 0                | 21            | 1 731    |
|                      |             | TOTAL            |               |          |
|                      | %           | %                | %             | %        |
| Has qualification(c) | 45.68       | 50.85            | 41.03         | 45.66    |
| No qualification(d)  | 48.95       | 45.73            | 51.43         | 48.96    |
| Not stated(e)        | 5.37        | 3.42             | 7.54          | 5.39     |
| Total                | 100.00      | 100.00           | 100.00        | 100.00   |
|                      | no.         | no.              | no.           | no.      |
| Total                | 228 050     | 234              | 1 433         | 229 717  |

<sup>(</sup>a) Place of enumeration.

<sup>(</sup>b) Includes Migratory.

<sup>(</sup>c) Includes persons who were recorded as having at least one level of qualification, field of qualification or year of qualification.

<sup>(</sup>d) Includes persons with a qualification outside the scope of the Australian Bureau of Statistics Classification of Qualifications.

<sup>(</sup>e) Includes persons who did not state whether they had a qualification and did not state a level of qualification, field of qualification or year of qualification.

#### **CHAPTER 7** RELIGION AND LANGUAGE

This chapter presents a statistical summary of both the religious denominations reported by Indigenous people in the ACT and the languages they spoke at home, and compares these figures with those for the total population.

**RELIGION** 

Around 67% of the Indigenous population of the ACT reported a religious denomination, compared with 71% of the total population. In general, the reporting of religious denomination increased with age in both the Indigenous and total populations.

Christianity was the largest single religious grouping in the Indigenous population with 1,849 persons, or 65.0% reporting it as their religion. In the total population, 67.0% said they were Christians.

In the Indigenous population, 67.7% of those people aged 15-24 years reported Christianity as their religious denomination compared to 75.4% of those aged 45 and over. A similar pattern occurred in the total population with 64.7% in the 15-24 age group and 74.3% of those aged over 45 reporting Christianity as their religious denomination.

Western Catholics (28.0%) and Anglicans (23.8%) were the largest Christian denominations, and, in addition to members of the Uniting and Presbyterian Churches, accounted for 56.8% of the Indigenous population.

Only 14 people, or 0.5% of the Indigenous population of the ACT reported practising Australian Aboriginal Traditional Religions.

The Indigenous population was more likely not to follow any religious denomination than the total population with 23.9% of the Indigenous population stating that they had no religion, compared to 20.5% of the total population.

English was spoken at home by 92.8% of the Indigenous population and 84.1% of the total population. Other languages were spoken by 2.4% of the Indigenous population; but in the total population this figure was more than five times as high at 13.7%. In the Major Urban area, 4.7% of Indigenous persons spoke a language at home which was not English. The comparable figure was 13.8% for the total population.

Only 2.3% of the Indigenous population reported speaking an Australian Indigenous language at home.

LANGUAGE

7.1 RELIGION, BY AGE

|                                             |        |        | Α      | ge group (years) |         |
|---------------------------------------------|--------|--------|--------|------------------|---------|
| Religion                                    | 0–14   | 15–24  | 25–44  | 45 and over      | Total   |
|                                             | INDIGE | ENOUS  |        |                  |         |
|                                             | %      | %      | %      | %                | %       |
| Australian Aboriginal traditional religions | 0.00   | 0.67   | 0.92   | 0.00             | 0.42    |
| Christianity                                | 60.28  | 67.39  | 66.90  | 74.49            | 65.04   |
| Other religions                             | 1.42   | 0.84   | 1.37   | 2.83             | 1.41    |
| No religion(a)                              | 28.37  | 22.69  | 20.39  | 15.79            | 23.64   |
| Not stated(b)                               | 9.93   | 8.40   | 10.42  | 6.88             | 9.50    |
| Total                                       | 100.00 | 100.00 | 100.00 | 100.00           | 100.00  |
|                                             | no.    | no.    | no.    | no.              | no.     |
| Total                                       | 1 128  | 595    | 873    | 247              | 2 843   |
|                                             | TO     | TAL    |        |                  |         |
|                                             | %      | %      | %      | %                | %       |
| Australian Aboriginal traditional religions | 0.00   | 0.01   | 0.01   | 0.00             | 0.00    |
| Christianity                                | 64.42  | 64.43  | 64.34  | 74.22            | 67.09   |
| Other religions                             | 3.25   | 3.40   | 4.04   | 2.71             | 3.39    |
| No religion(a)                              | 21.58  | 23.18  | 22.43  | 14.11            | 20.08   |
| Not stated(b)                               | 10.75  | 8.99   | 9.19   | 8.96             | 9.44    |
| Total                                       | 100.00 | 100.00 | 100.00 | 100.00           | 100.00  |
|                                             | no.    | no.    | no.    | no.              | no.     |
| Total                                       | 66 730 | 51 729 | 98 242 | 82 331           | 299 036 |

<sup>(</sup>a) Comprises 'Agnosticism', 'Atheism', 'Humanism' and 'Rationalism'.

<sup>(</sup>b) Includes 'Religious belief, n.f.d.' and 'Inadequately described'.

# 7.2

# RELIGION, BY SECTION OF STATE(a)

|                                             | Major Urban | Bounded Locality | Rural Balance | Total(b) |
|---------------------------------------------|-------------|------------------|---------------|----------|
|                                             | INDIGENOUS  | 6                |               |          |
|                                             | %           | %                | %             | %        |
| Australian Aboriginal traditional religions | 0.42        | 0.00             | 0.00          | 0.42     |
| Christianity                                | 65.15       | 0.00             | 55.17         | 65.05    |
| Other religions                             | 1.40        | 0.00             | 0.00          | 1.39     |
| No religion(c)                              | 23.58       | 0.00             | 34.48         | 23.69    |
| Not stated(d)                               | 9.45        | 0.00             | 10.34         | 9.46     |
| Total _                                     | 100.00      | 100.00           | 100.00        | 100.00   |
|                                             | no.         | no.              | no.           | no.      |
| Total                                       | 2 858       | 0                | 29            | 2 887    |
|                                             | TOTAL       |                  |               |          |
|                                             | %           | %                | %             | %        |
| Australian Aboriginal traditional religions | 0.00        | 0.00             | 0.00          | 0.00     |
| Christianity                                | 67.32       | 70.03            | 64.14         | 67.30    |
| Other religions                             | 3.43        | 1.26             | 1.35          | 3.41     |
| No religion(c)                              | 20.09       | 22.08            | 22.46         | 20.11    |
| Not stated(d)                               | 9.16        | 6.62             | 12.06         | 9.17     |
| Total                                       | 100.00      | 100.00           | 100.00        | 100.00   |
|                                             | no.         | no.              | no.           | no.      |
| Total                                       | 294 078     | 317              | 1 857         | 296 252  |

<sup>(</sup>a) Place of enumeration.

<sup>(</sup>b) Includes Migratory.

<sup>(</sup>c) Comprises 'Agnosticism', 'Atheism', 'Humanism' and 'Rationalism'.

<sup>(</sup>d) Includes 'Religious belief, n.f.d.' and 'Inadequately described'.

| Western Catholic(a)         28.00           No Religion(b)         23.90           Anglican         23.80           Vot stated         9.21           Jiniting Church         2.80           Presbyterian         2.11           Saptist         1.76           Christian, n.f.d.         1.56           Salvation Army         0.8           Behovah's Witnesses         0.77           Buddhism         0.72           Assemblies of God         0.66           Church of Jesus Christ of Latter Day Saints (Mormons)         0.6           Lutheran         0.6           Aborignal Evangelical Missions         0.51           Perentecostal, n.f.d.         0.5           Australian Aborignal traditional religions         0.50           Seventh-day Adventist         0.3           slam         0.21           nadequately Described         0.22           Total         2.79           Total         2.79           Vestern Catholic(a)         30.61           No Religion(b)         20.4           No Religion(b)         20.4           No Religion(b)         20.4           No Religion(b)         20.4 <tr< th=""><th>INDIGENOUS</th><th></th></tr<>                                                                                                                                                                                                                                                                                                                                                                                                                                                                                                                                                                                                                                                                                                                                                                                                                                                                                                                                                        | INDIGENOUS                                            |         |
|--------------------------------------------------------------------------------------------------------------------------------------------------------------------------------------------------------------------------------------------------------------------------------------------------------------------------------------------------------------------------------------------------------------------------------------------------------------------------------------------------------------------------------------------------------------------------------------------------------------------------------------------------------------------------------------------------------------------------------------------------------------------------------------------------------------------------------------------------------------------------------------------------------------------------------------------------------------------------------------------------------------------------------------------------------------------------------------------------------------------------------------------------------------------------------------------------------------------------------------------------------------------------------------------------------------------------------------------------------------------------------------------------------------------------------------------------------------------------------------------------------------------------------------------------------------------------------------------------------------------------------------------------------------------------------------------------------------------------------------------------------------------------------------------------------------------------------------------------------------------------------------------------------------------------------------------------------------------------------------------------------------------------------------------------------------------------------------------------------------------------------|-------------------------------------------------------|---------|
| No Religion(b) 23.96 Inglican 23.86 Inglican 23.86 Inglican 23.86 Vot stated 9.24 Jintting Church 2.86 Jintting Church 2.86 Japitst 1.77 Japitst 1.77 Japitst 1.77 Japitst 1.77 Japitst 1.77 Japitst 1.77 Johnstian, n.f.d. 1.55 Salvation Army 0.86 Johnstran Missions 0.77 Johnstian Evangelical Missions 0.66 Johnstran 1.66 Johnstran 1.67 J |                                                       | %       |
| No Religion(b) 23.96 Inglican 23.86 Inglican 23.86 Inglican 23.86 Vot stated 9.24 Jintting Church 2.86 Jintting Church 2.86 Japitst 1.77 Japitst 1.77 Japitst 1.77 Japitst 1.77 Japitst 1.77 Japitst 1.77 Johnstian, n.f.d. 1.55 Salvation Army 0.86 Johnstran Missions 0.77 Johnstian Evangelical Missions 0.66 Johnstran 1.66 Johnstran 1.67 J | Western Catholic(a)                                   | 28.02   |
| Anglican Ang |                                                       |         |
| Not stated 9.28                                                                                                                                                                                                                                                                                                                                                                                                                                                                                                                                                                                                                                                                                                                                                                                                                                                                                                                                                                                                                                                                                                                                                                                                                                                                                                                                                                                                                                                                                                                                                                                                                                                                                                                                                                                                                                                                                                                                                                                                                                                                                                                | _                                                     |         |
| Uniting Church   2.85     Presbyterian   2.15     Salvation Army   0.86     Elehovah's Witnesses   0.77     Salvation Army   0.86     Elehovah's Witnesses   0.77     Sasemblies of God   0.66     Church of Jesus Christ of Latter Day Saints (Mormons)   0.66     Church of Jesus Christ of Latter Day Saints (Mormons)   0.66     Church of Jesus Christ of Latter Day Saints (Mormons)   0.66     Church of Jesus Christ of Latter Day Saints (Mormons)   0.66     Church of Jesus Christ of Latter Day Saints (Mormons)   0.66     Church of Jesus Christ of Latter Day Saints (Mormons)   0.61     Church of Jesus Christ of Latter Day Saints (Mormons)   0.61     Church Jesus Christ of Latter Day Saints (Mormons)   0.61     Church Jesus Christ of Latter Day Saints (Mormons)   0.61     Church Jesus Christ of Latter Day Saints (Mormons)   0.61     Church Jesus Christ of Latter Day Saints (Mormons)   0.62     Church of Jesus Christ of Latter Day Saints (Mormons)   0.62     Church of Jesus Christ of Latter Day Saints (Mormons)   0.62     Church of Jesus Christ of Latter Day Saints (Mormons)   0.62     Church of Jesus Christ of Latter Day Saints (Mormons)   0.62     Church of Jesus Christ of Latter Day Saints (Mormons)   0.62     Church of Jesus Christ of Latter Day Saints (Mormons)   0.62     Church of Jesus Christ of Latter Day Saints (Mormons)   0.62     Church of Jesus Christ of Latter Day Saints (Mormons)   0.62     Church of Jesus Christ of Latter Day Saints (Mormons)   0.62     Church of Jesus Christ (Conference)   0.62     Church of Jesus Christ (Conference)   0.62     Church of Jesus Christ (Conference)   0.62     Church of Jesus Christ of Latter Day Saints (Mormons)   0.62     Church of Jesus Christ (Conference)   0.62     Church of Jesus Christ of Latter Day Saints (Mormons)   0.62     Church of Jesus Christ of Latter Day Saints (Mormons)   0.62     Church of Jesus Christ of Latter Day    | _                                                     |         |
| Peresbyterian   2.12     Saptist   1.76     Anistian   n.f.d.   1.55     Salvation Army   0.86     Salvation Army   0.86     Salvation Army   0.86     Salvation Army   0.87     Salvation Army   0.66     Salvation Army   0.66     Salvation Army   0.67     Salvation Army   0.67   |                                                       |         |
| Saptist                                                                                                                                                                                                                                                                                                                                                                                                                                                                                                                                                                                                                                                                                                                                                                                                                                                                                                                                                                                                                                                                                                                                                                                                                                                                                                                                                                                                                                                                                                                                                                                                                                                                                                                                                                                                                                                                                                                                                                                                                                                                                                                        | 5                                                     |         |
| Christian, n.f.d.   1.56                                                                                                                                                                                                                                                                                                                                                                                                                                                                                                                                                                                                                                                                                                                                                                                                                                                                                                                                                                                                                                                                                                                                                                                                                                                                                                                                                                                                                                                                                                                                                                                                                                                                                                                                                                                                                                                                                                                                                                                                                                                                                                       |                                                       |         |
| Salvation Army                                                                                                                                                                                                                                                                                                                                                                                                                                                                                                                                                                                                                                                                                                                                                                                                                                                                                                                                                                                                                                                                                                                                                                                                                                                                                                                                                                                                                                                                                                                                                                                                                                                                                                                                                                                                                                                                                                                                                                                                                                                                                                                 |                                                       | 1.58    |
| International State   1.75                                                                                                                                                                                                                                                                                                                                                                                                                                                                                                                                                                                                                                                                                                                                                                                                                                                                                                                                                                                                                                                                                                                                                                                                                                                                                                                                                                                                                                                                                                                                                                                                                                                                                                                                                                                                                                                                                                                                                                                                                                                                                                     | ·                                                     |         |
| Suddhism   0.72                                                                                                                                                                                                                                                                                                                                                                                                                                                                                                                                                                                                                                                                                                                                                                                                                                                                                                                                                                                                                                                                                                                                                                                                                                                                                                                                                                                                                                                                                                                                                                                                                                                                                                                                                                                                                                                                                                                                                                                                                                                                                                                |                                                       | 0.75    |
| Assemblies of God Church of Jesus Christ of Latter Day Saints (Mormons) Lutheran Aborginal Evangelical Missions Pentecostal, n.f.d. Abstralian Aborginal traditional religions Seventh-day Adventist Slam Anadequately Described  TOTAL  Western Catholic(a) No Religion(b) Anglican Not Stated Juliting Church Presbyterian Lutheran Saparist Sarek Orthodox Suddhism Christian, n.f.d. Slam Solidisin, n.f.d. Serbian Orthodox Suddhism Christian, n.f.d. Serbian Orthodox Serb |                                                       | 0.72    |
| Lutheran 0.60   Aborginal Evangelical Missions 0.55   Perentecostal, n.f.d. 0.56   Australian Aborginal traditional religions 0.55   Seventh-day Adventist 0.33   Seventh-day Adventist 0.33   Seventh-day Adventist 0.32   Inadequately Described 0.25    TOTAL 0.25    Western Catholic(a) 0.26   Anglican 0.20   Nor Religion(b) 0.20   Anglican 0.20   Anglican 0.20   Anglican 0.20   Solution Army 0.33   Seventh-day Adventist 0.35   Seventh-day Adventh-day Adventh-day Adventh-day Adventh-day Adventh-day Adventh- | Assemblies of God                                     | 0.68    |
| Aborginal Evangelical Missions   0.5                                                                                                                                                                                                                                                                                                                                                                                                                                                                                                                                                                                                                                                                                                                                                                                                                                                                                                                                                                                                                                                                                                                                                                                                                                                                                                                                                                                                                                                                                                                                                                                                                                                                                                                                                                                                                                                                                                                                                                                                                                                                                           | Church of Jesus Christ of Latter Day Saints (Mormons) | 0.64    |
| Pentecostal, n.f.d. Australian Aboriginal traditional religions  Seventh-day Adventist Salam                                                                                                                                                                                                                                                                                                                                                                                                                                                                                                                                                                                                                                                                                                                                                                                                                                                                                                                                                                                                                                                                                                                                                                                                                                                                                                                                                                                                                                                                                                                                                                                                                                                                                                                                                                                                                                                                                                                                                                                                                                   | Lutheran                                              | 0.61    |
| Pentecostal, n.f.d. Australian Aboriginal traditional religions Seventh-day Adventist Salam O.22 Inadequately Described Official  Postal  TOTAL  Western Catholic(a) No Religion(b) Anglican Not stated Juiting Church Perebyterian Juitheran Baptist Jarcek Orthodox Baddhism Christian, n.f.d. Salam O.83 Schristian, n.f.d. Salam O.85 Schris | Aboriginal Evangelical Missions                       | 0.57    |
| Australian Aboriginal traditional religions  Seventh-day Adventist  Salam  O.28  Inadequately Described  TOTAL   Western Catholic(a)  No Religion(b)  Auglican  John Stated  J |                                                       | 0.54    |
| Seventh-day Adventist   Salam   O.22                                                                                                                                                                                                                                                                                                                                                                                                                                                                                                                                                                                                                                                                                                                                                                                                                                                                                                                                                                                                                                                                                                                                                                                                                                                                                                                                                                                                                                                                                                                                                                                                                                                                                                                                                                                                                                                                                                                                                                                                                                                                                           | •                                                     | 0.50    |
| Salam                                                                                                                                                                                                                                                                                                                                                                                                                                                                                                                                                                                                                                                                                                                                                                                                                                                                                                                                                                                                                                                                                                                                                                                                                                                                                                                                                                                                                                                                                                                                                                                                                                                                                                                                                                                                                                                                                                                                                                                                                                                                                                                          |                                                       | 0.32    |
| TOTAL  Nestern Catholic(a) No Religion(b) No Religion(b) No Religion(b) No tataed Anglican Not stated Septist  | Islam                                                 | 0.25    |
| Total                                                                                                                                                                                                                                                                                                                                                                                                                                                                                                                                                                                                                                                                                                                                                                                                                                                                                                                                                                                                                                                                                                                                                                                                                                                                                                                                                                                                                                                                                                                                                                                                                                                                                                                                                                                                                                                                                                                                                                                                                                                                                                                          | nadequately Described                                 | 0.25    |
| No Religion(b)   30.68     No Religion(b)   20.48     Anglican   20.38     Not stated   9.38     Uniting Church   5.29     Presbyterian   3.56     Lutheran   1.40     Baptist   1.38     Bardishism   1.38     Buddhism   1.38     Buddhism   1.38     Brinduism   0.68     Pentecostal, n.f.d.   0.40     Balvation Army   0.38     Church of Jesus Christ (Conference)   0.24     Assemblies of God   0.25     Church of Jesus Christ of Latter Day Saints (Mormons)   0.25     India Generally known as 'Roman Catholic'.     b) Comprises 'Agnosticism', 'Atheism', 'Humanism' and 'Rationalism'.                                                                                                                                                                                                                                                                                                                                                                                                                                                                                                                                                                                                                                                                                                                                                                                                                                                                                                                                                                                                                                                                                                                                                                                                                                                                                                                                                                                                                                                                                                                         | _                                                     | no      |
| No Religion(b)   20.45                                                                                                                                                                                                                                                                                                                                                                                                                                                                                                                                                                                                                                                                                                                                                                                                                                                                                                                                                                                                                                                                                                                                                                                                                                                                                                                                                                                                                                                                                                                                                                                                                                                                                                                                                                                                                                                                                                                                                                                                                                                                                                         | Total                                                 | 2 791   |
| Western Catholic(a)       30.63         No Religion(b)       20.45         Anglican       20.33         Not stated       9.33         Uniting Church       5.25         Presbyterian       3.56         Lutheran       1.44         Baptist       1.33         Greek Orthodox       1.33         Buddhism       1.33         Christian, n.f.d.       1.26         slam       0.81         Hinduism       0.63         Pentecostal, n.f.d.       0.44         Salvation Army       0.33         Serbian Orthodox       0.33         Jehovah's Witnesses       0.22         Churches of Christ (Conference)       0.22         Assemblies of God       0.23         Church of Jesus Christ of Latter Day Saints (Mormons)       0.22         Incomparison of Cotal       291 043         a) Generally known as 'Roman Catholic'.       b) Comprises 'Agnosticism', 'Atheism', 'Humanism' and 'Rationalism'.                                                                                                                                                                                                                                                                                                                                                                                                                                                                                                                                                                                                                                                                                                                                                                                                                                                                                                                                                                                                                                                                                                                                                                                                                      | TOTAL                                                 |         |
| No Religion(b) 20.48 Anglican 20.38 Not stated 9.39 Uniting Church 5.29 Presbyterian 3.56 Lutheran 3.56 Lutheran 1.46 Baptist 1.38 Greek Orthodox 1.39 Unitingtian, n.f.d. 1.30 Christian, n.f.d. 1.26 Balam 0.88 Hinduism 0.88 Hinduism 0.66 Pentecostal, n.f.d. 0.44 Salvation Army 0.33 Serbian Orthodox 0.33 Behovah's Witnesses 0.28 Churches of Christ (Conference) 0.22 Assemblies of God 0.23 Church of Jesus Christ of Latter Day Saints (Mormons) 0.22 Fotal a) Generally known as 'Roman Catholic'. b) Comprises 'Agnosticism', 'Atheism', 'Humanism' and 'Rationalism'.                                                                                                                                                                                                                                                                                                                                                                                                                                                                                                                                                                                                                                                                                                                                                                                                                                                                                                                                                                                                                                                                                                                                                                                                                                                                                                                                                                                                                                                                                                                                            |                                                       | %       |
| Anglican Not stated Not stated 9.38 Uniting Church Presbyterian 3.56 Lutheran 3.56 Lutheran 3.56 Baptist 3.39 Brock Orthodox 3.39 Buddhism 3.39 Christian, n.f.d. 1.30 Sham 3.30 Christian, n.f.d. 1.20 Salam 3.30 Pentecostal, n.f.d. 5.21 Salam 3.30 Pentecostal, n.f.d. 5.30 | Western Catholic(a)                                   | 30.65   |
| Not stated 9.38 Uniting Church 5.29 Presbyterian 3.56 Lutheran 1.46 Baptist 1.39 Greek Orthodox 1.39 Buddhism 1.30 Christian, n.f.d. 1.26 Islam 0.88 Hinduism 0.89 Hinduism 0.66 Pentecostal, n.f.d. 0.44 Salvation Army 0.33 Serbian Orthodox 0.32 Iehovah's Witnesses 0.28 Churches of Christ (Conference) 0.24 Assemblies of God 0.23 Church of Jesus Christ of Latter Day Saints (Mormons) 0.25  Total 291 043  a) Generally known as 'Roman Catholic'. b) Comprises 'Agnosticism', 'Atheism', 'Humanism' and 'Rationalism'.                                                                                                                                                                                                                                                                                                                                                                                                                                                                                                                                                                                                                                                                                                                                                                                                                                                                                                                                                                                                                                                                                                                                                                                                                                                                                                                                                                                                                                                                                                                                                                                               | No Religion(b)                                        | 20.45   |
| Uniting Church Presbyterian Septist Saptist Sareek Orthodox Suddhism Christian, n.f.d. Salam Selinduism Selentecostal, n.f.d. Salvation Army Serbian Orthodox Selehovan's Witnesses Churches of Christ (Conference) Assemblies of God Church of Jesus Christ of Latter Day Saints (Mormons)  Fotal  a) Generally known as 'Roman Catholic'. b) Comprises 'Agnosticism', 'Atheism', 'Humanism' and 'Rationalism'.                                                                                                                                                                                                                                                                                                                                                                                                                                                                                                                                                                                                                                                                                                                                                                                                                                                                                                                                                                                                                                                                                                                                                                                                                                                                                                                                                                                                                                                                                                                                                                                                                                                                                                               | Anglican                                              | 20.35   |
| Presbyterian 3.56 Lutheran 1.46 Baptist 1.36 Greek Orthodox 1.36 Buddhism 1.33 Christian, n.f.d. 1.26 Islam 0.86 Hinduism 0.66 Pentecostal, n.f.d. 0.45 Salvation Army 0.33 Berbian Orthodox 0.32 Behovah's Witnesses 0.28 Churches of Christ (Conference) 0.22 Church of Jesus Christ of Latter Day Saints (Mormons) 0.23 Behovah's Witnesses 0.26 Church of Jesus Christ of Latter Day Saints (Mormons) 0.27 Botal 291 043  a) Generally known as 'Roman Catholic'. b) Comprises 'Agnosticism', 'Atheism', 'Humanism' and 'Rationalism'.                                                                                                                                                                                                                                                                                                                                                                                                                                                                                                                                                                                                                                                                                                                                                                                                                                                                                                                                                                                                                                                                                                                                                                                                                                                                                                                                                                                                                                                                                                                                                                                     | Not stated                                            | 9.39    |
| Lutheran 1.44 Baptist 1.38 Greek Orthodox 1.38 Buddhism 1.32 Christian, n.f.d. 1.26 Slam 0.89 Hinduism 0.69 Pentecostal, n.f.d. 0.44 Salvation Army 0.33 Serbian Orthodox 0.32 Behovah's Witnesses 0.28 Churches of Christ (Conference) 0.24 Assemblies of God 0.23 Church of Jesus Christ of Latter Day Saints (Mormons) 0.25 Fotal 291 043  a) Generally known as 'Roman Catholic'. b) Comprises 'Agnosticism', 'Atheism', 'Humanism' and 'Rationalism'.                                                                                                                                                                                                                                                                                                                                                                                                                                                                                                                                                                                                                                                                                                                                                                                                                                                                                                                                                                                                                                                                                                                                                                                                                                                                                                                                                                                                                                                                                                                                                                                                                                                                     | Uniting Church                                        | 5.29    |
| Baptist 1.36 Greek Orthodox 1.36 Greek Orthodox 1.36 Buddhism 1.36 Christian, n.f.d. 1.26 Slam 0.85 Hinduism 0.65 Pentecostal, n.f.d. 0.65 Pentecostal, n.f.d. 0.44 Salvation Army 0.33 Serbian Orthodox 0.32 Iehovah's Witnesses 0.26 Churches of Christ (Conference) 0.26 Assemblies of God 0.25 Church of Jesus Christ of Latter Day Saints (Mormons) 0.25 Total 291 043  a) Generally known as 'Roman Catholic'. b) Comprises 'Agnosticism', 'Atheism', 'Humanism' and 'Rationalism'.                                                                                                                                                                                                                                                                                                                                                                                                                                                                                                                                                                                                                                                                                                                                                                                                                                                                                                                                                                                                                                                                                                                                                                                                                                                                                                                                                                                                                                                                                                                                                                                                                                      | Presbyterian                                          | 3.56    |
| Greek Orthodox  Buddhism  Christian, n.f.d.  Slam  Christian, n.f.d.  Slam  O.85  Pentecostal, n.f.d.  Salvation Army  Gerbian Orthodox  Serbian Orthodox  Serbian Orthodox  Schurches of Christ (Conference)  Assemblies of God  Church of Jesus Christ of Latter Day Saints (Mormons)  Total  Comprises 'Agnosticism', 'Atheism', 'Humanism' and 'Rationalism'.                                                                                                                                                                                                                                                                                                                                                                                                                                                                                                                                                                                                                                                                                                                                                                                                                                                                                                                                                                                                                                                                                                                                                                                                                                                                                                                                                                                                                                                                                                                                                                                                                                                                                                                                                              | Lutheran                                              | 1.40    |
| Buddhism  Christian, n.f.d.  Slam  O.85  Hinduism  Centecostal, n.f.d.  Salvation Army  Serbian Orthodox  Serbian Orthodox  Schurches of Christ (Conference)  Assemblies of God  Church of Jesus Christ of Latter Day Saints (Mormons)  Total  a) Generally known as 'Roman Catholic'.  b) Comprises 'Agnosticism', 'Atheism', 'Humanism' and 'Rationalism'.                                                                                                                                                                                                                                                                                                                                                                                                                                                                                                                                                                                                                                                                                                                                                                                                                                                                                                                                                                                                                                                                                                                                                                                                                                                                                                                                                                                                                                                                                                                                                                                                                                                                                                                                                                   | Baptist                                               | 1.39    |
| Christian, n.f.d. 1.26 slam 0.85 Hinduism 0.65 Pentecostal, n.f.d. 0.44 Salvation Army 0.33 Serbian Orthodox 0.32 Serbian Orthodox 0.32 Schovah's Witnesses 0.28 Churches of Christ (Conference) 0.24 Assemblies of God 0.23 Church of Jesus Christ of Latter Day Saints (Mormons) 0.25  Fotal 291 043  a) Generally known as 'Roman Catholic'. b) Comprises 'Agnosticism', 'Atheism', 'Humanism' and 'Rationalism'.                                                                                                                                                                                                                                                                                                                                                                                                                                                                                                                                                                                                                                                                                                                                                                                                                                                                                                                                                                                                                                                                                                                                                                                                                                                                                                                                                                                                                                                                                                                                                                                                                                                                                                           | Greek Orthodox                                        | 1.39    |
| slam 0.88 Hinduism 0.69 Pentecostal, n.f.d. 0.44 Salvation Army 0.33 Serbian Orthodox 0.32 Jehovah's Witnesses 0.28 Churches of Christ (Conference) 0.24 Assemblies of God 0.23 Church of Jesus Christ of Latter Day Saints (Mormons) 0.22  Total 291 043  a) Generally known as 'Roman Catholic'. b) Comprises 'Agnosticism', 'Atheism', 'Humanism' and 'Rationalism'.                                                                                                                                                                                                                                                                                                                                                                                                                                                                                                                                                                                                                                                                                                                                                                                                                                                                                                                                                                                                                                                                                                                                                                                                                                                                                                                                                                                                                                                                                                                                                                                                                                                                                                                                                        | Buddhism                                              | 1.33    |
| Hinduism 0.68 Pentecostal, n.f.d. 0.44 Salvation Army 0.33 Serbian Orthodox 0.32 Serbian Orthodox 0.32 Schurches of Christ (Conference) 0.24 Assemblies of God 0.23 Church of Jesus Christ of Latter Day Saints (Mormons) 0.22  Total 291 043  a) Generally known as 'Roman Catholic'. b) Comprises 'Agnosticism', 'Atheism', 'Humanism' and 'Rationalism'.                                                                                                                                                                                                                                                                                                                                                                                                                                                                                                                                                                                                                                                                                                                                                                                                                                                                                                                                                                                                                                                                                                                                                                                                                                                                                                                                                                                                                                                                                                                                                                                                                                                                                                                                                                    | Christian, n.f.d.                                     | 1.26    |
| Pentecostal, n.f.d. 0.44 Salvation Army 0.33 Serbian Orthodox 0.32 Churches of Christ (Conference) 0.24 Assemblies of God 0.23 Church of Jesus Christ of Latter Day Saints (Mormons) 0.23  Total 291 043  a) Generally known as 'Roman Catholic'. b) Comprises 'Agnosticism', 'Atheism', 'Humanism' and 'Rationalism'.                                                                                                                                                                                                                                                                                                                                                                                                                                                                                                                                                                                                                                                                                                                                                                                                                                                                                                                                                                                                                                                                                                                                                                                                                                                                                                                                                                                                                                                                                                                                                                                                                                                                                           | slam                                                  | 0.85    |
| Salvation Army Serbian Orthodox Serbian  | Hinduism                                              | 0.65    |
| Serbian Orthodox O.33  Idehovah's Witnesses O.24  Churches of Christ (Conference) O.24  Assemblies of God O.25  Church of Jesus Christ of Latter Day Saints (Mormons) O.27  Incomprise 'Agnosticism', 'Atheism', 'Humanism' and 'Rationalism'.                                                                                                                                                                                                                                                                                                                                                                                                                                                                                                                                                                                                                                                                                                                                                                                                                                                                                                                                                                                                                                                                                                                                                                                                                                                                                                                                                                                                                                                                                                                                                                                                                                                                                                                                                                                                                                                                                 | Pentecostal, n.f.d.                                   | 0.44    |
| Rehovah's Witnesses  Churches of Christ (Conference)  Assemblies of God  Church of Jesus Christ of Latter Day Saints (Mormons)  Total  a) Generally known as 'Roman Catholic'. b) Comprises 'Agnosticism', 'Atheism', 'Humanism' and 'Rationalism'.                                                                                                                                                                                                                                                                                                                                                                                                                                                                                                                                                                                                                                                                                                                                                                                                                                                                                                                                                                                                                                                                                                                                                                                                                                                                                                                                                                                                                                                                                                                                                                                                                                                                                                                                                                                                                                                                            | Salvation Army                                        | 0.33    |
| Churches of Christ (Conference)  Assemblies of God Church of Jesus Christ of Latter Day Saints (Mormons)  Total  a) Generally known as 'Roman Catholic'. b) Comprises 'Agnosticism', 'Atheism', 'Humanism' and 'Rationalism'.                                                                                                                                                                                                                                                                                                                                                                                                                                                                                                                                                                                                                                                                                                                                                                                                                                                                                                                                                                                                                                                                                                                                                                                                                                                                                                                                                                                                                                                                                                                                                                                                                                                                                                                                                                                                                                                                                                  | Serbian Orthodox                                      | 0.32    |
| Assemblies of God Church of Jesus Christ of Latter Day Saints (Mormons) O.23 no  Total  a) Generally known as 'Roman Catholic'. b) Comprises 'Agnosticism', 'Atheism', 'Humanism' and 'Rationalism'.                                                                                                                                                                                                                                                                                                                                                                                                                                                                                                                                                                                                                                                                                                                                                                                                                                                                                                                                                                                                                                                                                                                                                                                                                                                                                                                                                                                                                                                                                                                                                                                                                                                                                                                                                                                                                                                                                                                           | Jehovah's Witnesses                                   | 0.28    |
| Church of Jesus Christ of Latter Day Saints (Mormons)  O.23  no  Total  a) Generally known as 'Roman Catholic'. b) Comprises 'Agnosticism', 'Atheism', 'Humanism' and 'Rationalism'.                                                                                                                                                                                                                                                                                                                                                                                                                                                                                                                                                                                                                                                                                                                                                                                                                                                                                                                                                                                                                                                                                                                                                                                                                                                                                                                                                                                                                                                                                                                                                                                                                                                                                                                                                                                                                                                                                                                                           | Churches of Christ (Conference)                       | 0.24    |
| Fotal 291 043  a) Generally known as 'Roman Catholic'. b) Comprises 'Agnosticism', 'Atheism', 'Humanism' and 'Rationalism'.                                                                                                                                                                                                                                                                                                                                                                                                                                                                                                                                                                                                                                                                                                                                                                                                                                                                                                                                                                                                                                                                                                                                                                                                                                                                                                                                                                                                                                                                                                                                                                                                                                                                                                                                                                                                                                                                                                                                                                                                    | Assemblies of God                                     | 0.23    |
| a) Generally known as 'Roman Catholic'. b) Comprises 'Agnosticism', 'Atheism', 'Humanism' and 'Rationalism'.                                                                                                                                                                                                                                                                                                                                                                                                                                                                                                                                                                                                                                                                                                                                                                                                                                                                                                                                                                                                                                                                                                                                                                                                                                                                                                                                                                                                                                                                                                                                                                                                                                                                                                                                                                                                                                                                                                                                                                                                                   | Church of Jesus Christ of Latter Day Saints (Mormons) | 0.21    |
| a) Generally known as 'Roman Catholic'. b) Comprises 'Agnosticism', 'Atheism', 'Humanism' and 'Rationalism'.                                                                                                                                                                                                                                                                                                                                                                                                                                                                                                                                                                                                                                                                                                                                                                                                                                                                                                                                                                                                                                                                                                                                                                                                                                                                                                                                                                                                                                                                                                                                                                                                                                                                                                                                                                                                                                                                                                                                                                                                                   | -                                                     | no      |
| b) Comprises 'Agnosticism', 'Atheism', 'Humanism' and 'Rationalism'.                                                                                                                                                                                                                                                                                                                                                                                                                                                                                                                                                                                                                                                                                                                                                                                                                                                                                                                                                                                                                                                                                                                                                                                                                                                                                                                                                                                                                                                                                                                                                                                                                                                                                                                                                                                                                                                                                                                                                                                                                                                           | Total                                                 | 291 043 |
|                                                                                                                                                                                                                                                                                                                                                                                                                                                                                                                                                                                                                                                                                                                                                                                                                                                                                                                                                                                                                                                                                                                                                                                                                                                                                                                                                                                                                                                                                                                                                                                                                                                                                                                                                                                                                                                                                                                                                                                                                                                                                                                                | (a) Generally known as 'Roman Catholic'.              |         |
|                                                                                                                                                                                                                                                                                                                                                                                                                                                                                                                                                                                                                                                                                                                                                                                                                                                                                                                                                                                                                                                                                                                                                                                                                                                                                                                                                                                                                                                                                                                                                                                                                                                                                                                                                                                                                                                                                                                                                                                                                                                                                                                                |                                                       |         |

7.4 LANGUAGE SPOKEN AT HOME, BY AGE

|         | ge group (years) | A      |          |        |                                 |
|---------|------------------|--------|----------|--------|---------------------------------|
| Tota    | 45 and over      | 25-44  | 15–24    | 0–14   | Language spoken                 |
|         |                  |        | DIGENOUS | IN     |                                 |
| %       | %                | %      | %        | %      |                                 |
| 2.39    | 3.66             | 2.86   | 3.03     | 1.42   | Australian Indigenous languages |
| 92.79   | 90.24            | 93.24  | 92.61    | 93.10  | English                         |
| 2.50    | 3.25             | 1.95   | 1.85     | 3.10   | Other languages(a)              |
| 2.32    | 2.85             | 1.95   | 2.52     | 2.39   | Not stated                      |
| 100.00  | 100.00           | 100.00 | 100.00   | 100.00 | Total                           |
| no.     | no.              | no.    | no.      | no.    |                                 |
| 2 844   | 246              | 873    | 595      | 1 130  | Total                           |
|         |                  |        | TOTAL    |        |                                 |
| %       | %                | %      | %        | %      |                                 |
| 0.03    | 0.02             | 0.03   | 0.03     | 0.02   | Australian Indigenous languages |
| 84.15   | 81.18            | 83.94  | 85.31    | 87.22  | English                         |
| 13.62   | 16.28            | 13.98  | 12.54    | 10.64  | Other languages(a)              |
| 2.20    | 2.53             | 2.04   | 2.12     | 2.11   | Not stated                      |
| 100.00  | 100.00           | 100.00 | 100.00   | 100.00 | Total                           |
| no.     | no.              | no.    | no.      | no.    |                                 |
| 299 036 | 82 333           | 98 242 | 51 727   | 66 731 | Total                           |

<sup>(</sup>a) Includes 'Inadequately described' and 'Non-verbal so described'.

7.5 LANGUAGE SPOKEN AT HOME, BY SECTION OF STATE(a)

| Language spoken at home         | Major Urban | Bounded Locality | Rural Balance | Total(b) |
|---------------------------------|-------------|------------------|---------------|----------|
|                                 | INDIGEN     |                  |               |          |
|                                 | %           | %                | %             | %        |
| Australian Indigenous languages | 2.27        | 0.00             | 9.38          | 2.34     |
| English                         | 92.85       | 100.00           | 90.63         | 92.83    |
| Other languages(c)              | 2.41        | 0.00             | 0.00          | 2.38     |
| Not stated                      | 2.48        | 0.00             | 0.00          | 2.45     |
| Total _                         | 100.00      | 100.00           | 100.00        | 100.00   |
|                                 | no.         | no.              | no.           | no.      |
| Total                           | 2 867       | 3                | 32            | 2 902    |
|                                 | TOTA        | \L               |               |          |
|                                 | %           | %                | %             | %        |
| Australian Indigenous languages | 0.03        | 0.00             | 0.16          | 0.03     |
| English                         | 84.04       | 98.13            | 90.93         | 84.10    |
| Other languages(c)              | 13.74       | 1.87             | 4.48          | 13.67    |
| Not stated                      | 2.19        | 0.00             | 4.43          | 2.20     |
| Total _                         | 100.00      | 100.00           | 100.00        | 100.00   |
|                                 | no.         | no.              | no.           | no.      |
| Total                           | 294 982     | 321              | 1 874         | 297 176  |

<sup>(</sup>a) Place of enumeration.

<sup>(</sup>b) Includes Migratory.

<sup>(</sup>c) Includes 'Inadequately described' and 'Non-verbal so described'.

| INDIGENOUS                                  |              |
|---------------------------------------------|--------------|
| inside.                                     | %            |
| English                                     | 93.91        |
| Not stated                                  | 2.35         |
| Australian Indigenous languages n.f.d.      | 1.14         |
| Inadequately described                      | 0.39         |
| Samoan                                      | 0.39         |
| Kriol                                       | 0.32         |
| Torres Strait Creole (Broken)               | 0.28         |
| Greek                                       | 0.25         |
| Oceanian Pidgins and Creoles n.f.d.         | 0.21         |
| Italian                                     | 0.18         |
| Arrente (Aranda)                            | 0.14         |
| Pitjantjatjara                              | 0.14         |
| French                                      | 0.14         |
| Eastern Aboriginal n.e.c.                   | 0.14         |
|                                             | no.          |
| Total                                       | 2 810        |
| TOTAL                                       |              |
|                                             | %            |
| English                                     | 87.40        |
| Not stated                                  | 2.29         |
| Italian                                     | 1.30         |
| Croatian                                    | 1.08         |
| Greek                                       | 1.00         |
| Spanish                                     | 0.86         |
| Cantonese                                   | 0.83         |
| Vietnamese                                  | 0.81         |
| German                                      | 0.81         |
| Polish                                      | 0.51         |
| Mandarin                                    | 0.48         |
| Arabic (including Lebanese)                 | 0.39         |
| Serbian                                     | 0.38         |
| French                                      | 0.32         |
| Tagalog (Filipino)                          | 0.30         |
| Lao                                         | 0.27         |
| Hindi                                       | 0.25         |
| Inadequately described                      | 0.24         |
| Finnish Netherlandic                        | 0.24<br>0.23 |
|                                             | no.          |
| Total                                       | 287 918      |
| Source: ABS, unpublished data, 1996 Census. |              |

# 7.7

# LANGUAGE SPOKEN AT HOME AND PROFICIENCY IN ENGLISH

|                                                                               |       |       | A,    | Age group (years) |       |  |  |
|-------------------------------------------------------------------------------|-------|-------|-------|-------------------|-------|--|--|
|                                                                               | 0–14  | 15–24 | 25–44 | 45 and over       | Total |  |  |
| Proficiency in English                                                        | no.   | no.   | no.   | no.               | no.   |  |  |
| Speaks English only                                                           | 1 052 | 551   | 814   | 222               | 2 639 |  |  |
| Speaks an Aboriginal or Torres Strait<br>Islander language and speaks English |       |       |       |                   |       |  |  |
| Very well                                                                     | 11    | 13    | 22    | 9                 | 55    |  |  |
| Well                                                                          | 4     | 4     | 3     | 0                 | 11    |  |  |
| Not well                                                                      | 0     | 0     | 0     | 0                 | 0     |  |  |
| Not at all                                                                    | 0     | 0     | 0     | 0                 | 0     |  |  |
| Not stated proficiency(a)                                                     | 3     | 0     | 0     | 0                 | 3     |  |  |
| Total                                                                         | 18    | 17    | 25    | 9                 | 69    |  |  |
| Speaks other language(b)                                                      | 35    | 11    | 17    | 8                 | 71    |  |  |
| Not stated language(c)                                                        | 27    | 15    | 17    | 7                 | 66    |  |  |
| Total                                                                         | 1 132 | 594   | 873   | 246               | 2 845 |  |  |

<sup>(</sup>a) Comprises cases where language spoken at home was stated but proficency in English was not stated.

<sup>(</sup>b) Includes 'Inadequately described'.

<sup>(</sup>c) Comprises cases where language spoken at home was not stated.

### **EXPLANATORY NOTES**

**DEFINITION OF INDIGENOUS** 

**1** The term Indigenous is used in this publication to refer to Australian Aboriginal people and Torres Strait Islanders. According to the most widely adopted definition of Aboriginal and Torres Strait Islander, the Commonwealth working definition:

An Aboriginal or Torres Strait Islander is a person of Aboriginal or Torres Strait Islander descent who identifies as an Aboriginal or Torres Strait Islander and is accepted as such by the community in which he or she lives. (DAA 1981, p. 1)

ABS standard question

**2** All ABS Indigenous population figures are based on results from the ABS standard question. The 1995 standard, first used in the 1996 Census, is as follows:

| Is the person of Aboriginal or Torres |                                                                                        |  | No                          |  |  |
|---------------------------------------|----------------------------------------------------------------------------------------|--|-----------------------------|--|--|
| Strait Islander origin ?              |                                                                                        |  | Yes, Aboriginal             |  |  |
| •                                     | For persons of both Aboriginal and Torres Strait Islander origin mark both 'Yes' boxes |  | Yes, Torres Strait Islander |  |  |

**3** For more information on these issues, refer to *Population Distribution, Indigenous Australians*, 1996 (Cat. no. 4705.0), and *Occasional Paper: Population Issues, Indigenous Australians*, 1996 (Cat. no. 4708.0) (forthcoming).

SCOPE AND COVERAGE

- **4** The 1996 Census of Population and Housing was held on 6 August 1996.
- 5 The Census aims to count every person who spent census night in Australia. This includes Australian residents in Antarctica and people in the Territories of Jervis Bay, Cocos (Keeling) Islands and Christmas Island. The other Australian External Territories, Norfolk Island and minor islands such as Heard and McDonald Islands, are outside the scope of the Australian Census. The only group of people who spend census night in Australia but are excluded from the Census are foreign diplomats and their families.
- 6 The Census includes people on vessels in or between Australian ports, on board long-distance trains, buses or aircraft and on oil or gas rigs off the Australian coast. People entering Australia before midnight on census night are counted while people leaving an Australian port for an overseas destination before midnight on census night are not. Visitors to Australia are included, regardless of how long they have been in the country or how long they plan to stay. However, for people who intend to be in Australia less than six months only basic demographic data are available. The Census includes people camping out and the homeless.

## SCOPE AND COVERAGE continued

All private dwellings, except diplomatic dwellings, are included in the Census, whether occupied or unoccupied. Caravans in caravan parks, manufactured homes in manufactured home estates and self-care units in accommodation for the retired or aged are counted only if occupied. Occupied non-private dwellings, such as hospitals, prisons, hotels, are also included.

### POPULATION CONCEPTS

### Place of enumeration counts

- Place of enumeration counts are based on where people stated they were located on census night, regardless of where they usually lived. They are the most readily obtained population figures from a census. No adjustments are made for temporary visitors, or for residents who are temporarily absent, or for incomplete or imperfect counting. Place of enumeration counts are only available for the day of the Census.
- Place of enumeration counts are the only population figures available for geographic areas based on Collection Districts (CD), the smallest geographic bounded area used in the Census. CDs usually contain about 200 dwellings in urban areas or a community group or group of outstations in remote areas.

### Place of usual residence counts

**10** Place of usual residence counts are derived from place of enumeration counts after adjustments for temporary visitors based on answers to the census question about the '...address at which the person has lived or intends to live for a total of six or more months in 1996'. Adjustments have also been made for residents who are temporarily absent (but counted elsewhere in Australia) but not for incomplete or imperfect counting. Usual residence counts are only available for the day of the Census and cannot be derived for all geographic areas. In particular, they are not available for CDs.

### DATA LIMITATIONS

11 Census data are subject to a number of inaccuracies resulting from errors by respondents or mistakes in collection or processing. Whilst many of these are corrected by careful processing procedures, some still remain. The effect of the remaining errors is generally slight, although it may be more important for small groups in the population. The main kinds of error to keep in mind are as follows.

### Partial non-response

12 In some cases where an answer is not provided to a question an answer is imputed (often from other information on the form). In other cases a 'not stated' code is allocated.

## Processing error

13 While such errors can occur in any processing system, quality management is used continuously to improve the quality of processed data, and to identify and correct data of unacceptable quality.

### Random adjustment

14 Table cells containing small values are randomly adjusted or suppressed to avoid releasing information about particular individuals, families, or households. The effects of these adjustments are statistically insignificant.

Respondent error

**15** Because processing procedures cannot detect or repair all errors made by people in completing the forms, some remain in final data.

Undercount

**16** Although the Census aims to count each person, there are some people who are missed and others are counted more than once. The Indigenous net undercount in 1996 was 7.1% for Australia.

**OVERSEAS VISITORS** 

17 For the 1996 Census information for overseas visitors (who intend to be in Australia for less than six months) was restricted to age, sex and marital status. In this publication overseas visitors have been excluded.

COMMUNITY DEVELOPMENT **EMPLOYMENT PROJECTS SCHEME** 

- 18 The Community Development Employment Projects (CDEP) scheme was developed in 1976 as a response to remote Aboriginal communities' requests for local employment to be created, with a particular focus on community development opportunities. The CDEP enables members of Aboriginal or Torres Strait Islander communities to exchange unemployment benefits for opportunities to undertake work and training in activities which are managed by a local Aboriginal or Torres Strait Islander community organisation. In 1985 CDEP was expanded to include Aboriginal and Torres Strait Islander communities living in Urban areas. CDEP is funded and supported through the Aboriginal and Torres Strait Islander Commission which provides grants to participating community organisations to employ community members.
- **19** CDEP participants are classified as employed in the labour force. The 1996 Census includes for the first time a separate category for CDEP participants as part of the industry sector classification.

CALCULATION OF PROPORTIONS AND TREATMENT OF 'NOT STATEDS'

20 When calculating the proportion of the population with a particular characteristic, 'Not stated' responses are included in the denominator. Users may wish to recalculate percentages, excluding 'Not stateds', whenever this is deemed preferable.

CALCULATION OF MEDIANS

- 21 A median is a measure of central tendency. It is a mid-value which divides a population distribution into two, with half the observations falling below it and half above it. Unlike averages (means), medians are not usually skewed by extreme observations.
- 22 The categories 'Not stated', and 'Not applicable' are not included in the calculation of medians.

STATISTICAL LOCAL AREA **TABLES** 

23 While usual residence data are available for Statistical Local Areas (SLAs) from all censuses, in order to compare SLA boundaries from the 1986 and 1991 Censuses with the 1996 Census SLA boundaries, it is necessary to aggregate 1986 and 1991 CD boundaries.

**APPENDIX 1** 

### CENSUS COUNTS, BY STATISTICAL LOCAL AREAS

|       |                        | 1986<br>Place of enumeration |       | 1991<br>Place of enumeration |       | Place of enu | 1996<br>Imeration | 1996<br>Place of usual<br>residence(a) |       |
|-------|------------------------|------------------------------|-------|------------------------------|-------|--------------|-------------------|----------------------------------------|-------|
|       |                        | Indigenous                   | Total | Indigenous                   | Total | Indigenous   | Total             | Indigenous                             | Total |
| SLA   |                        | no.                          | no.   | no.                          | no.   | no.          | no.               | no.                                    | no.   |
| 80089 | Acton                  | 6                            | 1 367 | 4                            | 2 330 | 10           | 1 611             | 5                                      | 1 421 |
| 80099 | Undefined Canberra(b)  |                              |       |                              |       |              |                   | 0                                      | 95    |
| 80189 | Ainslie                | 9                            | 4 632 | 29                           | 4 634 | 58           | 4 428             | 57                                     | 4 512 |
| 80239 | Amaroo                 |                              |       |                              |       | 5            | 620               | 7                                      | 616   |
| 80279 | Aranda                 | 4                            | 2 857 | 4                            | 2 657 | 7            | 2 503             | 8                                      | 2 580 |
| 80339 | Banks                  |                              |       |                              |       | 50           | 3 432             | 47                                     | 3 463 |
| 80369 | Barton                 | 6                            | 1 051 | 6                            | 862   | 18           | 686               | 13                                     | 573   |
| 80459 | Belconnen Town Centre  | 6                            | 1 115 | 11                           | 2 141 | 34           | 2 671             | 30                                     | 2 626 |
| 80549 | Belconnen—SSD Bal      | 0                            | 79    | 0                            | 72    | 0            | 54                | 3                                      | 55    |
| 80609 | Bonython               |                              |       | 31                           | 2 317 | 28           | 3 421             | 27                                     | 3 431 |
| 80639 | Braddon                | 17                           | 2 564 | 12                           | 2 430 | 31           | 2 923             | 26                                     | 2 407 |
| 80729 | Bruce                  | 3                            | 951   | 16                           | 2 045 | 23           | 2 494             | 17                                     | 2 233 |
| 80819 | Calwell                | 0                            | 5     | 26                           | 5 349 | 27           | 5 915             | 31                                     | 6 038 |
| 80909 | Campbell               | 3                            | 3 290 | 11                           | 3 253 | 14           | 2 990             | 13                                     | 3 148 |
| 81089 | Chapman                | 3                            | 3 300 | 4                            | 3 135 | 5            | 2 837             | 4                                      | 2 950 |
| 81179 | Charnwood              | 38                           | 3 588 | 54                           | 3 643 | 76           | 3 309             | 73                                     | 3 348 |
| 81269 | Chifley                | 14                           | 2 712 | 25                           | 2 539 | 23           | 2 200             | 28                                     | 2 268 |
| 81359 | Chisholm               | 18                           | 4 590 | 34                           | 6 071 | 77           | 5 794             | 75                                     | 5 885 |
| 81449 | City (Canberra)        | 0                            | 123   | 0                            | 295   | 3            | 517               | 0                                      | 150   |
| 81549 | Conder                 |                              |       |                              |       | 21           | 3 355             | 23                                     | 3 388 |
| 81629 | Cook                   | 8                            | 3 169 | 13                           | 3 058 | 18           | 2 793             | 19                                     | 2 891 |
| 81719 | Curtin                 | 18                           | 5 706 | 27                           | 5 402 | 31           | 4 980             | 30                                     | 5 124 |
| 81809 | Deakin                 | 3                            | 2 717 | 3                            | 2 633 | 10           | 2 553             | 9                                      | 2 520 |
| 81889 | Dickson                | 9                            | 2 199 | 8                            | 2 056 | 16           | 1 941             | 18                                     | 1 886 |
| 81989 | Downer                 | 15                           | 3 741 | 26                           | 3 523 | 38           | 3 238             | 38                                     | 3 271 |
| 82079 | Duffy                  | 15                           | 3 750 | 6                            | 3 549 | 32           | 3 301             | 33                                     | 3 381 |
| 82139 | Dunlop                 |                              |       |                              |       | 8            | 705               | 8                                      | 728   |
| 82169 | Duntroon               | 9                            | 1 122 | 15                           | 1 891 | 14           | 1 904             | 13                                     | 1 891 |
| 82259 | Evatt                  | 19                           | 6 328 | 37                           | 6 360 | 43           | 5 952             | 43                                     | 6 076 |
| 82349 | Fadden                 | 0                            | 2 929 | 5                            | 3 317 | 4            | 3 443             | 4                                      | 3 495 |
| 82439 | Farrer                 | 6                            | 3 846 | 8                            | 3 701 | 11           | 3 353             | 12                                     | 3 470 |
| 82529 | Fisher                 | 23                           | 3 520 | 15                           | 3 286 | 26           | 3 029             | 29                                     | 3 110 |
| 82619 | Florey                 | 3                            | 2 144 | 14                           | 5 440 | 30           | 5 407             | 29                                     | 5 501 |
| 82709 | Flynn                  | 15                           | 4 338 | 12                           | 4 143 | 31           | 3 742             | 30                                     | 3 811 |
| 82789 | Forrest                | 3                            | 1 293 | 0                            | 1 374 | 0            | 1 305             | 0                                      | 1 154 |
| 82889 | Fraser                 | 3                            | 2 617 | 14                           | 2 584 | 13           | 2 298             | 13                                     | 2 335 |
| 82979 | Fyshwick               | 0                            | 69    | 3                            | 61    | 3            | 68                | 4                                      | 81    |
| 83069 | Garran                 | 9                            | 3 519 | 15                           | 3 370 | 20           | 3 243             | 14                                     | 2 766 |
| 83159 | Gilmore                | 4                            | 697   | 28                           | 3 158 | 21           | 3 105             | 22                                     | 3 140 |
| 83249 | Giralang               | 19                           | 3 911 | 6                            | 4 031 | 32           | 3 718             | 33                                     | 3 753 |
| 83289 | Gordon                 |                              |       | 0                            | 713   | 58           | 6 477             | 59                                     | 6 592 |
| 83339 | Gowrie                 | 14                           | 3 753 | 22                           | 3 789 | 40           | 3 482             | 40                                     | 3 530 |
| 83379 | Greenway               |                              |       | 3                            | 404   | 10           | 936               | 8                                      | 949   |
| 83429 | Griffith               | 7                            | 3 067 | 19                           | 3 372 | 34           | 3 710             | 25                                     | 3 549 |
| 83529 | Gungahlin-Hall-SSD Bal | 0                            | 78    | 0                            | 74    | 0            | 45                | 0                                      | 43    |
| 83609 | Hackett                | 9                            | 3 216 | 11                           | 3 050 | 23           | 2 888             | 26                                     | 2 963 |
| 83689 | Hall                   | 0                            | 289   | 0                            | 306   | 0            | 318               | 0                                      | 361   |
| 83789 | Harman                 | 4                            | 343   | 0                            | 360   | 0            | 222               | 3                                      | 187   |
| 83879 | Hawker                 | 3                            | 3 151 | 13                           | 3 274 | 12           | 2 869             | 13                                     | 2 935 |
| 83969 | Higgins                | 19                           | 3 806 | 19                           | 3 628 | 28           | 3 233             | 29                                     | 3 294 |

<sup>(</sup>a) SLA boundaries have changed between 1986 and 1991 and between 1991 and 1996. In order to compare usual residence data at the SLA level between censuses it is therefore necessary to aggregate 1986 and 1991 CDs to form 1996 SLAs.

...continued

<sup>(</sup>b) Special Purpose Codes. These are used where insufficient information is provided to indicate SLA of usual residence.

### CENSUS COUNTS, BY STATISTICAL LOCAL AREAS—continued

|       |                     | 1986<br>Place of enumeration |        | 1991<br>Place of enumeration |        | Place of en | 1996<br>umeration | 1996<br>Place of usual<br>residence(a) |             |
|-------|---------------------|------------------------------|--------|------------------------------|--------|-------------|-------------------|----------------------------------------|-------------|
|       |                     | Indigenous                   | Total  | Indigenous                   | Total  | Indigenous  | Total             | Indigenous                             | Total       |
| SLA   |                     | no.                          | no.    | no.                          | no.    | no.         | no.               | no.                                    | no.         |
| 84059 | Holder              | 8                            | 3 320  | 9                            | 3 078  | 20          | 2 776             | 20                                     | 2 806       |
| 84149 | Holt                | 6                            | 4 485  | 25                           | 4 349  | 50          | 4 412             | 53                                     | 4 469       |
| 84239 | Hughes              | 9                            | 3 056  | 8                            | 2 921  | 20          | 2 899             | 21                                     | 2 960       |
| 84329 | Hume                | 0                            | 16     | 0                            | 13     | 0           | 10                | 0                                      | 10          |
| 84419 | Isaacs              | 0                            | 0      | 4                            | 2 426  | 12          | 2 525             | 12                                     | 2 596       |
| 84509 | Isabella Plains     | 3                            | 729    | 22                           | 4 283  | 54          | 4 329             | 53                                     | 4 419       |
| 84589 | Jerrabomberra       | 0                            | 182    | 3                            | 30     | 0           | 21                | 3                                      | 27          |
| 84779 | Kaleen              | 24                           | 8 198  | 28                           | 8 690  | 64          | 8 166             | 63                                     | 8 272       |
| 84869 | Kambah              | 129                          | 17 312 | 111                          | 17 590 | 268         | 17 009            | 265                                    | 17 328      |
| 84959 | Kingston (ACT)      | 21                           | 1 106  | 34                           | 1 386  | 45          | 1 552             | 50                                     | 1 525       |
| 85049 | Kowen               | 0                            | 40     | 0                            | 49     | 0           | 16                | 0                                      | 16          |
| 85139 | Latham              | 17                           | 4 455  | 22                           | 4 310  | 35          | 3 920             | 35                                     | 3 965       |
| 85229 | Lyneham             | 12                           | 2 530  | 30                           | 4 245  | 48          | 4 072             | 49                                     | 3 983       |
| 85319 | Lyons               | 19                           | 3 090  | 31                           | 2 842  | 57          | 2 612             | 59                                     | 2 679       |
| 85409 | McKellar            | 5                            | 2 663  | 9                            | 2 973  | 23          | 2 904             | 22                                     | 2 970       |
| 85489 | Macarthur           | 0                            | 1 303  | 6                            | 1 453  | 9           | 1 678             | 9                                      | 1 731       |
| 85589 | Macgregor (ACT)     | 9                            | 4 412  | 11                           | 4 271  | 17          | 3 740             | 17                                     | 3 835       |
| 85679 | Macquarie           | 6                            | 2 422  | 18                           | 2 633  | 25          | 2 418             | 28                                     | 2 437       |
| 85769 | Majura              | 7                            | 425    | 0                            | 339    | 3           | 338               | 0                                      | 343         |
| 85859 | Mawson              | 25                           | 2 862  | 24                           | 2 901  | 23          | 2 645             | 22                                     | 2 699       |
| 85949 | Melba               | 14                           | 4 344  | 15                           | 3 422  | 16          | 3 372             | 13                                     | 3 484       |
| 86039 | Mitchell            | 0                            | 0      | 0                            | 7      | 0           | 4                 | 0                                      | 8           |
| 86129 | Monash              | 29                           | 3 390  | 28                           | 4 009  | 46          | 5 727             | 49                                     | 5 838       |
| 86219 | Narrabundah         | 65                           | 5 414  | 80                           | 5 273  | 147         | 5 530             | 149                                    | 5 265       |
| 86249 | Ngunnawal           |                              |        |                              |        | 26          | 4 398             | 26                                     | 4 450       |
| 86279 | Nicholls            |                              |        |                              |        | 13          | 1 773             | 13                                     | 1 803       |
| 86309 | Oaks Estate         | 0                            | 309    | 3                            | 302    | 8           | 312               | 7                                      | 323         |
| 86389 | O'Connor            | 23                           | 4 962  | 31                           | 4 875  | 53          | 4 849             | 47                                     | 4 638       |
| 86489 | O'Malley            | 0                            | 161    | 0                            | 535    | 0           | 733               | 0                                      | 730         |
| 86579 | Oxley (ACT)         | 3                            | 1 540  | 8                            | 2 123  | 20          | 1 905             | 20                                     | 1 925       |
| 86669 | Page                | 12                           | 2 547  | 9                            | 2 582  | 19          | 2 525             | 20                                     | 2 587       |
| 86719 | Palmerston          |                              |        |                              |        | 18          | 5 128             | 18                                     | 5 147       |
| 86759 | Parkes              | 0                            | 10     | 0                            | 9      | 0           | 8                 | 0                                      | 13          |
| 86849 | Pearce              | 20                           | 2 802  | 23                           | 2 510  | 26          | 2 423             | 20                                     | 2 515       |
| 86939 | Phillip             | 0                            | 416    | 20                           | 1 066  | 27          | 1 673             | 28                                     | 1 675       |
| 87029 | Pialligo            | 0                            | 125    | 0                            | 103    | 0           | 107               | 0                                      | 110         |
| 87119 | Red Hill (ACT)      | 8                            | 3 053  | 6                            | 3 056  | 19          | 3 075             | 16                                     | 3 124       |
| 87209 | Reid                | 7                            | 1 535  | 11                           | 1 604  | 26          | 1 566             | 25                                     | 1 572       |
| 87289 | Richardson          | 45                           | 3 496  | 42                           | 3 509  | 62          | 3 579             | 62                                     | 3 647       |
| 87389 | Rivett              | 23                           | 4 004  | 42                           | 3 729  | 60          | 3 292             | 60                                     | 3 355       |
| 87479 | Russell             | 0                            | 5      | 0                            | 0      | 0           | 0                 | 0                                      | 0           |
| 87569 | Scullin             | 11                           | 3 296  | 20                           | 3 167  | 20          | 2 924             | 19                                     | 2 993       |
| 87659 | Spence              | 5                            | 3 256  | 24                           | 3 082  | 23          | 2 869             | 21                                     | 2 926       |
| 87749 | Stirling            | 10                           | 2 137  | 3                            | 2 331  | 23          | 2 162             | 23                                     | 2 220       |
| 87839 | Stromlo             | 4                            | 212    | 0                            | 230    | 0           | 93                | 0                                      | 89          |
| 87929 | Symonston           | 3                            | 449    | 14                           | 628    | 24          | 705               | 13                                     | 449         |
| 88019 | Theodore            | 0                            | 0      | 28                           | 3 653  | 55          | 4 087             | 56                                     | 4 143       |
| 88109 | Torrens             | 4                            | 2 517  | 9                            | 2 398  | 33          | 2 177             | 28                                     | 2 250       |
| 88189 | Tuggeranong—SSD Bal | 0                            | 68     | 0                            | 110    | 0           | 63                | 0                                      | 2 250<br>64 |
| 88289 | Turner              | 9                            | 1 902  | 7                            | 2 087  | 6           | 1 825             | 7                                      | 1 861       |
| 00209 | TUITIEI             | Э                            | 1 902  | ı                            | 2 001  | O           | 1 020             | ı                                      | T 00T       |

<sup>(</sup>a) SLA boundaries have changed between 1986 and 1991 and between 1991 and 1996. In order to compare usual residence data at the SLA level between censuses it is therefore necessary to aggregate 1986 and 1991 CDs to form 1996 SLAs.

<sup>(</sup>b) Special Purpose Codes. These are used where insufficient information is provided to indicate SLA of usual residence.

### CENSUS COUNTS, BY STATISTICAL LOCAL AREAS—continued

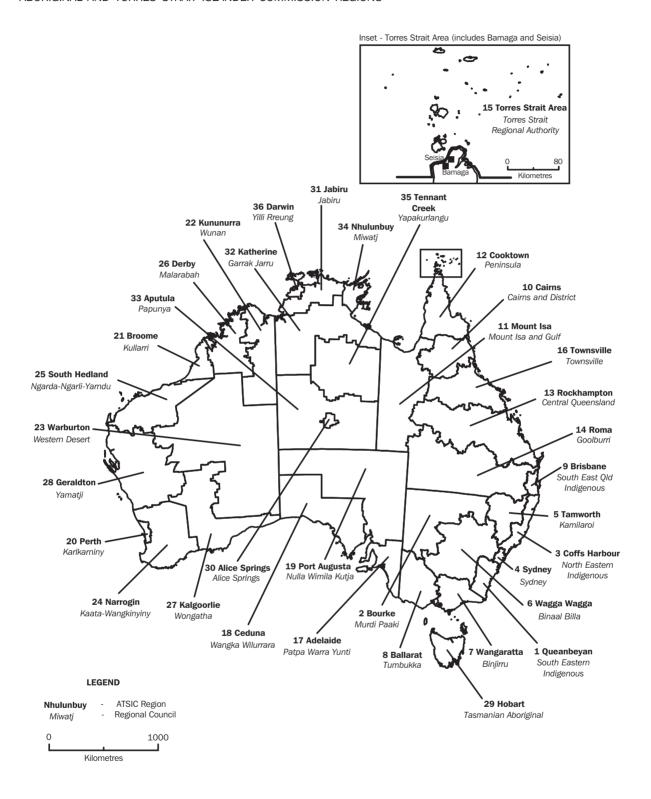
|       |                               | Place of er | 1986<br>numeration | 1991<br>Place of enumeration |         | 1996<br>Place of enumeration |         | 1996<br>Place of usual<br>residence(a) |         |
|-------|-------------------------------|-------------|--------------------|------------------------------|---------|------------------------------|---------|----------------------------------------|---------|
|       |                               | Indigenous  | Total              | Indigenous Total             |         | Indigenous Total             |         | Indigenous                             | Total   |
| SLA   |                               | no.         | no.                | no.                          | no.     | no.                          | no.     | no.                                    | no.     |
| 88379 | Wanniassa                     | 53          | 9 667              | 65                           | 9 745   | 87                           | 8 704   | 92                                     | 8 886   |
| 88469 | Waramanga                     | 22          | 3 014              | 27                           | 2 926   | 17                           | 2 622   | 17                                     | 2 708   |
| 88559 | Watson                        | 10          | 3 754              | 33                           | 3 836   | 68                           | 3 725   | 39                                     | 3 226   |
| 88649 | Weetangera                    | 0           | 3 111              | 3                            | 2 940   | 0                            | 2 600   | 3                                      | 2 686   |
| 88739 | Weston                        | 6           | 3 838              | 22                           | 3 648   | 30                           | 3 287   | 29                                     | 3 371   |
| 88829 | Weston Creek-Stromlo —SSD Bal | 0           | 97                 | 0                            | 34      | 0                            | 28      | 0                                      | 26      |
| 88919 | Yarralumla                    | 7           | 2 867              | 11                           | 2 911   | 31                           | 2 868   | 30                                     | 2 910   |
| 89009 | Remainder of ACT              | 4           | 342                | 5                            | 418     | 3                            | 393     | 3                                      | 323     |
| 89499 | No usual address, ACT(b)      |             |                    |                              |         |                              |         | 23                                     | 582     |
| 89899 | Undefined balance of ACT(b)   |             |                    |                              |         |                              |         | 0                                      | 75      |
| Total |                               | 1 061       | 248 788            | 1 593                        | 279 320 | 2 895                        | 297 171 | 2 848                                  | 299 041 |

<sup>(</sup>a) SLA boundaries have changed between 1986 and 1991 and between 1991 and 1996. In order to compare usual residence data at the SLA level between censuses it is therefore necessary to aggregate 1986 and 1991 CDs to form 1996 SLAs.

<sup>(</sup>b) Special Purpose Codes. These are used where insufficient information is provided to indicate SLA of usual residence.

### **APPENDIX 2**

### ABORIGINAL AND TORRES STRAIT ISLANDER COMMISSION REGIONS



|            |                           |                            |                      |                       |                         |                                      |                              | Persons                                     |
|------------|---------------------------|----------------------------|----------------------|-----------------------|-------------------------|--------------------------------------|------------------------------|---------------------------------------------|
| ATS        |                           | ERP,<br>30 June<br>1996(a) | 1996 Census count(b) | Participation rate(c) | Unemployment<br>rate(d) | Employment<br>population<br>ratio(e) | CDEP scheme<br>employment(f) | Median<br>weekly<br>individual<br>income(g) |
| Reg<br>nun | nber                      | no.                        | no.                  | %                     | %                       | %                                    | %                            | \$                                          |
| Aus        | tralian Capital Territory |                            |                      |                       |                         |                                      |                              |                                             |
| 1          | Queanbeyan(j)             | 9 855                      | 9 123                | 57.40                 | 25.04                   | 43.02                                | 0.62                         | 218                                         |
| Res        | st of Australia           |                            |                      |                       |                         |                                      |                              | _                                           |
| 2          | Bourke                    | 7 951                      | 7 344                | 48.62                 | 27.81                   | 35.10                                | 8.77                         | 187                                         |
| 3          | Coffs Harbour             | 27 127                     | 25 058               | 52.56                 | 32.32                   | 35.58                                | 1.56                         | 192                                         |
| 4          | Sydney                    | 37 117                     | 34 286               | 59.15                 | 20.39                   | 47.09                                | 0.37                         | 252                                         |
| 5          | Tamworth                  | 11 595                     | 10 711               | 48.92                 | 33.19                   | 32.68                                | 8.35                         | 185                                         |
| 6          | Wagga Wagga               | 19 535                     | 18 047               | 50.36                 | 30.38                   | 35.06                                | 2.61                         | 191                                         |
| 7          | Wangaratta                | 10 938                     | 10 395               | 59.45                 | 19.82                   | 47.67                                | 0.67                         | 246                                         |
| 8          | Ballarat                  | 11 660                     | 11 079               | 56.99                 | 22.96                   | 43.91                                | 0.32                         | 217                                         |
| 9<br>10    | Brisbane<br>Cairns        | 30 325<br>16 144           | 27 635<br>14 712     | 57.93                 | 25.13                   | 43.37                                | 0.10<br>15.94                | 234<br>195                                  |
| 11         | Mount Isa                 | 7 306                      | 6 658                | 50.85<br>51.46        | 21.53<br>19.75          | 39.90<br>41.30                       | 21.41                        | 195                                         |
| 12         | Cooktown                  | 6 184                      | 5 635                | 63.71                 | 3.26                    | 61.63                                | 73.51                        | 170                                         |
| 13         | Rockhampton               | 12 436                     | 11 332               | 53.70                 | 33.42                   | 35.75                                | 0.67                         | 193                                         |
| 14         | Roma                      | 9 661                      | 8 804                | 52.61                 | 27.45                   | 38.17                                | 10.28                        | 194                                         |
| 15         | Torres Strait Area        | 6 654                      | 6 064                | 58.38                 | 9.48                    | 52.84                                | 39.94                        | 195                                         |
| 16         | Townsville                | 16 107                     | 14 678               | 53.06                 | 23.76                   | 40.45                                | 14.45                        | 194                                         |
| 17         | Adelaide                  | 13 686                     | 12 689               | 53.12                 | 26.72                   | 38.93                                | 3.24                         | 203                                         |
| 18         | Ceduna                    | 2 014                      | 1 867                | 58.40                 | 15.04                   | 49.61                                | 36.96                        | 174                                         |
| 19         | Port Augusta(k)           | 6 351                      | 5 888                | 54.53                 | 22.49                   | 42.27                                | 41.08                        | 174                                         |
| 20         | Perth(I)                  | 19 765                     | 17 998               | 48.28                 | 27.54                   | 34.98                                | 0.37                         | 206                                         |
| 21         | Broome                    | 3 760                      | 3 423                | 56.47                 | 10.00                   | 50.82                                | 48.77                        | 175                                         |
| 22         | Kununurra                 | 4 887                      | 4 088                | 59.97                 | 7.61                    | 55.41                                | 53.99                        | 179                                         |
| 23         | Warburton                 | 2 952                      | 2 688                | 43.70                 | 3.63                    | 42.11                                | 73.99                        | 148                                         |
| 24         | Narrogin                  | 6 814                      | 6 204                | 47.59                 | 20.56                   | 37.81                                | 6.72                         | 196                                         |
| 25         | South Hedland             | 4 721                      | 4 298                | 50.12                 | 23.39                   | 38.40                                | 16.50                        | 185                                         |
| 26         | Derby                     | 4 347                      | 3 958                | 61.00                 | 6.37                    | 57.11                                | 68.51                        | 175                                         |
| 27         | Kalgoorlie                | 3 462                      | 3 152                | 44.86                 | 21.71                   | 35.12                                | 7.86                         | 191                                         |
| 28         | Geraldton                 | 5 497                      | 5 006                | 46.26                 | 24.58                   | 34.89                                | 11.37<br>0.00                | 192                                         |
| 29<br>30   | Hobart                    | 15 322<br>4 986            | 13 873<br>4 449      | 60.96<br>44.03        | 20.24<br>16.04          | 48.63<br>36.97                       | 10.50                        | 216<br>182                                  |
| 31         | Alice Springs<br>Jabiru   | 8 685                      | 7 746                | 42.41                 | 19.59                   | 34.10                                | 61.39                        | 168                                         |
| 32         | Katherine                 | 7 986                      | 7 122                | 50.98                 | 16.41                   | 42.62                                | 57.25                        | 169                                         |
| 33         | Aputula                   | 8 427                      | 7 518                | 31.38                 | 21.00                   | 24.79                                | 57.25                        | 154                                         |
| 34         | Nhulunbuy                 | 7 848                      | 7 001                | 37.71                 | 5.63                    | 35.59                                | 65.33                        | 161                                         |
| 35         | Tennant Creek             | 3 866                      | 3 449                | 40.12                 | 17.12                   | 33.25                                | 49.78                        | 163                                         |
| 36         | Darwin                    | 10 078                     | 8 992                | 48.36                 | 23.19                   | 37.14                                | 2.77                         | 214                                         |
|            | Australia                 | 386 049                    | 352 970              | 52.74                 | 22.74                   | 40.75                                | 14.89                        | 190                                         |
| Tot        | al population             |                            |                      |                       |                         |                                      |                              |                                             |
|            | Australia                 | 18 310 714                 | 17 752 829           | 61.91                 | 9.18                    | 56.22                                | 0.16                         | 292                                         |

<sup>(</sup>a) Final ERP. Australian Demographic Statistics, September Quarter 1997 (Cat. no. 3101.0) and Experimental Estimates of the Aboriginal and Torres Strait Islander Population, 30 June 1991 to 30 June 1996 (Cat. no. 3230.0).

<sup>(</sup>b) Census count based on place of enumeration.

<sup>(</sup>c) The participation rate is the number of persons in the labour force expressed as a percentage of the population aged 15 years and over. The participation rate is calculated excluding persons who did not state their labour force status.

<sup>(</sup>d) The number of unemployed persons expressed as a percentage of the labour force.

<sup>(</sup>e) The number of employed persons expressed as a percentage of the population aged 15 years and over. The employment/population ratio is calculated excluding persons who did not state their labour force status.

<sup>(</sup>f) CDEP scheme employed expressed as a percentage of the total employed. CDEP data were collected for the first time in 1996 and should be treated with caution as their reliability is variable.

<sup>(</sup>g) Excluding persons who did not state their income.

<sup>(</sup>h) Includes Jervis Bay Territory.

<sup>(</sup>i) Data for this ATSIC Region is of poor quality and should be treated with caution. Contact NCATSIS (ABS Darwin).

<sup>(</sup>j) Includes Christmas and Cocos (Keeling) Islands.

SELECTED CHARACTERISTICS, INDIGENOUS PERSONS AND HOUSEHOLDS—BY ATSIC REGIONS—continued

|            |                           |                                                        |                                                       |                                                   | Persons                                                 |                    |                                                     |                              |                                                 | Households                                                |
|------------|---------------------------|--------------------------------------------------------|-------------------------------------------------------|---------------------------------------------------|---------------------------------------------------------|--------------------|-----------------------------------------------------|------------------------------|-------------------------------------------------|-----------------------------------------------------------|
| ATS        |                           | Full-time<br>school<br>students,<br>15 year<br>olds(a) | Full-time<br>school<br>students,<br>17year<br>olds(b) | Speaks<br>Australian<br>Indigenous<br>language(c) | Speaks<br>English<br>not well<br>or not<br>at<br>all(d) | House-<br>holds(e) | Average<br>number of<br>persons per<br>household(f) | Rented<br>house-<br>holds(g) | Median<br>weekly<br>house-<br>hold<br>income(h) | Average<br>number of<br>vehicles<br>per house-<br>hold(i) |
| Reg<br>nun | nber                      | %                                                      | %                                                     | %                                                 | %                                                       | no.                | no.                                                 | %                            | \$                                              | no.                                                       |
| Aus        | tralian Capital Territory |                                                        |                                                       |                                                   |                                                         |                    |                                                     |                              |                                                 |                                                           |
| 1          | Queanbeyan(h)             | 69.43                                                  | 38.96                                                 | 1.64                                              | 14.57                                                   | 2 846              | 3.2                                                 | 63.70                        | 540                                             | 1.1                                                       |
| Res        | st of Australia           |                                                        |                                                       |                                                   |                                                         |                    |                                                     |                              |                                                 |                                                           |
| 2          | Bourke                    | 53.03                                                  | 18.90                                                 | 0.63                                              | 6.36                                                    | 1 872              | 3.8                                                 | 66.13                        | 477                                             | 0.7                                                       |
| 3          | Coffs Harbour             | 73.79                                                  | 35.89                                                 | 0.96                                              | 8.63                                                    | 7 793              | 3.3                                                 | 61.53                        | 484                                             | 1.0                                                       |
| 4          | Sydney                    | 67.38                                                  | 36.29                                                 | 0.98                                              | 19.84                                                   | 10 930             | 3.1                                                 | 59.45                        | 601                                             | 1.0                                                       |
| 5          | Tamworth                  | 70.85                                                  | 31.51                                                 | 0.56                                              | 15.15                                                   | 3 092              | 3.5                                                 | 69.21                        | 474                                             | 0.9                                                       |
| 6          | Wagga Wagga               | 65.37                                                  | 37.98                                                 | 0.43                                              | 11.70                                                   | 5 387              | 3.4                                                 | 65.05                        | 468                                             | 1.0                                                       |
| 7          | Wangaratta                | 76.96                                                  | 37.77                                                 | 1.21                                              | 21.04                                                   | 3 611              | 3.1                                                 | 50.96                        | 554                                             | 1.3                                                       |
| 8          | Ballarat                  | 61.67                                                  | 37.82                                                 | 1.16                                              | 18.06                                                   | 3 524              | 3.1                                                 | 54.77                        | 506                                             | 1.1                                                       |
| 9          | Brisbane                  | 66.04                                                  | 32.72                                                 | 1.58                                              | 14.94                                                   | 8 628              | 3.3                                                 | 61.07                        | 563                                             | 1.1                                                       |
| 10         | Cairns                    | 69.3                                                   | 33.63                                                 | 6.34                                              | 11.82                                                   | 3 592              | 3.9                                                 | 73.89                        | 574                                             | 0.8                                                       |
| 11         | Mount Isa                 | 47.2                                                   | 18.10                                                 | 3.12                                              | 10.68                                                   | 1 489              | 4.4                                                 | 73.20                        | 633                                             | 0.8                                                       |
| 12         | Cooktown                  | 34.62                                                  | 8.55                                                  | 38.74                                             | 16.64                                                   | 1 015              | 5.3                                                 | 83.35                        | 570                                             | 0.5                                                       |
| 13         | Rockhampton               | 69.29                                                  | 29.44                                                 | 1.10                                              | 11.21                                                   | 3 178              | 3.6                                                 | 68.57                        | 526                                             | 1.0                                                       |
| 14         | Roma                      | 60.66                                                  | 24.57                                                 | 0.94                                              | 13.56                                                   | 2 483              | 3.6                                                 | 69.23                        | 493                                             | 1.0                                                       |
| 15         | Torres Strait Area        | 62.35                                                  | 31.73                                                 | 33.44                                             | 29.05                                                   | 1 167              | 4.7                                                 | 63.84                        | 622                                             | 0.4                                                       |
| 16         | Townsville                | 67.6                                                   | 31.88                                                 | 4.38                                              | 12.49                                                   | 3 692              | 3.9                                                 | 73.70                        | 575                                             | 0.9                                                       |
| 17         | Adelaide                  | 71.43                                                  | 29.13                                                 | 6.05                                              | 13.51                                                   | 3 923              | 3.1                                                 | 65.03                        | 482                                             | 1.1                                                       |
| 18         | Ceduna                    | 46.15                                                  | 15.15                                                 | 11.89                                             | 27.39                                                   | 442                | 4.1                                                 | 76.02                        | 498                                             | 1.0                                                       |
| 19         | Port Augusta(i)           | 37.04                                                  | 15.12                                                 | 18.22                                             | 26.11                                                   | 1 121              | 4.0                                                 | 77.61                        | 450                                             | 0.9                                                       |
| 20         | Perth(j)                  | 62.74                                                  | 19.65                                                 | 2.77                                              | 16.41                                                   | 4 931              | 3.5                                                 | 63.35                        | 548                                             | 1.1                                                       |
| 21         | Broome                    | 71.25                                                  | 14.06                                                 | 18.52                                             | 8.40                                                    | 771                | 4.2                                                 | 70.43                        | 529                                             | 0.8                                                       |
| 22         | Kununurra                 | 59.42                                                  | 4.11                                                  | 40.70                                             | 16.80                                                   | 710                | 5.3                                                 | 74.08                        | 573                                             | 0.5                                                       |
| 23         | Warburton                 | 24.49                                                  | 5.45                                                  | 78.79                                             | 28.84                                                   | 410                | 6.1                                                 | 83.41                        | 560                                             | 0.7                                                       |
| 24         | Narrogin                  | 60.67                                                  | 10.48                                                 | 1.40                                              | 15.64                                                   | 1 661              | 3.8                                                 | 68.51                        | 523                                             | 1.2                                                       |
| 25         | South Hedland             | 58.21                                                  | 12.33                                                 | 26.45                                             | 8.82                                                    | 1 009              | 4.1                                                 | 73.54                        | 648                                             | 0.9                                                       |
| 26         | Derby                     | 49.21                                                  | 11.82                                                 | 46.24                                             | 26.81                                                   | 736                | 5.1                                                 | 82.07                        | 553                                             | 0.6                                                       |
| 27         | Kalgoorlie                | 59.38                                                  | 20.00                                                 | 16.40                                             | 13.10                                                   | 703                | 4.1                                                 | 66.57                        | 644                                             | 1.1                                                       |
| 28         | Geraldton                 | 66.93                                                  | 16.67                                                 | 4.33                                              | 6.35                                                    | 1 181              | 3.9                                                 | 73.33                        | 518                                             | 1.0                                                       |
| 29         | Hobart                    | 84.35                                                  | 15.53                                                 | 0.17                                              | 19.51                                                   | 5 032              | 3.2                                                 | 42.37                        | 539                                             | 1.5                                                       |
| 30         | Alice Springs             | 58.51                                                  | 20.00                                                 | 38.75                                             | 16.45                                                   | 964                | 3.8                                                 | 74.27                        | 616                                             | 0.8                                                       |
| 31         | Jabiru                    | 52.29                                                  | 19.42                                                 | 85.42                                             | 29.55                                                   | 1 121              | 6.7                                                 | 77.61                        | 617                                             | 0.3                                                       |
|            | Katherine                 | 44.85                                                  | 8.78                                                  | 52.23                                             | 24.16                                                   | 1 123              | 5.9                                                 | 69.10                        | 568                                             | 0.6                                                       |
| 33         |                           | 29.25                                                  | 5.97                                                  | 88.55                                             | 47.78                                                   | 1 125              | 6.6                                                 | 58.13                        | 529                                             | 0.5                                                       |
| 34         | Nhulunbuy                 | 44.37                                                  | 17.14                                                 | 89.13                                             | 29.58                                                   | 841                | 8.3                                                 | 66.35                        | 730                                             | 0.4                                                       |
| 35         | Tennant Creek             | 42.03                                                  | 15.25                                                 | 58.97                                             | 24.67                                                   | 581                | 5.7                                                 | 59.55                        | 539                                             | 0.6                                                       |
| 36         |                           | 76.77                                                  | 42.54                                                 | 13.69                                             | 12.88                                                   | 2 247              | 3.6                                                 | 62.57                        | 681                                             | 1.1                                                       |
|            | Australia                 | 64.38                                                  | 27.21                                                 | 13.26                                             | 24.82                                                   | 94 931             | 3.7                                                 | 63.78                        | 540                                             | 1.0                                                       |
| Tot        | al population             |                                                        |                                                       |                                                   | ,_                                                      |                    |                                                     |                              |                                                 |                                                           |
|            | Australia                 | 86.12                                                  | 58.40                                                 | 0.27                                              | 19.65                                                   | 6 015 815          | 2.7                                                 | 27.05                        | 630                                             | 1.4                                                       |
|            |                           |                                                        |                                                       |                                                   |                                                         |                    | · ·                                                 |                              |                                                 | •                                                         |

- (a) Number of full-time 15 year old school (infants/primary or secondary) students expressed as a percentage of all 15 year olds.
- (b) Number of full-time 17 year old school (infants/primary or secondary) students expressed as a percentage of all 17 year olds.
- $\hbox{(c)} \quad \hbox{Number of Australian Indigenous language speakers expressed as a percentage of all persons.}$
- (d) Percentage of all persons who speak a language other than English at home. Includes persons who did not state a language but did answer the English proficiency question. Excludes persons who did not answer both the language and English proficiency questions.
- (e) See Glossary for definition of Indigenous household.
- (f) Includes up to three persons temporarily absent from the households. Excludes visitors to the household.
- (g) Includes being occupied rent free.
- (h) Excluding households where at least one, but not all, members aged 15 years and over did not state an income and/or at least one member of the household was temporarily absent.
- (i) Up to four vehicles could be recorded.
- (j) Includes Jervis Bay Territory.
- (k) Data for this ATSIC Region is of poor quality and should be treated with caution. Contact NCATSIS (ABS Darwin).
- (I) Includes Christmas and Cocos (Keeling) Islands.

# **GLOSSARY**

General descriptions of terms and concepts used in this publication are provided below. Detailed definitions of classifications and concepts are available in Census Dictionary, 1996 (Cat. no. 2901.0).

# **Aboriginal and Torres** Strait Islander origin

The question used in the 1996 Census was 'Is the person of Aboriginal or Torres Strait Islander origin?' Respondents could report Aboriginal origin, Torres Strait Islander origin, both origins or neither. Prior to the 1996 Census only one or the other Indigenous origin could be recorded.

# **Aboriginal and Torres** Strait Islander **Commission Region**

Is a legally prescribed area for the purpose of administration by the Aboriginal and Torres Strait Islander Commission (ATSIC) and for the election of members to that Commission. The ATSIC Region boundaries and the census statistics produced for these areas are Collection District derived. In general ATSIC regions and Collection District boundaries match.

For the 1996 Census there were 36 ATSIC Regions which covered all of Australia. Generally ATSIC Regions do not cross State or Territory borders however there were a number of exceptions. The ATSIC Region of Oueanbeyan incorporated part of New South Wales, all of Australian Capital Territory and the Territory of Jervis Bay. The Territories of Christmas Island and Cocos (Keeling) Islands were included in the ATSIC Region of Perth.

# **Bounded Locality**

See definition under Section of State.

# **Couple family**

This is a family based on two persons who are in a registered or de facto marriage and who are usually resident in the same household. The family may include any number of dependants, non-dependants and/or other related individuals. As it is not necessary for a parent-child relationship to be formed, a couple family can consist of a couple without children.

### Dependent child

A dependent child is an individual who is either a child aged less than 15 years or a dependent student. To be regarded as a child the individual can have no partner or child of his/her own usually resident in the same household. A dependent child must be attached to a nominal parent with whom he/she usually resides. This parent must be over 15 years of age.

#### **Dwelling**

A dwelling is a building or structure in which people live. This can be a building, such as a house; part of a building, such as a flat; or it can be a caravan or tent, humpy or park bench. Houses under construction, derelict houses, vacant tents, or converted garages are not counted in the Census.

There are private and non-private dwellings.

A *private dwelling* is normally a house, flat, part of a house, or even a room; but can also be a house attached to, or rooms above, shops or offices; an occupied caravan or unit in a caravan park or craft in a marina; an occupied dwelling in a manufactured home estate; an occupied self-care unit in accommodation for the retired or aged; a houseboat; or tent if it is standing on its own block of land. An occupied caravan situated on a residential allotment is also classed as a private dwelling. Private dwellings can be either occupied or unoccupied.

Non-private dwellings are those dwellings not included above, which provide a communal or transitory type of accommodation. These dwellings include hotels, motels, guest houses, prisons, religious and charitable institutions, defence establishments, hospitals and other communal dwellings. Only occupied non-private dwellings are included in the Census.

# **Employed**

Employed people are those aged 15 years or more who, during the week prior to census night, worked for payment or profit; who had a job from which they were on leave or otherwise temporarily absent; were on strike or stood down temporarily; or worked as unpaid helpers in a family business.

#### **Family**

A family is defined by the ABS as two or more persons, one of whom is at least 15 years of age, who are related by blood, marriage (registered or de facto), adoption, step or fostering, and who are usually resident in the same household. Non-related persons living in the same household are not counted as family members (unless under 15 years of age).

# Family income

Family income is the sum of the personal incomes of each resident family member aged 15 years or more. Family income is not applicable to non-family households such as group households or lone-person households; or to people in non-private dwellings.

# Full-time/part-time employment

This variable is based on the number of hours worked in all jobs held by employed people during the week before the census night. It excludes any time off but includes any overtime or extra time worked.

Part-time workers: employed people who worked up to 34 hours; and

Full-time workers: employed people who worked 35 hours or more.

#### Household

A household is defined as a group of two or more related or unrelated people who usually reside in the same dwelling, who regard themselves as a household, and who make common provision for food or other essentials for living; or a person living in a dwelling who makes provision for his/her own food and other essentials for living, without combining with any other person.

In this publication, households are classified to three main types:

Family bousehold: a household consisting of two or more persons, one of whom is at least 15 years of age, who are related by blood, marriage (registered or de facto), adoption, step or fostering, and who are usually resident in the same household.

A household can contain one or more families. Thus the number of families living in occupied private dwellings may be more than the number of family households.

Lone-person bousebold: a person who makes provision for his/her own food and other essentials in living, without combining with any other person to form part of a multi-person household. He/she may live in a dwelling on his/her own or share a dwelling with another individual or family.

Group household: a household consisting of two or more unrelated people where all persons are aged 15 years or over. There are no reported couple relationships, parent-child relationships or other blood relationships in these households.

# Household income

Household income is the sum of the personal incomes of each resident aged 15 years or more present in the household. Persons who were temporarily absent on census night, or had nil or negative income, or did not state their income, do not contribute to household income. Although visitors' incomes are excluded in the calculation of household income, household income is still calculated for households that comprise only visitors, in order to collect data on household incomes in holiday resorts.

#### Improvised dwellings

Includes shelter, sheds, tents occupied on a permanent or semi-permanent basis and not located in caravan parks.

#### Income

People aged 15 years or more were asked to state their usual gross weekly income, which is the income before tax, superannuation, health insurance, or other deductions are made. Gross income includes family allowance, family allowance supplement, pensions, unemployment benefits, student allowances, maintenance (child support), superannuation, wages, overtime, dividends, rents received, interest received, business or farm income (less operation expenses) and worker's compensation received.

#### Indigenous family

An Indigenous family is one where either the reference person or spouse is of Aboriginal and/or Torres Strait Islander origin.

Indigenous household

An Indigenous household is a family household where any family in the household is defined as an Indigenous family or a lone-person household where the lone person is of Aboriginal and/or Torres Strait Islander origin.

**Industry (of employment)** 

This variable describes the industries in which employed people (aged 15 years and over) work, and is coded to the Australian and New Zealand Standard Industrial Classification (ANZSIC), 1993 (Cat. no. 1292.0).

Labour force

The labour force is made up of employed and unemployed people aged 15 years and over.

Labour force status

Labour force status identifies whether a person aged 15 years or over is employed, unemployed or not in the labour force.

Employed: includes those people who, during the week prior to census night, worked for payment or profit; who had a job from which they were on leave or otherwise temporarily absent; were on strike or stood down temporarily; or worked as unpaid helpers in a family business.

Unemployed: includes people who, during the week prior to census night, did not have a job but were actively looking for work (either full-time or part-time) and were available to start work.

Not in the labour force: includes people aged 15 years or more who were not employed or unemployed as defined above. This category includes people who were retired, pensioners and people engaged in home duties.

**Major Urban** 

See definition under Section of State.

**Migratory** 

See definition under Section of State.

**Occupation** 

This variable describes the main job held by employed people (aged 15 years and over) during the week prior to census night, and is coded using the ASCO—Australian Standard Classification of Occupations, Second Edition, 1997 (Cat. no. 1220.0).

**One-parent family** 

A one-parent family consists of a lone parent with at least one child (regardless of age) who is usually resident in the household. The family may also include any number of other related individuals.

Other Urban

See definition under Section of State.

**Participation rate** 

Number of persons in the labour force expressed as a percentage of the population aged 15 years and over. The participation rate is calculated excluding persons who did not state their labour force status.

**Post-school qualifications** 

In all censuses since 1966, people aged 15 years and over have been asked to describe their post-school qualifications. In 1996, these responses were coded according to the ABS Classification of Qualifications (ABSCQ), 1993 (Cat. no. 1262.0).

#### Reference person The reference person is the person who is used as the basis for

determining the familial and non-familial relationships within a household. It is usually the person who has identified himself/herself as

person one on the Household Form.

**Rural Balance** See definition under Section of State.

**Section of State** The Section of State classification uses population counts from the

> Census to define Collection Districts as either urban or rural. Within States and Territories, each Section of State represents an aggregation of non-contiguous geographical areas of a particular urban/rural type. The

five categories are:

Major Urban: urban areas with population of 100,000 or more;

Other Urban: urban areas with populations of 1,000 to 99,999;

Bounded Locality: rural areas with population of 200 to 999;

Rural Balance: the remainder of the State or Territory; and

Migratory: areas composed of off-shore, shipping and migratory

Collection Districts.

Student A student is an individual who attends a secondary or tertiary

educational institution on a full/part-time basis.

**Unemployment rate** The unemployment rate is the number of unemployed people expressed

as a percentage of the labour force.

# LIST OF REFERENCES

- Australian Bureau of Statistics 1993a, ABS Classification of Qualifications (ABSCQ), 1993 (Cat. no. 1262.0), ABS, Canberra.
- Australian Bureau of Statistics 1993b, *Australian and New Zealand Standard Industrial Classification (ANZSIC)*, 1993 (Cat. no. 1292.0), ABS, Canberra.
- Australian Bureau of Statistics 1996, *Census Dictionary*, 1996, (Cat. no. 2901.0), ABS, Canberra.
- Australian Bureau of Statistics 1997a, ASCO—Australian Standard Classification of Occupations, Second Edition (Cat. no. 1220.0), ABS, Canberra.
- Australian Bureau of Statistics 1997b, *Population Distribution*, *Indigenous Australians*, (Cat. no. 4705.0) ABS, Canberra.
- Australian Bureau of Statistics 1998a, *Australian Demographic Statistics*, *September Quarter 1997* (Cat. no. 3101.0), ABS, Canberra.
- Australian Bureau of Statistics 1998b, Experimental Estimates of the Aboriginal and Torres Strait Islander Population, 30 June 1991 to 30 June 1996 (Cat. no. 3230.0), ABS, Canberra.
- Australian Bureau of Statistics (forthcoming), *Occasional Paper: Population Issues, Indigenous Australians, 1996* (Cat. no. 4708.0), ABS, Canberra.
- Department of Aboriginal Affairs 1981, Report on a review of the administration of the working definition of Aboriginal and Torres Strait Islander, Constitutional Section, Department of Aboriginal Affairs, Canberra.
- House of Representatives Standing Committee on Aboriginal and Torres Strait Islander Affairs June 1992, Language and Culture—A Matter of Survival, Report of the Inquiry into Aboriginal and Torres Strait Islander Language Maintenance, AGPS, Canberra.
- Jones, Roger 1994, The Housing Need of Indigenous Australians, 1991, Centre for Aboriginal Economic Policy Research, Research Monograph No. 8, Australian National University, Canberra, pp. 4–8.



ISBN 0 642 25699 3

RRP \$25.00